This document is a translation of the Japanese language original prepared solely for convenience of reference (certain portions of the Japanese language original applicable to voting procedures in Japan that are not applicable to shareholders outside Japan have been omitted). In the event of any discrepancy between this translated document and the Japanese language original, the Japanese language original shall prevail. Please note that certain portions of this document may not be applicable to shareholders outside Japan.

NOMURA

Notice of Convocation of the 121st Annual General Meeting of Shareholders

Nomura Holdings, Inc.

To Our Shareholders

I would like to express my sincerest gratitude for your continued support.

Over the past fiscal year, we witnessed a significant change in the world order prompted by geopolitical risks and the US presidential election. Amid this ongoing transition, market performance remained robust throughout 2024, driven by expectations towards the new US administration and a shift in monetary policy.

Since the start of 2025, particularly following the inauguration of the Trump administration, concerns over tariffs and US-China friction have intensified. This has made it more difficult for governments to implement policies and for companies to formulate management strategies, leading to an environment of persistent uncertainty.

In Japan, we are seeing positive changes marked by structural shifts in the economy such as rising prices and wages, monetary policy normalization and interest rate hikes by the Bank of Japan, and structural reforms to enhance the profitability of Japanese companies. In particular, the introduction of the new NISA scheme has led to significant progress in the shift from savings to asset building. While the impact of global political and economic changes on domestic markets is unavoidable, we believe that Japan's fundamentals are generally strong.

Against this backdrop, we continued to focus on expanding into private markets to complement our public businesses, providing customized services and solutions to individual clients. In May 2024, we set out our 2030 management vision of "Reaching for Sustainable Growth." We have made steady progress towards our specific targets of consistently achieving ROE of 8 to 10 percent or more and generating pretax income of over 500 billion yen.

For the full year, we reported Group net revenue of 1,892.5 billion yen, income before income taxes of 472 billion yen and net income of 340.7 billion yen, reflecting our ongoing efforts to grow stable revenues and diversify our Wholesale revenue streams, while controlling costs. Full-year ROE was in line with our target at 10 percent and net income reached a record high due to the successful implementation of our strategy.

Based on our dividend policy, we declared a year-end dividend of 34 yen per share, including a commemorative dividend of 10 yen per share, for shareholders of record as of March 31, 2025. Combined with the interim dividend, this translates to an annual dividend of 57 yen per share.

December 2025 will mark our 100th anniversary. Nomura started with just 84 employees and today we have grown into a global platform with over 27,000 people representing 90 nationalities and working in approximately 30 countries and regions around the world.

With the support of our shareholders and all stakeholders, Nomura has earned society's trust and has continued to grow while demonstrating our presence. Thank you all very much.

Our Purpose is "We aspire to create a better world by harnessing the power of financial markets". We will work together as a Group to increase our corporate value and put our Purpose into action to ensure that we continue to respond to the expectations and trust our stakeholders place in us.

We look forward to your continued support.

May 2025 **Kentaro Okuda**Director, Representative Executive Officer, President and Group CEO
Nomura Holdings, Inc.

(Start Date of Electronic Provision Measures May 23, 2025)

To: Shareholders of Nomura Holdings, Inc.

Kentaro Okuda Director, Representative Executive Officer, President and Group CEO Nomura Holdings, Inc. 1-13-1 Nihonbashi, Chuo-ku, Tokyo, JAPAN

Notice of Convocation of the Annual General Meeting of Shareholders

Dear Shareholder,

I would like to take this opportunity to thank you, our shareholder, for your support of Nomura Holdings, Inc. (the "Company"). The 121st Annual General Meeting of Shareholders will be held as described below.

On the occasion of the convocation of this Annual General Meeting of Shareholders, measures for electronic provision have been taken regarding the information that is the content of the shareholders meeting reference documents (Electronic Provision Measures Matters), and as they have been posted on the Company's website as the "Notice of Convocation of the Annual General Meeting of Shareholders" and "Out of the Documents Describing the Electronic Provision Measures Matters, Matters not Described in the Documents for Delivery in Accordance With Document Delivery Requests Pursuant to Laws/Regulations and the Articles of Incorporation (Matters Omitted from Documents for Delivery)," please kindly confirm these by accessing the Company's website below.

The Company's website	https://www.nomuraholdings.com/investor/shm/
-----------------------	--

As the Electronic Provision Measures Matters, other than on the website above, are also posted on the website of the Tokyo Stock Exchange, Inc. (TSE), please kindly confirm these by accessing the TSE's website below (Listed Company Search) and entering/searching "Nomura Holdings" for the Issue name (company name) or "8604" for the code, and by thereafter selecting "Basic information," "Documents for public inspection/PR information."

The TSE's website	https://www2.jpx.co.jp/tseHpFront/JJK020010Action.do?Show=Show	
-------------------	--	--

Details

1. Date and Time: 10:00 a.m. on Tuesday, June 24, 2025 (JST)

2. Place: Grand Nikko Tokyo Daiba, "Palais Royal" (first basement)

2-6-1, Daiba, Minato-ku, Tokyo, JAPAN

3. Agenda for the Meeting:

Matters to be Reported:

- 1. Report on the content of the business report and the consolidated financial statements and report on the results of the audits of the consolidated financial statements performed by the Accounting Auditor and the Audit Committee for the 121st fiscal year (covering the period from April 1, 2024 to March 31, 2025).
- 2. Report on the financial statements for the 121st fiscal year (covering the period from April 1, 2024 to March 31, 2025).

Matter to be Resolved:

<Company Proposal> Proposal 1: Appointment of Twelve Directors

<Shareholder Proposal> Proposal 2: Partial Amendment to the Articles of Incorporation

4. Matters Regarding the Exercise of Voting Rights:

- 1) If there is a repeated exercise of voting rights via electronic or magnetic means (Internet, etc.) and in writing, the exercise of voting rights via electronic or magnetic means (Internet, etc.) will be considered valid.
- 2) If voting rights are exercised more than once via electronic or magnetic means (Internet, etc.), the last exercise will be considered valid.
- 3) In the returned voting form, if there is no indication of being for/against a proposal, this will be treated as there having been a manifestation of an intent to vote in favor of company proposal and against shareholder proposal.
- 4) If voting rights are exercised through a proxy, only one proxy per shareholder will be permitted and such proxy must be a shareholder who holds voting rights at this General Meeting of Shareholders. Please also submit documentation evidencing the necessary power of attorney along with the proxy card.

End.

Out of the Electronic Provision Measures Matters, with regard to the following matters, pursuant to laws/regulations and the provisions of Article 25 of the Company's Articles of Incorporation, they are not stated in the document that will be delivered to shareholders from whom a request for document delivery has been received. Therefore, the document that will be delivered to shareholders from whom a request for document delivery has been received, on the occasion of the preparation of the Audit Report, were a part of the objects that the Audit Committee and Accounting Auditor audited.

- "Stocks Acquisition Rights" and "The Content of the Resolution Adopted Regarding the Maintenance
 of Structures such as the Structure for Ensuring Appropriate Business Activities and the Summary of
 the Status of the Implementation of the Structure" in the Business Report; and
- 2. "The notes" to the consolidated financial statements
- 3. "The notes" to the financial statements.

In the event of any subsequent revisions to the reference materials for the general meeting of shareholders, the business report, the consolidated financial statements, or the financial statements, there will be a posting on the Company's and the TSE's website indicated above.

Reference Materials for the General Meeting of Shareholders

Proposal and Reference Matters

Company Proposal

Proposal 1: Appointment of Twelve Directors

As of the conclusion of this General Meeting, the term of office of all twelve directors will expire. Therefore, based on the decision of the Nomination Committee, the Company requests the appointment of twelve directors, including one new director nominee. Of the twelve nominees (three are female nominees), eight are outside director nominees, and the two director nominees who will concurrently serve as executive officers are Kentaro Okuda and Yutaka Nakajima.

The nominees are as follows:

No.	Name	Positions in the Company	Attendance Record at Board of Directors (Year ended March 2025)
1	Koji Nagai Non-Executive Director Reappointment	Chairman of the Board of Directors Member of the Nomination Committee (*) Member of the Compensation Committee (*)	100% (11/11 meetings)
2	Kentaro Okuda Executive Officer Reappointment	Representative Executive Officer and President Group CEO	100% (11/11 meetings)
3	Yutaka Nakajima Executive Officer Reappointment	Representative Executive Officer and Deputy President	100% (11/11 meetings)
4	Shoji Ogawa Non-Executive Director Reappointment	Member of the Audit Committee (Full-Time) Member of the Board Risk Committee	100% (11/11 meetings)
5	Victor Chu Outside Director, Independent Director Reappointment	Member of the Audit Committee	100% (11/11 meetings)
6	J. Christopher Giancarlo Outside Director, Independent Director Reappointment	Member of the Board Risk Committee	100% (11/11 meetings)
7	Patricia Mosser Outside Director, Independent Director Reappointment	Member of the Board Risk Committee (slated to be Chairperson)	100% (11/11 meetings)
8	Takahisa Takahara Outside Director, Independent Director Reappointment	Member of the Nomination Committee Member of the Compensation Committee	100% (11/11 meetings)
9	Miyuki Ishiguro Outside Director, Independent Director Reappointment	Member of the Nomination Committee (to be appointed) Member of the Compensation Committee (to be appointed) Member of the Board Risk Committee	100% (11/11 meetings)
10	Masahiro Ishizuka Outside Director, Independent Director Reappointment	Chairman of the Audit Committee	100% (11/11 meetings)
11	Taku Oshima Outside Director, Independent Director Reappointment	Chairman of the Nomination Committee Chairman of the Compensation Committee	100% (9/9 meetings) *attended all meetings of the Board of Directors that were held after his assumption of the office of director.
12	Nellie Liang Outside Director, Independent Director New Appointment	Member of the Board Risk Committee (to be appointed)	(New Appointment)

^(*) Mr. Nagai will retire from a member of the Nomination Committee and a member of the Compensation Committee as of the conclusion of this General Meeting.

Nomination Committee

Audit Committee



Compensation Committee



Board Risk Committee





*(Number and composition in the above figure is as of the end of March 2025)

				Sl	kill			
Name	Management	Global	Financial Industry	Accounting/ Financial	Legal Systems/ Regulations	Internal Control (including Risk Management)	Digital/IT/ DX	Sustainability
Koji Nagai	1	1	1					1
Kentaro Okuda	✓	1	1					1
Yutaka Nakajima	1	1	1			1		
Shoji Ogawa		1	1			1		
Victor Chu	1	1	1		1	1		1
J. Christopher Giancarlo	1	1	1		1	1	✓	
Patricia Mosser		1	1		1	1	1	
Takahisa Takahara	1	1						1
Miyuki Ishiguro					1	1		
Masahiro Ishizuka				1		1		
Taku Oshima	1	1						/
Nellie Liang		1	1		1	1		1



Chairman of the Board of Directors

Member of the Nomination Committee (*)

Member of the Compensation Committee (*)

Non-Executive Director
Reappointment

Attendance at Meetings of the Board of Directors: 11/11

Attendance at Meetings of the Nomination Committee: 6/6

Attendance at Meetings of the Compensation
Committee:
6/6

Number of shares held: 512,942 shares of common stock

Apr. 1981	Joined the Company
Apr. 2003	Director of Nomura Securities Co., Ltd.
Jun. 2003	Senior Managing Director of Nomura Securities Co., Ltd.
Apr. 2007	Executive Managing Director of Nomura Securities Co., Ltd.
Oct. 2008	Senior Corporate Managing Director of Nomura Securities Co., Ltd.
Apr. 2009	Executive Managing Director and Executive Vice President of Nomura Securities Co., Ltd.
Apr. 2011	Co-COO and Deputy President of Nomura Securities Co., Ltd.
Apr. 2012	Senior Managing Director of the Company (concurrently Director and
	President of Nomura Securities Co., Ltd.)
Aug. 2012	Representative Executive Officer & Group CEO of the Company
	(concurrently Director and President of Nomura Securities Co., Ltd.)
Jun. 2013	Director, Representative Executive Officer & Group CEO of the
	Company (concurrently Director and President of Nomura Securities
	Co., Ltd.)
Apr. 2017	Director, Representative Executive Officer, President & Group CEO of
	the Company (concurrently Director and Chairman of Nomura Securities
	Co., Ltd.)
Apr. 2020	Chairman of the Board of Directors of the Company (concurrently
	Director and Chairman of Nomura Securities Co., Ltd.) (Current)
(Significant co	oncurrent positions)

Dinastan and Chairman of Namana Casariti

Director and Chairman of Nomura Securities Co., Ltd.

(Reasons for designation as a director nominee and expected role)

Mr. Nagai has held positions including Director, Representative Executive Officer & Group CEO of the Company and Director and President of Nomura Securities Co., Ltd., and has served as Director and Chairman of the Company since April 2020.

The Company has designated Mr. Nagai as a director nominee with the expectation that, by having Mr. Nagai, who is well-versed in the business of the Nomura Group, serve as the chair of meetings of the Board of Directors as Chairman of the Board of Directors, the quality of discussions at meetings of the Board of Directors will be enhanced, and meetings of the Board of Directors will be operated effectively and efficiently.

Mr. Nagai does not concurrently serve as an executive officer and is a non-executive director.

(*) Mr. Nagai will retire from a member of the Nomination Committee and a member of the Compensation Committee as of the conclusion of this Annual General Meeting of Shareholders.



Representative Executive Officer and President

Group CEO

Executive Officer Reappointment

Attendance at Meetings of the Board of Directors: 11/11

Number of shares held: 439,490 shares of common stock

Apr. 1987	Joined the Company
Apr. 2010	Senior Managing Director of Nomura Securities Co., Ltd.
Apr. 2012	Senior Corporate Managing Director of Nomura Securities Co., Ltd.
Aug. 2012	Senior Corporate Managing Director of the Company (concurrently Senior Corporate Managing Director of Nomura Securities Co., Ltd.)
Apr. 2013	Senior Managing Director of the Company (concurrently Senior Corporate Managing Director of Nomura Securities Co., Ltd.)
Apr. 2015	Senior Managing Director of the Company (concurrently Executive Vice President of Nomura Securities Co., Ltd.)
Apr. 2016	Senior Managing Director of the Company (concurrently Executive Managing Director and Executive Vice President of Nomura Securities Co., Ltd.)
Apr. 2017	Senior Managing Director of the Company (concurrently Executive Vice President of Nomura Securities Co., Ltd.)
Apr. 2018	Executive Managing Director and Group Co-COO of the Company (concurrently Director, Executive Managing Director and Deputy President of Nomura Securities Co., Ltd.)
Apr. 2019	Executive Managing Director and Deputy President, Group Co-COO of the Company
Apr. 2020	Representative Executive Officer and President, Group CEO of the Company (concurrently Representative Director of Nomura Securities Co., Ltd.)
Jun. 2020	Director, Representative Executive Officer, President & Group CEO of the Company (concurrently Representative Director of Nomura Securities Co., Ltd.)
Jun. 2021	Director, Representative Executive Officer, President & Group CEO of

(Significant concurrent positions)

Representative Director and President of Nomura Securities Co., Ltd.

Nomura Securities Co., Ltd.) (Current)

(Reasons for designation as a director nominee and expected role)

Mr. Okuda has held positions including Executive Managing Director and Deputy President, Group Co-COO of the Company and Director, Executive Managing Director and Deputy President of Nomura Securities Co., Ltd., and currently serves as Director, Representative Executive Officer, President & Group CEO of the Company and Representative Director and President of Nomura Securities Co., Ltd.

the Company (concurrently Representative Director and President of

The majority of the Board of Directors of the Company, including Outside Directors, is made up of non-executive directors. The Company has designated him as a director nominee with the expectation that, by having a top executive concurrently serve as a director, understanding the business execution status and the status of the Company will become straightforward for the Board of Directors, and its management oversight function can be exercised more effectively.



Representative Executive Officer and Deputy President

Executive Officer Reappointment

Attendance at Meetings of the Board of Directors: 11/11

Number of shares held: 672,392 shares of common stock

Apr. 1988	Joined the Company
Apr. 2011	Senior Managing Director of Nomura Securities Co., Ltd.
May 2015	Senior Managing Director of the Company
Apr. 2016	Senior Managing Director of the Company (concurrently Senior
	Corporate Managing Director of Nomura Securities Co., Ltd.)
Apr. 2017	Senior Managing Director of the Company (concurrently Executive
	Managing Director and Senior Corporate Managing Director of Nomura
	Securities Co., Ltd.)
Apr. 2018	Senior Managing Director of the Company (concurrently Executive
	Managing Director and Executive Vice President of Nomura Securities
	Co., Ltd.)
Apr. 2019	Senior Managing Director of the Company (concurrently Director and
	Executive Vice President of Nomura Securities Co., Ltd.)
Apr. 2021	Senior Managing Director of the Company (concurrently Representative
	Director and Deputy President of Nomura Securities Co., Ltd.)
Apr. 2023	Representative Executive Officer and Deputy President of the Company
	(concurrently Representative Director and Deputy President of Nomura
	Securities Co., Ltd.)
Jun. 2023	Director, Representative Executive Officer and Deputy President of the

(Significant concurrent positions)

Representative Director and Deputy President of Nomura Securities Co., Ltd.

(Reasons for designation as a director nominee and expected role)

Nomura Securities Co., Ltd.) (Current)

Mr. Nakajima has held positions including Head of Global Markets, Senior Managing Director of the Company and Representative Director and Deputy President of Nomura Securities Co., Ltd., and currently serves as Director, Representative Executive Officer and Deputy President of the Company.

Company (concurrently Representative Director and Deputy President of

The majority of the Board of Directors of the Company, including Outside Directors, is made up of non-executive directors. The Company has designated him as a director nominee with the expectation that, by having a top executive concurrently serve as a director, understanding the business execution status and the status of the Company will become straightforward for the Board of Directors, and its management oversight function can be exercised more effectively.



Member of the Audit Committee (Full-Time)

Member of the Board Risk Committee

Non-Executive Director Reappointment

Attendance at Meetings of the Board of Directors: 11/11

Attendance at Meetings of the Audit Committee: 14/14

Attendance at Meetings of the Board Risk Committee: 5/5

Number of shares held: 54,740 shares of common stock

Apr. 1987	Joined the Company
Apr. 2007	Head of Investment Banking Strategic Planning Dept. of Nomura
	Securities Co., Ltd.
Oct. 2008	Head of Capital Markets Dept. and Capital Solutions Dept. of Nomura
	Securities Co., Ltd.
Jul. 2009	Head of Capital Markets Dept. of Nomura Securities Co., Ltd.
Apr. 2012	Head of Investment Banking Strategic Planning Dept. of Nomura
	Securities Co., Ltd.
Jul. 2013	Head of Office of Audit Committee of the Company (concurrently Head
	of Office of Audit Committee of Nomura Securities Co., Ltd.)
Aug. 2016	Head of Office of Non-Executive Directors and Audit Committee of the
	Company (concurrently Head of Office of Non-Executive Directors and
	Audit Committee of Nomura Securities Co., Ltd.)
Apr. 2017	Senior Managing Director and Group Internal Audit of the Company
	(concurrently Senior Managing Director and Internal Audit of Nomura
	Securities Co., Ltd.)
Apr. 2021	Advisor of the Company
Jun. 2021	Director of the Company (Current)

(Significant concurrent positions)

Non-Executive Director of Nomura Holding America Inc.

Non-Executive Director of Instinet Incorporated

(Reasons for designation as a director nominee and expected role)

Mr. Ogawa has held positions including Head of Office of Audit Committee, Head of Office of Non-Executive Directors and Audit Committee and Senior Managing Director and Group Internal Audit of the Company, and he has extensive experience and knowledge in the governance, internal control and internal audit field of the Nomura Group.

If his reappointment is approved, he is slated to continue serving as a full-time member of the Audit Committee and a member of the Board Risk Committee after this Annual General Meeting of Shareholders. The Company has designated Mr. Ogawa as a director nominee with the expectation that, by adding Mr. Ogawa, who is well-versed in the business of the Nomura Group, to the Audit Committee, the effectiveness of audits by the Audit Committee will be enhanced.

Mr. Ogawa does not concurrently serve as an executive officer and is a non-executive director.

Outside Director Nominees (Nominee Numbers 5 to 12)

All eight Outside Director nominees satisfy the Independence Criteria established by the Company. Further, the Company has designated all Outside Director nominees as Independent Directors (an outside director who does not have any risk of having conflicts of interest with general shareholders in accordance with the rules of the Tokyo Stock Exchange, Inc.).

(Reference) "Independence Criteria" for Outside Directors of Nomura Holdings, Inc.

Outside Directors of Nomura Holdings, Inc. (the "Company") shall satisfy the requirements set forth below to maintain their independence from the Nomura Group (*1).

- 1. The person, currently, or within the last three years, in principle, shall not correspond to a person listed below.
- (1) Person Related to the Company
 - A person satisfying any of the following requirements shall be considered a Person Related to the Company:
 - A) Executive (*2) of another company where any Executive of the Company serves as a director or officer of that company;
 - B) Major shareholder of the Company (directly or indirectly holding more than 10% of the voting rights) or Executive of such major shareholder; or
 - C) Partner of the Company's Accounting Auditor or employee of such firm who works on the Company's audit.
- (2) A person who is a Major Lender (*3) of the Nomura Group or an executive of a Major Lender of the Nomura Group, or a person who is a person for whom the Nomura Group is a Major Lender or an executive of an organization for whom the Nomura Group is a Major Lender.
- (3) A person who is a Major Business Partner (*4) of the Nomura Group or an executive (including a partner of a professional services firm, etc.) of a Major Business Partner of the Nomura Group, or a person who is a person for whom the Nomura Group is a Major Business Partner or an executive (including a partner of a professional services firm, etc.) of an organization for whom the Nomura Group is a Major Business Partner.
- (4) A person receiving compensation from the Nomura Group of more than 10 million yen (an amount equivalent to US \$120,000 in the case of foreign currency) per year, excluding director/officer compensation.
- (5) An executive of an institution receiving more than a Certain Amount of Donation (*5) from the Company.
- 2. The person's spouse, relatives within the second degree of kinship or anyone who lives with the person shall not correspond to a person listed below (excluding persons in unimportant positions):
- (1) Executive of the Nomura Group; or
- (2) A person identified in any of subsections (1) \sim (5) in Section 1 above. (*6)

(Notes)

- *1: Nomura Group shall mean the Company and the Company's subsidiaries listed as significant subsidiaries in the Business Report of the Company.
- *2: Executive shall mean Executive Directors (*gyoumu shikkou torishimariyaku*), Executive Officers (*shikkouyaku*) and important employees (*jyuuyou na shiyounin*), including Senior Managing Directors (*shikkouyakuin*), etc.
- *3: Major Lender shall mean a lender from which the borrower has borrowed an amount equal to or greater than 2% (excluding borrowings that are not material in terms of fungibility, repayment potential, etc.) of the consolidated total assets of the borrower.
- *4: Major Business Partner shall mean a business partner whose transactions with the other party exceed 2% (excluding transactions that are not material, such as those conducted under general conditions) of such business partner's consolidated gross revenues in the last completed fiscal year.
- *5: Certain Amount of Donation shall mean a donation that exceeds 10 million yen (an amount equivalent to US \$120,000 in the case of foreign currency) per year or 2% of the donee institution's gross revenues or ordinary income, whichever is larger.
- *6: The matters listed in 1. (1) C) shall not apply if the person is not a member of the Audit Committee, and the Company's accounting auditor has determined that such relationship does not affect their independence as the Company's accounting auditor.

End.



Member of the Audit Committee

Outside Director, Independent Director Reappointment

Number of years in office: 4 years

Attendance at Meetings of the Board of Directors: 11/11

Attendance at Meetings of the Audit Committee: 12/14

Number of shares held: 0 shares of common stock

Dec. 1982	Solicitor of the Supreme Court, Hong Kong
Jan. 1988	Chairman and Chief Executive Officer of First Eastern Investment Group
	(Current)
Oct. 1988	Director and Council Member of the Hong Kong Stock Exchange
Jun. 1992	Advisory Committee Member of the Securities and Futures Commission,
	Hong Kong
Aug. 2003	Foundation Board Member of the World Economic Forum
Apr. 2018	Independent Director of Airbus SE (Current)
Jun. 2021	Outside Director of the Company (Current)

(Significant concurrent positions)

Chairman and Chief Executive Officer of First Eastern Investment Group Chair of Council, University College London Co-Chair, International Business Council of the World Economic Forum Independent Director of Airbus SE

(Reasons for designation as an outside director nominee and expected role)

Mr. Chu established First Eastern Investment Group, an international investment company, and apart from serving as its Chairman and CEO for many years, has held key positions in Hong Kong financial circles, such as key positions at the Hong Kong Stock Exchange and the Securities and Futures Commission, Hong Kong. He has extensive experience with respect to corporate management and the finance industry, and also has a high degree of expertise with regard to law, regulation, and corporate governance, and such achievements and related insights have been evaluated highly both within and outside of the Company.

The Company has designated him as an outside director nominee with the expectation that he will continue to apply such extensive experience and high degree of expertise and independence to perform a full role as an outside director in determining important managerial matters and overseeing the business execution of the Company.

If his reappointment is approved, he is slated to continue serving as a member of the Audit Committee after this Annual General Meeting of Shareholders.

J. Christopher Giancarlo



Member of the Board Risk Committee

Outside Director, Independent Director Reappointment

Number of years in office: 4 years

Attendance at Meetings of the Board of Directors: 11/11

Attendance at the Board Risk Committee: 5/5

Number of shares held: 0 shares of common stock

Sep. 1984	Associate Attorney of Mudge Rose Guthrie Alexander & Ferdon
Oct. 1985	Associate Attorney of Curtis, Mallet-Prevost, Colt & Mosle
Jan. 1992	Attorney, Founding Partner of Giancarlo & Gleiberman
Sep. 1997	Attorney, (Equity) Partner of Thelen Reid Brown Raysman & Steiner
Apr. 2000	Vice President and Legal Counsel of Fenics Software
Apr. 2001	Executive Vice President of GFI Group Inc.
Jun. 2014	Commissioner of the U.S. Commodity Futures Trading Commission
Jan. 2017	Chairman of the U.S. Commodity Futures Trading Commission
Oct. 2019	Independent Director of the American Financial Exchange
Jan. 2020	Senior Counsel of Willkie Farr & Gallagher LLP (Current)
Jun. 2021	Outside Director of the Company (Current)
	I /

(Significant concurrent positions)

Senior Counsel of Willkie Farr & Gallagher LLP

Chair of the Board of Directors of Digital Dollar Project

Independent Director of Digital Asset Holdings, LLC

Independent Director of Paxos Trust Company LLC

Independent Director of Nomura Securities International, Inc.

Independent Director of Nomura Global Financial Products Inc.

(Reasons for designation as an outside director nominee and expected role)

Mr. Giancarlo, including the holding in the past of positions such as Executive Vice President of GFI Group Inc., a U.S. securities brokerage company, and Chairman of the U.S. Commodity Futures Trading Commission, is well-versed in finance-related legal systems/regulations and advanced technologies such as blockchain, and such achievements and related insights have been evaluated highly both within and outside of the Company.

The Company has designated him as an outside director nominee with the expectation that he will continue to apply such extensive experience and high degree of expertise and independence to perform a full role as an outside director in determining important managerial matters and overseeing the business execution of the Company.

If his reappointment is approved, he is slated to continue serving as a member of the Board Risk Committee after this Annual General Meeting of Shareholders.

Patricia Mosser



Member of the Board Risk Committee (slated to be Chairperson)

Outside Director, Independent Director Reappointment

Number of years in office: 4 years

Attendance at Meetings of the Board of Directors: 11/11

Attendance at the Board Risk Committee: 5/5

Number of shares held: (100 ADRs (*))

341. 1700	rissistant Professor, Decinomes Department, Columbia Chryerstry
Jan. 1991	Economist and Vice President of the Federal Reserve Bank of New York
	(FRBNY)
Nov. 2006	Senior Vice President, FRBNY, Member of the FX Forum, Executive
	Meeting of East Asia and Pacific (EMEAP) Central Banks, Bank for
	International Settlements
Jan. 2007	Board Member of the American Economic Association's Committee on
	the Status of Women in the Economics Profession
Jun. 2007	Member of the Markets Committee, Bank for International Settlements
Jan. 2009	Acting Systemic Open Market Account Manager for the Federal Open
	Market Committee (FOMC)
Oct. 2013	Deputy Director of the Office of Financial Research (OFR), U.S.
	Department of the Treasury
Oct. 2013	Member of the Deputies Committee of the Financial Stability Oversight
	Council (FSOC)
Jun. 2015	Senior Research Scholar and Director of Central Banking and Financial
	Policy at Columbia University's School of International and Public
	Affairs (Current)

Assistant Professor, Economics Department, Columbia University

(Significant concurrent positions)

Senior Research Scholar

Jun. 2021

Jul. 1986

Director of Central Banking and Financial Policy

*All positions at Columbia University, School of International and Public Affairs Independent Director of Nomura Holding America Inc.

(Reasons for designation as an outside director nominee and expected role)

Outside Director of the Company (Current)

Ms. Mosser, apart from her current holding of positions such Senior Research Scholar and Director of Central Banking at Columbia's School of International and Public Affairs, including the holding in the past of positions such as Deputy Director of the Office of Financial Research at the U.S. Department of the Treasury and Senior Vice President of the FRBNY, has many years of experience as an economist and central banker, and such achievements and related insights have been evaluated highly both within and outside of the Company.

The Company has designated her as an outside director nominee with the expectation that she will continue to apply such extensive experience and high degree of expertise and independence to perform a full role as an outside director in determining important managerial matters and overseeing the business execution of the Company.

If her reappointment is approved, she is slated to continue serving as a member of the Board Risk Committee after this Annual General Meeting of Shareholders, and is also slated to assume the office of Chairperson of the Board Risk Committee from this year.

(*) American Depositary Receipts



Member of the Nomination Committee

Member of the Compensation Committee

Outside Director, Independent Director Reappointment

Number of years in office: 4 years

Attendance at Meetings of the Board of Directors: 11/11

Attendance at Meetings of the Nomination Committee: 6/6

Attendance at Meetings of the Compensation
Committee:
6/6

Number of shares held: 881 shares of common stock

Apr. 1986	Joined The Sanwa Bank, Ltd. (currently MUFG Bank, Ltd.)
Apr. 1991	Joined Unicharm Corporation
Jun. 1995	Director of Unicharm Corporation
Apr. 1996	Director, General Manager of Procurement Division and Deputy General
	Manager of International Division of Unicharm Corporation
Jun. 1997	Senior Director of Unicharm Corporation
Apr. 1998	Senior Director, General Manager of Feminine Hygiene Business
	Division of Unicharm Corporation
Oct. 2000	Senior Director, Responsible for Management Strategy of Unicharm
	Corporation
Jun. 2001	Representative Director, President of Unicharm Corporation
Jun. 2004	Representative Director, President & CEO of Unicharm Corporation
	(Current)
Jun. 2021	Outside Director of the Company (Current)

(Significant concurrent positions)

Representative Director, President & CEO of Unicharm Corporation Outside Director of Sumitomo Corporation

(Reasons for designation as an outside director nominee and expected role)

Mr. Takahara, including his current holding of the position of Representative Director, President & CEO of Unicharm Corporation, has extensive experience with respect to corporate management, and such achievements and related insights have been evaluated highly both within and outside of the Company.

The Company has designated him as an outside director nominee with the expectation that he will continue to apply such extensive experience and high level of independence to perform a full role as an outside director in determining important managerial matters and overseeing the business execution of the Company.

If his reappointment is approved, he is slated to continue serving as a member of the Nomination Committee and a member of the Compensation Committee after this Annual General Meeting of Shareholders.



Member of the Nomination Committee (to be appointed)

Member of the Compensation Committee (to be appointed)

Member of the Board Risk Committee

Outside Director, Independent Director Reappointment

Number of years in office: 2 years

Attendance at Meetings of the Board of Directors:

Attendance at Meetings of the Board Risk Committee: 5/5

Number of shares held: 0 shares of common stock

Apr. 1991	Registered as an Attorney-at-Law and Joined Tsunematsu Yanase &
	Sekine (currently Nagashima Ohno & Tsunematsu)
Jan. 1999	Partner of Tsunematsu Yanase & Sekine
Jan. 2000	Partner of Nagashima Ohno & Tsunematsu (Current)
Oct. 2004	Visiting Professor, Columbia Law School
May 2015	Secretary General of the Inter-Pacific Bar Association (IPBA)
Feb. 2016	Council Member of the Radio Regulatory Council (Ministry of Internal
	Affairs and Communications)
Apr. 2016	Council Member of the Management Council of Hitotsubashi University
Apr. 2018	Vice President of the Tokyo Bar Association
Jun. 2023	Outside Director of the Company (Current)
Apr. 2024	President of the Inter-Pacific Bar Association (IPBA)

(Significant concurrent positions)

Partner of Nagashima Ohno & Tsunematsu Outside Director of Lasertec Corporation

(Reasons for designation as an outside director nominee and expected role)

Ms. Ishiguro, including her current holding of positions such as Partner of Nagashima Ohno & Tsunematsu and the holding in the past of positions such as President of the Inter-Pacific Bar Association (IPBA), which is an international association of business and commercial lawyers, etc., and from her many years of experience as an attorney, she is well-versed in legal systems/regulations in areas such as finance and capital markets, and such achievements and related insights have been evaluated highly both within and outside of the Company.

The Company has designated her as an outside director nominee with the expectation that she will continue to apply such extensive experience and high degree of expertise and independence to perform a full role as an outside director in determining important managerial matters and overseeing the business execution of the Company.

If her reappointment is approved, she is slated to continue serving as a member of the Board Risk Committee after this Annual General Meeting of Shareholders, and is slated to serve as a member of the Nomination Committee and a member of the Compensation Committee from this year.

(Supplementary note regarding independence)

Although she serves as a partner of Nagashima Ohno & Tsunematsu, the amount of transactions between Nagashima Ohno & Tsunematsu and the Company in fiscal 2024 was less than 1% of Nagashima Ohno & Tsunematsu 's sales. Also, there are no general retainer agreements between Ms. Ishiguro and Nagashima Ohno & Tsunematsu and the Company.



Chairman of the Audit Committee

Outside Director, **Independent Director** Reappointment

Number of years in office: 2 years

Attendance at Meetings of the Board of Directors: 11/11

Attendance at Meetings of the Audit Committee: 14/14

Number of shares held: 6,600 shares of common stock

Oct. 1984	Joined Deloitte Haskins and Sells International (*1)
Apr. 1988	Registered as a Certified Public Accountant
Jun. 1997	Partner of Tohmatsu & Co. (*1)
Jan. 1998	Deloitte & Touche LLP based in New York
Oct. 2004	Head of Audit and Technology Dept. of Business Administrative
	Division, of Tohmatsu & Co. (*1)
Aug. 2010	Vice Chairman of the Audit Standards Committee of the Japanese
	Institute of Certified Public Accountants
Oct. 2010	Head of Office of Manual, of Quality Administrative Division, of
	Deloitte Touche Tohmatsu LLC
Nov. 2015	The Board Member of Deloitte Tohmatsu LLC
Jun. 2017	Executive Officer, General Manager of the Reputation Quality Risk
	Management Division of Deloitte Tohmatsu LLC and Deloitte Touche
	Tohmatsu LLC
Jun. 2022	Ethics Officer of Deloitte Tohmatsu Group
Jun. 2023	Outside Director of the Company (Current)

(Significant concurrent positions)

Director of Nomura Securities Co., Ltd. (*2)

(Reasons for designation as an outside director nominee and expected role)

Mr. Ishizuka has held positions such as Vice Chairman of the Audit Standards Committee of the Japanese Institute of Certified Public Accountants and Executive Officer, General Manager of the Reputation Quality Risk Management Headquarters of Deloitte Tohmatsu LLC and Deloitte Touche Tohmatsu LLC. In addition, he is wellversed in international accounting systems from his many years of experience as a Certified Public Accountant, and has a high degree of expertise with regard to international accounting systems corresponding to a Sarbanes-Oxley Act of 2002 financial expert, and such achievements and related insights have been evaluated highly both within and outside of the Company.

The Company has designated him as an outside director nominee with the expectation that he will continue to apply such extensive experience and high degree of expertise and independence to perform a full role as an outside director in determining important managerial matters and overseeing the business execution of the Company.

If his reappointment is approved, he is slated to continue serving as a member of the Audit Committee (Chairman) after this Annual General Meeting of Shareholders.

(Supplementary note regarding independence)

He served as a partner of Deloitte Touche Tohmatsu LLC until the end of May 2023. The amount of transactions between Deloitte Tohmatsu Group including Deloitte Touche Tohmatsu LLC and the Company in fiscal 2024 was less than 1% of the group's sales.

- (*1) Each of the corporations is currently Deloitte Touche Tohmatsu LLC
- (*2) Mr. Ishizuka, at Nomura Securities Co., Ltd., is a non-executive director and serves as a member of the Audit and Supervisory Committee (Chairman). Since he is an outside director of the Company, in accordance with Article 2, Item 15 (c) of the Companies Act, he is not an outside director of Nomura Securities Co., Ltd. and is instead a director.



Chairman of the Nomination Committee

Chairman of the Compensation Committee

Outside Director, Independent Director Reappointment

Number of years in office:
1 year

Attendance at Meetings of the Board of Directors: 9/9

(Number of meetings held after assumption of office.)

Attendance at Meetings of the Nomination Committee:

5/5 (Number of meetings held after assumption of office.)

Attendance at Meetings of the Compensation Committee:

5/5

(Number of meetings held after assumption of office.)

Number of shares held: 0 shares of common stock

Mar. 1980	Joined NGK INSULATORS, LTD.
Jun. 2007	Corporate Officer of NGK INSULATORS, LTD.
Jun. 2011	Corporate Executive Officer of NGK INSULATORS, LTD.
Jun. 2014	President and Representative Director of NGK INSULATORS, LTD.
Apr. 2021	Chairman and Representative Director of NGK INSULATORS, LTD.
	(Current)

(Significant concurrent positions)

Jun. 2024

Chairman and Representative Director of NGK INSULATORS, LTD. (*) Outside Director of Central Japan Railway Company Outside Director of Toho Gas Co., Ltd.

Outside Director of the Company (Current)

(Reasons for designation as an outside director nominee and expected role)

Mr. Oshima has held positions including President and Representative Director of NGK INSULATORS, LTD., and has extensive experience with respect to corporate management, and such achievements and related insights have been evaluated highly both within and outside of the Company.

The Company has designated him as an outside director nominee with the expectation that he will continue to apply such extensive experience and high degree of expertise and independence to perform a full role as an outside director in determining important managerial matters and overseeing the business execution of the Company.

If his reappointment is approved, he is slated to continue serving as a member of the Nomination Committee (Chairman) and a member of the Compensation Committee (Chairman) after this Annual General Meeting of Shareholders.

(*) Mr. Oshima holds the authority to execute business operations under the Companies Act as Chairman and Representative Director of NGK INSULATORS, LTD. However, according to the company's website (About NGK > Corporate Governance > State of Each Organization), it states that "The chair of the Board of Directors is a non-executive director." Additionally, he is not a member of the company's Executive Committee (the body that deliberates necessary matters to assist the president in making decisions.).



Member of the Board Risk Committee (to be appointed)

Outside Director, Independent Director New Appointment

Number of shares held: 0 shares of common stock

Jan. 2006	Associate Director, Division of Research and Statistics, U.S. Federal				
	Reserve Board (FRB)				
Nov. 2010	Director, Division of Financial Stability, FRB				
May 2016	Member, Panel of Economic Advisors, U.S. Congressional Budget				
	Office				
Mar. 2017	Senior Fellow, Economic Studies, Brookings Institution				
Apr. 2017	Visiting Scholar, Monetary and Capital Markets Department,				
	International Monetary Fund (IMF)				
Aug. 2018	Lecturer, Yale University School of Management				
Jul. 2021	Under Secretary for Domestic Finance, U.S. Department of the Treasury				
Mar. 2023	Chair, Standing Committee on Assessment of Vulnerabilities (SCAV),				
	Financial Stability Board (FSB)				
Mar. 2025	Senior Fellow, Economic Studies, Brookings Institution (Current)				

(Significant concurrent positions)

Senior Fellow, Economic Studies, Brookings Institution

(Reasons for designation as an outside director nominee and expected role)

Ms. Liang, including the holding in the past of positions such as Under Secretary for Domestic Finance at the U.S. Department of the Treasury, Director of Division of Financial Stability of U.S. Federal Reserve Board (FRB), and Visiting Scholar of Monetary and Capital Markets at the International Monetary Fund (IMF), and has knowledge regarding finance-related regulations and many years of experience as an economist, and such achievements and related insights have been evaluated highly both within and outside of the Company.

The Company has designated her as an outside director nominee with the expectation that she will apply such extensive experience and high degree of expertise and independence to perform a full role as an outside director in determining important managerial matters and overseeing the business execution of the Company.

If her appointment is approved, she is slated to serve as a member of the Board Risk Committee after this Annual General Meeting of Shareholders.

(Notes)

- 1. The Company has put in place three committees (the nomination, audit, and compensation committees) and adopted a corporate governance structure that separates management's oversight functions from business execution functions (Company with Three Board Committees). As the execution of the business of the Company, which is a Company with Three Board Committees, is performed by executive officers, directors who do not concurrently serve as executive officers (non-executive directors) do not perform such a function and perform mainly an oversight function.
- 2. There are no special interests between the Company and each of the twelve nominees.
- 3. The Company has entered into agreements to limit liability for damages set forth in Paragraph 1, Article 423 of the Companies Act (limitation of liability agreements) with each of the following director nominees: Mr. Shoji Ogawa, Mr. Victor Chu, Mr. J. Christopher Giancarlo, Ms. Patricia Mosser, Mr. Takahisa Takahara, Ms. Miyuki Ishiguro, Mr. Masahiro Ishizuka and Mr. Taku Oshima. Liability under each such agreement is limited to either 20 million yen or the amount prescribed by laws and regulations, whichever is greater. If each nominee is reappointed at this Annual General Meeting of Shareholders, the Company is planning to maintain the limitation of liability agreements stated above with each of them. Further, if the director nominee Ms. Nellie Liang is appointed as a director, the Company is planning to enter into the limitation of liability agreement stated above with her.
- 4. The Company has entered into directors and officers liability insurance contracts set forth in Paragraph 1, Article 430-3 of the Companies Act with insurance companies, which include the eleven director nominees for reappointment as insured persons. Under such insurance contracts, there will be an indemnification of losses, such as compensation for damages and litigation costs, incurred by an insured person due to a claim for loss or damage caused by an act (including an omission) carried out on the basis of the position, such as director or officer, held by the insured person at the Company, and all insurance premiums of insured persons have been entirely borne by the Company. However, there are certain exclusions applicable to such insurance contracts such as losses caused by a deliberately fraudulent or dishonest act of individuals such as directors/officers. In addition, if the one director nominee for new appointment is approved, this nominee will be included as insured persons under such insurance contract.
 - At the time of contract renewal during the term of office, such insurance contracts are scheduled to be renewed.
- 5. The Financial Services Agency issued an administrative monetary penalty order in October 2024 against Nomura Securities Co., Ltd., a subsidiary of the Company, for unlawful trading of Japanese government bond futures in March 2021 (the "Incident 1"). In October 2024, a former employee of Nomura Securities Co., Ltd., was arrested by Hiroshima Prefecture police and charged by the Hiroshima District Public Prosecutors Office in November 2024 (the "Incident 2"). In response to these incidents, each of the director nominees has taken the following actions.
 - Mr. Koji Nagai fully leverages his years of experience in the business of the Nomura Group and, as the chairman of meetings of the Board of Directors (non-executive director), is leading the effective and efficient supervision of these incidents.
 - Mr. Kentaro Okuda and Mr. Yutaka Nakajima, as Directors concurrently serving as executive officers, are taking the lead in formulating and implementing the measures to prevent a recurrence of the Incident 1 to further enhance our compliance framework and internal control system. In the Incident 2, they are taking the lead in formulating and implementing more rigorous and effective response measures to ensure that clients feel at ease when using Nomura Securities Co., Ltd.'s services, including the establishment of the Operational Reform Promotion Committee.
 - Mr. Masahiro Ishizuka (outside director), Mr. Victor Chu (outside director), and Mr. Shoji Ogawa, as members of the Audit Committee, received reports on these incidents at the Audit Committee, and confirmed the progress of the measures to prevent a recurrence and the response measures through holding hearings with internal stakeholders and corporating with the Audit and Supervisory Committee of Nomura Securities Co., Ltd. The Audit Committee also recommended that the Board of Directors strengthen initiatives to prevent a recurrence, including sophisticating the internal control system.
 - Mr. J. Christopher Giancarlo, Ms. Patricia Mosser, Mr. Takahisa Takahara, Ms. Miyuki Ishiguro, and Mr. Taku Oshima, as outside directors, have been fully fulfilling their duties by taking advantage of their diverse experience, knowledge and independence, and at meetings of the Board of Directors and other meetings, pointing out the necessity of analyzing the true cause, the importance of self-discipline and the strengthening of the monitoring system in the Incident 1, and the importance of continuous commitment by top management to prevent a recurrence, reviewing internal rules in light of social norms, etc. and thoroughly reimplementing fiduciary duties in the Incident 2.

Shareholder Proposal

Proposal 2 is due to a suggestion from a shareholder.

Proposal 2: Partial Amendment to the Articles of Incorporation

Content of the Shareholder Proposal

Matter of the Partial Amendment of the Articles of Incorporation (Trade Name)

Article 1.

The name of the Company shall be Nomura Horudingusu Kabushiki Kaisha and shall be expressed in English as Nomura Holdings, Inc.

(After Amendment)

Article 1.

The name of the Company shall be Kabushiki Kaisha Nomura Shoken Grupu Honsha and shall be expressed in English as Nomura Securities Group Inc.

Reasons for the Shareholder Proposal

In light of the frequent occurrences of recent repeated social scandals, by returning once more to the founder Tokushichi Nomura's founding spirit of "enriching the nation through the securities business," and by contributing to the development of society and the economy through the securities/financial markets and to the recovery of social trust, and for the purpose of aiming to improve Nomura's brand, the corporate philosophy will be clarified by including the term "shoken" (in English, securities) in the company name.

Due to the proposal this time, upon the milestone of the 100th anniversary since establishment, this proposal will further clarify the direction of the company's management, and as a group company that has a comprehensive securities business at its core, all group directors, officers, and employees as a whole should take responsibility for the growth/development of the capital markets, and by being more aware of social responsibility, it is thought that it will therefore be possible to aim for the enhancement of corporate governance.

Opinion of the Board of Directors: The Board of Directors is opposed to the shareholder proposal.

The Company's trade name, "Nomura Horudingusu Kabushiki Kaisha" (English expression: "Nomura Holdings, Inc.") was established in 2001 when the Nomura Group transitioned to a holding company structure. Currently, the Nomura Group has four business divisions — Wealth Management, Investment Management, Wholesale, and Banking — and has developed a global financial business that is not limited to the securities business. Further, the Company is widely recognized under the trade name "Nomura Horudingusu Kabushiki Kaisha" (English expression: "Nomura Holdings, Inc.") as a holding company of a financial services group with an integrated global network.

Regarding corporate governance, the Company recognizes that enhancement of corporate governance is one of the top priorities for the Company to achieve its management visions "to enhance corporate value by deepening society's trust in the firm and increasing the satisfaction of stakeholders, including that of shareholders and clients." On this basis, the Company is continuously committed to strengthening and to improving its governance framework which ensures effectiveness of management oversight and transparency in the Company's management, and at the same time pursues sustainable growth and expedited decision-making process within the Nomura Group. Additionally, as the Nomura Group reach the milestone of its 100th anniversary since its founding, based on the Founder's Philosophy and history of the Nomura Group, and in anticipation of the next 100 years, in 2024 established the following as the Nomura Group's Purpose: "We aspire to create a better world by harnessing the power of financial markets."

The Company will be committed to further improving employee engagement, set forth its management's direction in line with the Group Purpose, and by building a framework to achieve the direction, and by also being aware of the Nomura Group's social raison d'être, the Company aims to further enhance corporate governance.

On the other hand, as for the realization of this aim, how the change of the Company's trade name will contribute to achieving this aim is not necessarily clear, and it is thought that continuing to use the Company's widely-recognized current trade name, together with the Group Purpose and initiatives mentioned above, will lead to further enhancement of the brand value of the Company and the Nomura Group, and ultimately to the improvement of shareholder value.

Therefore, the shareholder proposal is opposed.

End.

Report for the 121st Fiscal Year

From April 1, 2024 to March 31, 2025

I. Current State of Nomura Group

1. Fundamental Management Policy and Structure of Business Operations

- (1) Fundamental Management Policy
 - ① Fundamental Management Policy

In Fundamental Management Policy formulated by the Board of Directors, Nomura Holdings, Inc. (the "Company" or "NHI") has set the following Management Vision and Basic Vision of Group Management.

Fundamental Management Policy of Nomura Holdings, Inc.

(Management Vision)

Nomura Group's management vision is to enhance its corporate value by deepening society's trust in the firm and increasing satisfaction of stakeholders, including that of shareholders and clients.

As a global investment bank, the Company will provide high value-added solutions to clients globally, and recognizing its wider social responsibility, the Company will continue to contribute to the economic growth and development of society.

To enhance its corporate value, the Company utilizes return on equity ("ROE") as a management indicator and will strive for sustainable business transformation.

(Basic Vision of Group Management)

- (1) Nomura Group will establish its modernized growth model by itself through realizing expansion of its business in new domains. Nomura Group will also establish earning structure not subject to market condition with proper cost control and risk management.
- (2) Nomura Group will aim to serve its customers at the highest level in every investment, by paying thorough attention to the needs of its customers and the market and by providing its customers with highly value-added solutions in financial and capital markets.
- (3) Nomura Group will emphasize compliance with applicable laws and regulations and proper corporate behavior to carry out compliance and conduct risk management in daily business operations. Each company of Nomura Group shall respect customers' interests and comply with applicable laws and regulations relating to the business.
- (4) Nomura Group seeks to ensure effective management oversight and increase management transparency.
- (5) Nomura Group will contribute to expanding securities markets through daily business and continuously engage in educational activities regarding investment in order to broaden participation in the securities market.

2 Purpose

NHI will celebrate its 100th anniversary in December 2025. As we look to the next one hundred years, Nomura Group established its Group Purpose that will underpin group management in April 2024. Nomura Group is dedicated to the tenets embodied in its Founder's Principles and the unwavering values ingrained in its Corporate Philosophy.:

Purpose

We aspire to create a better world by harnessing the power of financial markets

Since its founding, Nomura Group has strived to contribute to the development of financial markets. Amid a complex and rapidly changing environment, Nomura Group will continue to leverage its knowledge and expertise to deliver added value and create a better world through the financial markets. The Group Purpose articulates Nomura Group's strong resolve to work together with various stakeholders to build a better future, and its determination to continue taking on new challenges to become the best company for its clients and other stakeholders.

3 Management Vision

In May 2024, we formulated a new Management Vision for fiscal 2030, "Reaching for Sustainable Growth", with the aim of promoting management strategies in line with our Purpose. Nomura Group continues to engage in the development of the financial and capital markets and the provision of optimal solutions to our clients by facilitating the circulation of risk capital through the provision of a wide range of financial services.

(2) Structure of Business Operations

Nomura Group has three divisions: Wealth Management Division, Investment Management Division and Wholesale Division.* All divisions work together to manage business operations across the Group. Nomura Group shall delegate its powers to each of these business divisions to an appropriate extent and establish its business execution structure by enhancing professional skills, while strengthening global linkages among these business divisions, and fully demonstrating Nomura Group's comprehensive capabilities.

*We have newly established the Banking Division, resulting in a structure consisting of four divisions as of April 1, 2025.

2. Progress and Results of the Nomura Group's Business Activities

(1) Summary

During the year ended March 31, 2025, while global inflation continued to subside, economic sentiment varied across regions, becoming a factor in market fluctuations. In the United States, temporary concerns about an economic slowdown triggered a sharp decline in global stock markets during the summer. In the November 2024 U.S. presidential election, Republican candidate Donald Trump secured victory. Initially, expectations for future tax cuts and deregulation were viewed as positive factors boosting stock prices. However, following his inauguration in January 2025, his statements regarding tariff hikes and the actual implementation of these measures occasionally triggered downward pressure on stock prices. In China, despite the continued stagnation in the real estate market, stock prices remained resilient starting in autumn, supported by expectations of economic stimulus measures driven by fiscal spending. In Europe, stock prices remained relatively weak, but since the beginning of the year, growing hopes for an end to the Russia-Ukraine war have driven notable stock price increases.

Meanwhile, in terms of monetary policy, the U.S. Federal Reserve Board (FRB) began its rate-cutting cycle in September 2024. However, with the strong U.S. economy, expectations for additional rate cuts were limited, and long-term interest rates rose from autumn into the new year. The European Central Bank (ECB) began its rate-cutting cycle in June 2024.

In Japan, the inflation rate declined toward the summer but became more persistent thereafter. The 2024 Shunto spring wage negotiations resulted in a 5.3% increase, and a strong trend of above 5% is expected to continue for 2025. Recognizing a strengthening virtuous cycle between wages and prices, the Bank of Japan raised its policy interest rate to 0.25% in July 2024 and further to 0.50% in January 2025. The USD/JPY exchange rate fluctuated, primarily reflecting the interest rate differential between Japan and U.S., but overall remained within a narrow range. Stock prices maintained a long-term upward trend throughout FY2024, supported by improved corporate profit margins.

Under these circumstances, we posted net revenue of \(\frac{\pmathbf{\frac{4}}}{1,892.5}\) billion for the year ended March 31, 2025, an increase of 21.2% from the previous year. Non-interest expenses increased by 10.3% to \(\frac{\pmathbf{\frac{4}}}{1,420.5}\) billion, income before income taxes was \(\frac{\pmathbf{\frac{4}}}{472.0}\) billion, and net income attributable to the shareholders of Nomura Holdings, Inc. was \(\frac{\pmathbf{3}}{340.7}\) billion. ROE was 10.0%. EPS⁽¹⁾ for the year ended March 31, 2025 was \(\frac{\pmathbf{1}}{11.03}\), an increase from \(\frac{\pmathbf{5}}{52.69}\) for the year ended March 31, 2024. We have decided to pay a dividend of \(\frac{\pmathbf{2}}{24}\) per share to shareholders of record as of March 31, 2025. Additionally, in commemoration of our 100th anniversary on December 25, 2025, we have decided to pay a commemorative dividend of \(\frac{\pmathbf{1}}{10}\) per share to shareholders of record as of March 31, 2025. As a result, the total annual dividend will be \(\frac{\pmathbf{5}}{57}\) per share.

(Note)

1. Diluted net income attributable to Nomura Holdings, Inc. shareholders per share.

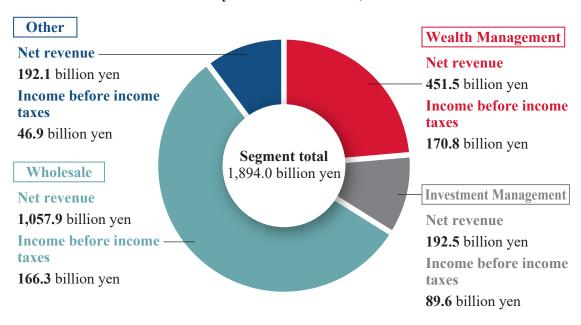
Consolidated Financial Results

		% Change		
		(D. A.)/(A.)		
	March 31, 2023	March 31, 2024 (A)	March 31, 2025 (B)	(B-A)/(A)
Net revenue	1,335.6	1,562.0	1,892.5	21.2
Non-interest expenses	1,186.1	1,288.2	1,420.5	10.3
Income before income taxes	149.5	273.9	472.0	72.3
Income tax expense	57.8	96.6	124.7	29.1
Net income	91.7	177.2	347.3	95.9
Less: Net income (loss) attributable to noncontrolling interests	(1.1)	11.4	6.5	(42.6)
Net income attributable to NHI shareholders	92.8	165.9	340.7	105.4
Return on shareholders' equity	3.1%	5.1%	10.0%	

(Note)

NHI prepares its consolidated financial statements in accordance with accounting principles generally accepted in the U.S. pursuant to Article 120-3, Paragraph 1 of the Company Accounting Regulations, and has presented the financial data for NHI and its consolidated subsidiaries in accordance with those accounting principles.

Revenue distribution For the year ended March 31, 2025



(2) Segment Information

We report our operations and business results by reporting segments correspond to the following three divisions (*) and Other: Wealth Management, Investment Management and Wholesale.

* We have newly established the Banking Division, resulting in a structure consisting of four divisions as of April 1, 2025.

В

Business Segment Results				
		% Change		
	For the year ended			(D. A.)/(A.)
	March 31, 2023	March 31, 2024 (A)	March 31, 2025 (B)	(B-A)/(A)
Net revenue	1,365.8	1,572.3	1,894.0	20.5
Non-interest expenses	1,186.1	1,288.2	1,420.5	10.3
Income before income taxes	179.7	284.2	473.5	66.6
	Net revenue (Billions of yen)	1,572	1,894.	0
	March 31.2	2023 March 31.	2024 March 31.	.2025

In business segment totals, which exclude a part of unrealized gain (loss) on investments in equity securities held for operating purposes, net revenue for the year ended March 31, 2025 was \\$1,894.0 billion, an increase of 20.5% from the previous year. Non-interest expenses for the year ended March 31, 2025 increased by 10.3% from the previous year to \(\xi\)1,420.5 billion. Income before income taxes was \(\xi\)473.5 billion for the year ended March 31, 2025, an increase of 66.6% from previous year.

Operating Results of Wealth Management

		% Change			
		For the year ended			
	March 31, 2023	March 31, 2023 March 31, 2024 (A) March 31, 2025 (B)			
Net revenue	300.2	402.4	451.5	12.2	
Non-interest expenses	266.7	279.7	280.7	0.4	
Income before income taxes	33.5	122.7	170.8	39.2	
	Net revenue (Billions of yen)		451.5		
		402.4			
	300.2				

In our Wealth Management Division, net revenue for the year ended March 31, 2025 increased by 12.2% from the previous year to \(\frac{\cupacture{4}}{451.5}\) billion. Non-interest expenses increased by 0.4% to \(\frac{\cupacture{2}}{280.7}\) billion. As a result, income before income taxes increased by 39.2% to \(\frac{\cupacture{1}}{170.8}\) billion.

March 31,2023

March 31,2024

March 31,2025

In the Wealth Management Division, we have worked to strengthen our wealth management services by enhancing comprehensive wealth management services in line with client needs to help our clients achieve the future they envision. Despite an uncertain market environment, there was an increase in flow revenue, mainly due to an increase in the sales of investment trusts, particularly through face-to-face channels. Additionally, there was also a significant increase in recurring revenue due to the expansion of retail client assets through our consulting services on the entire asset bases of our clients, which we have been working on continuously.

In addition, we aim to build a sustainable client base and expand our business over the medium to long term by achieving contact points through workplace financial services, and we have been able to successfully increase the number of clients we provide services to, including the working generation. Going forward, we will provide a wide range of wealth management services, including face-to-face consulting, non-face-to-face services using digital tools, and workplace services that address asset building needs.

Operating Results of Investment Management

Operating Results of Investment Management				
		Billions of yen		% Change
	For the year ended			(D. A.)/(A.)
	March 31, 2023	March 31, 2024 (A)	March 31, 2025 (B)	(B-A)/(A)
Net revenue	128.6	154.1	192.5	24.9
Non-interest expenses	85.1	93.9	102.9	9.5
Income before income taxes	43.5	60.2	89.6	48.8
	(Billions of yen)	154.1	192.5	
	March 31,2	2023 March 31,	2024 March 31 ,	2025

In our Investment Management Division, net revenue for the year ended March 31, 2025 increased by 24.9% from the previous year to \\$192.5 billion. Non-interest expenses increased by 9.5% to \\$102.9 billion. As a result, income before income taxes increased by 48.8% to ¥89.6 billion. The Investment Management Division recorded the highest business revenue, which is a stable source of revenue, and the highest income before income taxes since the division was established in April 2021.

The Investment Management Division has aimed for business revenue growth from increase in assets under management and providing higher value-added asset management. Net inflows for the year ended March 31, 2025 were \(\frac{\pmathbf{\pmathbf{\gamma}}}{2.6}\) trillion, remaining at a high level following the previous year. However, due to market factors, such as the decline in the Japanese stock market, assets under management as of March 31, 2025 only slightly increased to ¥89.3 trillion from March 31, 2024.

On the other hand, the average of assets under management during the year ended March 31, 2025 significantly increased from the previous year, contributing to the expansion of business revenue. Higher value-added services, such as in-house active investments and private asset management business for wealth management, also contributed to the business revenue growth. In particular, alternative assets under management as of March 31, 2025 increased by 40.2% to \(\frac{\text{\frac{4}}}{2}\),608.2 billion from March 31, 2024. The balance of "Nomu Wrap Fund," designed to provide investors with a balanced investment approach suitable for various investment styles, reached ¥1.0 trillion.

Operating Results of Wholesale				
		% Change		
	For the year ended			(D. A)/(A)
	March 31, 2023	March 31, 2024 (A)	March 31, 2025 (B)	(B-A)/(A)
Net revenue	772.4	866.1	1,057.9	22.1
Non-interest expenses	743.0	812.2	891.7	9.8
Income before income taxes	29.4	53.9	166.3	208.4
	Net revenue (Billions of yen) 772.4	866.1	1,057.	9
	March 31,2	2023 March 31,	2024 March 31	,2025

The Wholesale Division consists of two businesses, Global Markets which is mainly engaged in the trading, sales and structuring of financial products, and Investment Banking which is engaged in financing and advisory businesses.

In our Wholesale Division, net revenue for the year ended March 31, 2025 increased by 22.1% from the previous year to ¥1,057.9 billion. Non-interest expenses increased by 9.8% to ¥891.7 billion. As a result, income before income taxes increased by 208.4% to \\$166.3 billion.

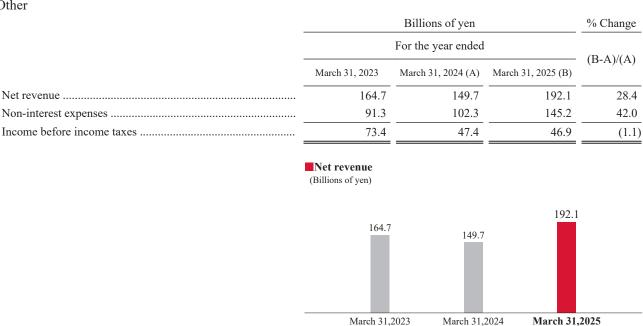
Global Markets

We continued to focus on providing uninterrupted service and liquidity to our clients under tight risk control, as they rebalanced and hedged their portfolio in uncertain markets driven by macro-economic environment, central banks' policy actions and the U.S. election. We delivered steady performance monetizing client flows and market opportunities led by Securitized Products, Equities and International Wealth Management.

Investment Banking

Though there were difference among regions, client activity was at a high level and we strived to meet our client's diversified needs through our services and solutions which led to an increase in the number of deals. Contributions from Advisory, Equity Finance and Equity Solutions in Japan, along with Advisory and Solutions including Private Credit in international regions resulted an increase in revenue.

Other



Net revenue was ¥192.1 billion. Income before income taxes was ¥46.9 billion.

3. Financing Situation

(1) Funding situation

In terms of funding, the Company, Nomura Securities Co., Ltd., Nomura Europe Finance N.V., Nomura Bank International plc, Nomura International Funding Pte. Ltd., and Nomura Global Finance Co., Ltd. are the main group entities that borrow externally, issue debt instruments and engage in other funding activities. By raising funds to match the currencies and liquidities of our assets or by using foreign exchange swaps as necessary, we pursue optimization of our funding structures.

(2) Capital Expenditures

Capital expenditures focus primarily on system investments to accelerate digitalization with the objective of encouraging business activities further in Japan and Overseas. In Wealth Management Division, we have improved online-based services in order to provide more convenient services for our clients. In Wholesale Division, we have been continuously enhancing the trading systems as well as strengthening the infrastructure system in order to navigate through the global markets and achieve best execution more stably and efficiently.

4. Results of Operations and Assets

	(billions of yen except per share data in yen)					
	118th Fiscal Year (April 1, 2021 to March 31, 2022)	119th Fiscal Year (April 1, 2022 to March 31, 2023)	120th Fiscal Year (April 1, 2023 to March 31, 2024)	121st Fiscal Year (April 1, 2024 to March 31, 2025)		
Total Revenue	1,594.0	2,486.7	4,157.3	4,736.7		
Net revenue	1,363.9	1,335.6	1,562.0	1,892.5		
Income before income taxes	226.6	149.5	273.9	472.0		
Net income attributable to NHI shareholders	143.0	92.8	165.9	340.7		
Basic-Net income attributable to NHI shareholders per share	46.68	30.86	54.97	115.30		
Diluted-Net income attributable to NHI shareholders per share	45.23	29.74	52.69	111.03		
Total assets	43,412.2	47,771.8	55,147.2	56,802.2		
Total NHI shareholders' equity	2,914.6	3,148.6	3,350.2	3,470.9		

5. Management Challenges and Strategies

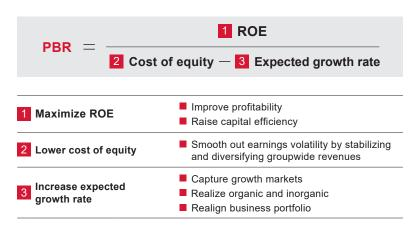
The Nomura Group's business environment is undergoing significant changes. We will continue to respond to it flexibly while maintaining an appropriate financial standing and effectively utilizing management resources through improved capital efficiency. In addition, we will constantly implement new initiatives with the aim of expanding existing businesses and providing value-added services to clients.

(1) Medium-to Long-term Priority Issues

We are pursuing sustainable growth across the entire group and working on building a business portfolio that focuses on stable and diversified revenue and improving capital efficiency.

Our vision is to advance Nomura Group to the next stage. To realize this, we launched a strategy of expanding into private markets to complement our businesses in the public markets. Based on this strategy, we have been working on promoting asset consulting business, strengthening the Investment Management Division, and fostering growth and stability in the wholesale business. Additionally, we have been exploring and enhancing new areas such as Digital Financial Services including the digital asset business and sustainability sector including sustainable finance. We are promoting company-wide cost control through structural reforms. In addition, we are advancing the sophistication and efficiency of the corporate functions that form the basis of these businesses, strengthening the governance structure and risk management, evolving the human resource management strategies, further embedding our code of conduct and compliance, and improving operational efficiency using digital technologies and enhancing cybersecurity. For more information on the strategies in each division, please refer to the challenges and strategies in each division.

As announced in May 2024, we have set a management vision, "Reaching for Sustainable Growth," as an indication of the direction of management toward fiscal 2030, and management quantitative targets of ROE 8~10% + and achieving an income before income taxes of over ¥500 billion. We will focus on the following areas to achieve these goals: (i) deepen global strategy leveraging our Japan franchise, (ii) achieve sustainable growth of stable revenues, and (iii) further promote our strategy to provide platforms. In addition, we break down the PBR as shown in the figure below. Maximizing the absolute level of ROE is one of its key elements. Through addressing medium- to long-term priority issues, we aim to enhance our corporate value.



(2) Issues in Each Division

The challenges and strategies in each division are as follows:

· Wealth Management Division

As a result of the continuous initiatives to overhaul our business model to further help clients manage their assets, the Wealth Management Division has seen significant changes in its revenue structure, leading to certain achievements in transitioning to the recurring revenue business. To contribute to the improvement in the ratio of securities to the total financial assets among Japanese households, our challenge is to respond to diversifying wealth management needs. By providing comprehensive wealth management services through our nationwide network of branches, as well as our digital services, we aim to assist our clients in achieving their goals. We will continue working on improving the skills of our partners (sales representatives) while maximizing our comprehensive strengths to enhance our wide range of products and services in order to advance the wealth management business.

· Investment Management Division

Our Investment Management Division provides solutions that meet the diversifying investment needs of our broad clients through a wide range of assets classes and services spanning both traditional and alternative assets. We aim to realize a virtuous cycle of investment that leads to the resolution of social issues by providing high-quality investment products that meet the diverse investment needs of clients. We regard the following trends as growth opportunities: Japan's abundant individual financial assets and the tailwind of the government's plan for promoting Japan as a leading asset management center, the growth of investment in private assets, high levels of funding demand for and investor awareness of sustainability-related investments. Amid continued downward pressure on management fees, we are working to improve our investment capabilities, increase our assets under management and increase the value added by our products and services in our public markets businesses, expand our business platforms in alternative assets and other high-fee growth areas, and realize greater efficiency and cost control.

As announced in April 2025, we have reached an agreement with Macquarie Group Limited, an Australian financial services group, to acquire 100% of the stock of three companies that operate Macquarie's U.S. and European public asset management business for an all-cash purchase price of approximately US\$1.8 billion (subject to closing adjustments). The transaction is targeted to close by the end of the calendar year, subject to customary closing conditions and regulatory approvals.

· Wholesale Division

Our Wholesale Division faces challenges presented by increasingly sophisticated client needs and technological advancement, coupled with uncertainty in the market and macroeconomic environment. To ensure continuity of service as well as adding value to clients, we will continue to enhance collaboration across business lines, regions and divisions while further diversifying our business portfolio to stabilize revenues. We will continue to deploy financial resources to selective and high growth opportunities and also focus on cost optimization.

Global Markets aims to provide uninterrupted liquidity to our clients while reinforcing risk control and governance. Additionally, we aim to further diversify our business portfolio, reinforce global connectivity and cross-sell across our global client franchise leveraging our solid business foundation in Japan and competitive global products to pursue growth opportunities such as Structured Financing and Solution business, International Wealth Management business as well as Global Equities, and continue to build on the strength of our Flow Macro businesses.

Investment Banking aims to provide seamless client experiences as we target to accelerate advisory services and financing to domestic and cross-border restructurings and industry-wide consolidations, as well as interest rate and foreign exchange solutions as volatile business environments impact our clients' businesses. We have leveraged our Japanese strengths and focus on expanding our global advisory business, while also maintaining focus on sustainability in light of its importance within the industry and

to our clients. Additionally, we will accelerate group-wide collaborations as we develop tailored advice for the benefit of our clients across a range of products and services.

· Banking Division

We established a new Banking Division, effective April 1, 2025.

The decision to launch the new division was driven by the megatrends of inflation, the changing interest rate environment and the acceleration of movements toward the realization of the "Policy Plan for Promoting Japan as a Leading Asset Management Center." Nomura Group recognized the importance of enhancing its efforts to provide a diverse range of high-quality services through its Banking businesses. The Banking Division will leverage the strengths of Nomura Trust and Banking Co., Ltd. and Nomura Bank (Luxembourg) S.A. in private markets and bespoke products and meet the diverse needs of clients in areas such as asset building and estate planning.

· Risk Management and Compliance, etc.

We have defined our risk appetite in our Risk Appetite Statement which includes the types and level of risk that the Nomura Group is willing to assume in pursuit of our strategic objectives and business plans. Further, we continue to develop our risk management framework in a way that is strategically aligned to our business plans and incorporates decision-making by senior management, thereby securing capital soundness and enhancing our corporate value.

We have clearly defined in our Risk Appetite Statement that all executives and employees must actively engage in risk management through our Three Lines of Defense framework. Besides, we continuously provide trainings to all executives and employees to increase our knowledge about risks as financial professionals and develop a corporate culture of correctly recognizing, assessing and properly managing risks.

With regard to compliance, we continue to focus on improving the management structure to comply with local laws and regulations in the countries where we operate. We also continue to review our internal systems and rules so that all executive management and employees can work autonomously with high ethical standards.

So that all directors, officers and employees not only comply with laws and regulations, but also act in accordance with social norms, aiming to be a company that is truly trusted by society, with a high sense of ethics, can work with confidence and pride, we have established the "Nomura Group Code of Conduct" as guidelines for actions to be taken, and through associated trainings and other measures, we are working to promote appropriate actions ("Conduct") based on the Code of Conduct. At the "Nomura Founding Principles and Corporate Ethics Day" held every August, we reaffirm the lessons learned from past incidents and renew our determination to prevent similar incidents to maintain and gain the trust society places in us; discussions are held regarding conduct after looking back on past incidents, and a pledge is made to comply with the Code of Conduct. The Code of Conduct is reviewed periodically to better respond to changes in the social and economic conditions surrounding Nomura Group and to the expectations of stakeholders. In 2024, as part of efforts toward the 100th year anniversary, Nomura Group established the Nomura Purpose "We aspire to create a better world by harnessing the power of financial markets". The "Nomura Purpose Journey" project was launched to establish and further disseminate the Purpose. It emphasizes that each executive and employee should think about his or her Purpose and thoroughly discuss it with his or her subordinates, superiors, and peers. We believe that this project will provide an opportunity to reconsider "How each officer and employee should make decisions and act concretely" which is an important element of the Code of Conduct, and to further raise each employee's awareness of the Code of Conduct.

By addressing and resolving the above issues, we will strive for the stability and further development of financial markets as well as the sustainable growth of the Nomura Group.

(Administrative Action by The Financial Services Agency)

In September 2024, the Japanese Securities and Exchange Surveillance Commission made a recommendation that the Financial Services Agency impose an administrative monetary penalty against Nomura Securities Co., Ltd. ("NSC") for unlawful trading of Japanese government bond futures in March 2021. In October 2024, the Financial Services Agency issued an administrative monetary penalty order against NSC. In response to this, NSC has formulated and implemented measures to prevent recurrence including the Front Office prevention measures (1st Line of Defense), the Prevention measures in Compliance (2nd Line of Defense), and the Verification by Internal Audit (3rd Line of Defense) in order to further enhance our compliance framework and internal controls and to rebuild trust with our stakeholders. Also, related to this incident, in the Compensation Committee, a resolution was passed to reduce executive compensation following a request for voluntary return of compensation.

(Incident Involving Former Employee)

In October 2024, a former employee of NSC was arrested by the Hiroshima Prefecture police and indicted by the Hiroshima District Public Prosecutors Office in November 2024. In response to this, the Nomura Group takes these matters very seriously and emphasizes that incidents of this nature must never occur at a financial institution entrusted with safeguarding its clients' assets. To ensure that clients feel confident using its services, NSC has established the more rigorous and effective countermeasures that are currently being implemented in order to strengthen current measures to enable early detection of misconduct and manage employees' actions. These countermeasures consist of, among others, the establishment of the Operational Reform Promotion Committee, strengthening supervision of visits to clients' homes, heightening monitoring of employee business activities, and extending the block leave to the Wealth Management Division in order to detect wrongdoing. We have received an evaluation from external specialists regarding the adequacy of our countermeasures and confirmed that progress has been made in establishing a foundation for preventing recurrence. Also, related to this incident, at the Compensation Committee, a resolution was passed to reduce executive compensation following a request for voluntary return of compensation.

6. Major Business Activities

Nomura Group primarily operates in investment and financial services focusing on the securities business. We provide wide-ranging services to customers for both financing and investment through operations in Japan and other major financial capital markets around the world. Such services include securities trading and brokerage, underwriting and distribution, arrangement of offering and distribution, arrangement of private placement, principal finance, asset management, banking, other securities and financial business. We divide our business segments into three divisions consisting of Wealth Management, Investment Management and Wholesale.

*We have newly established the Banking Division, resulting in a structure consisting of four divisions as of April 1, 2025.

In order to respond to our clients' increasingly diversified needs, we will further increase our lineup of services available to clients by focusing efforts on private side products and services such as non-listed equities and privately placed bonds, in addition to products in public markets such as listed stocks and corporate bonds that we have been providing so far.

7. Organizational Structure

(1) Principal place of business in Japan

The Company: Head office (Tokyo)

Nomura Securities Co., Ltd. (Head office and local branches — 104 locations in total): Tokyo (Head office and local branches — 14 locations in total), Kanto area excluding Tokyo (26 branches), Hokkaido area (5 branches), Tohoku area (7 branches), Hokuriku area (4 branches), Chubu area (13 branches), Kinki area (15 branches), Chugoku area (6 branches), Shikoku area (3 branches) and Kyushu and Okinawa area (11 branches)

Nomura Asset Management Co., Ltd. (Tokyo, Osaka, Fukuoka)

The Nomura Trust & Banking Co., Ltd. (Tokyo)

Nomura Properties, Inc. (Tokyo)

Nomura Financial Products & Services, Inc. (Tokyo)

(2) Principal place of business overseas

Nomura Securities International, Inc. (New York, U.S.)

Nomura International plc (London, U.K.)

Nomura International (Hong Kong) Limited

Nomura Singapore Limited

Instinet Incorporated (New York, U.S.)

(3) Status of Employees

	Employees	Increase / Decrease
Total	27,242	392 Increase

(Notes)

- 1. Business segments of the Nomura Group consist of three divisions: Wealth Management Division, Investment Management Division, and Wholesale Division, along with Other. In Japan, we had 7,045 employees in our Wealth Management Division, 1,127 in our Investment Management Division, 1,779 in our Wholesale Division and 4,926 in Other. In overseas, we had 12,365 employees, most of which were in Wholesale Division.
- 2. Number of employees consists of the total number of employees of the Company and its consolidated subsidiaries (excluding temporary employees).
- 3. Number of employees excludes employees seconded outside the Company and its consolidated subsidiaries.

(4) Status of Significant Subsidiaries

Location	Capital (in millions)		Percentage of Voting Rights	Type of Business
Tokyo, Japan	¥	10,000	100%	Securities
Tokyo, Japan	¥	17,180	100%	Investment Management /
				Investment
				Advisory and Agent Services
Tokyo, Japan	¥	50,000	100%	Banking / Trust
Tokyo, Japan	¥	480	100%	Business Space / Facility
				Management
Tokyo, Japan	¥	176,775	100%	Financial
Tokyo, Japan	¥	10	100%	Holding Company
Tokyo, Japan	¥	1,050	100%	Financial
New York, U.S.	US\$	7,635.42	100%	Holding Company
New York, U.S.	US\$	1,300.00	100% *	Securities
New York, U.S.	US\$	1,813.49	100% *	Holding Company
New York, U.S.	US\$	914.77	100% *	Holding Company
London, U.K.	US\$	3,391.32	100%	Holding Company
London, U.K.	US\$	3,241.22	100% *	Securities
Hong Kong	¥	220,701	100% *	Securities
Singapore, Singapore	S\$	239.00	100% *	Securities / Financial
	Tokyo, Japan New York, U.S. New York, U.S. New York, U.S. London, U.K. London, U.K. Hong Kong	Tokyo, Japan ¥ New York, U.S. US\$ New York, U.S. US\$ New York, U.S. US\$ New York, U.S. US\$ London, U.K. US\$ London, U.K. US\$ Hong Kong ¥	Tokyo, Japan ¥ 10,000 Tokyo, Japan ¥ 50,000 Tokyo, Japan ¥ 50,000 Tokyo, Japan ¥ 176,775 Tokyo, Japan ¥ 10,500 New York, U.S. US\$ 7,635.42 New York, U.S. US\$ 1,300.00 New York, U.S. US\$ 1,813.49 New York, U.S. US\$ 914.77 London, U.K. US\$ 3,391.32 London, U.K. US\$ 3,241.22 Hong Kong ¥ 220,701	Location (in millions) Voting Rights Tokyo, Japan ¥ 10,000 100% Tokyo, Japan ¥ 17,180 100% Tokyo, Japan ¥ 50,000 100% Tokyo, Japan ¥ 480 100% Tokyo, Japan ¥ 176,775 100% Tokyo, Japan ¥ 1,050 100% Tokyo, Japan ¥ 1,050 100% New York, U.S. US\$ 7,635.42 100% New York, U.S. US\$ 1,300.00 100% * New York, U.S. US\$ 1,813.49 100% * New York, U.S. US\$ 914.77 100% * London, U.K. US\$ 3,391.32 100% London, U.K. US\$ 3,241.22 100% * Hong Kong ¥ 220,701 100% *

(Notes)

- 1. "Capital" is stated in the currency on which each subsidiary's books of record are maintained. "Capital" of a subsidiary, whose paid-in capital is zero or is in nominal amount (primarily subsidiaries located in the U.S.), is disclosed in amount including additional paid-in capital. Percentages with "*" in the "Percentage of Voting Rights" column include voting rights from indirect ownership of shares.
- 2. The total number of consolidated subsidiaries and consolidated variable interest entities as of March 31, 2025 was 1,537. The total number of entities accounted for under the equity method of accounting such as Nomura Research Institute, Ltd. and Nomura Real Estate Holdings, Inc. was 14 as of March 31, 2025.

8. Major Lenders

Lender	Type of Loan	Loan Amount (in millions of yen)
Sumitomo Mitsui Banking Corporation	Long-term borrowing	446,537
Mizuho Bank, Ltd.	Long-term borrowing	419,180
MUFG Bank, Ltd.	Long-term borrowing	417,638
Resona Bank, Limited.	Long-term borrowing	54,100
Sumitomo Mitsui Trust Bank, Limited	Long-term borrowing	210,484
The Chiba Bank, Ltd.	Long-term borrowing	60,393
The Bank of Yokohama, Ltd	Long-term borrowing	54,448
The Shizuoka Bank, Ltd	Long-term borrowing	39,472
The Hachijuni Bank, Ltd	Long-term borrowing	35,768
The Norinchukin Bank	Long-term borrowing	170,000
Meiji Yasuda Life Insurance Company	Long-term borrowing	34,810

9. Capital Management Policy

We seek to enhance shareholder value and to capture growing business opportunities by maintaining sufficient levels of capital. We will continue to review our levels of capital as appropriate, taking into consideration the economic risks inherent to operating our businesses, the regulatory requirements, and maintaining our ratings necessary to operate businesses globally.

We believe that raising corporate value over the long term and paying dividends is essential to rewarding shareholders. We will strive to pay dividends using a consolidated pay-out ratio of at least 40% of each semi-annual consolidated earnings as a key indicator.

Dividend payments will be determined taking into account a comprehensive range of factors such as the tightening of Basel regulations and other changes to the regulatory environment as well as the Company's consolidated financial performance.

Dividends will in principle be paid on a semi-annual basis with record dates of September 30 and March 31.

Additionally, we will aim for a total payout ratio, which includes dividends and share buybacks, of at least 50%.

With respect to the retained earnings, in order to implement measures to adapt to regulatory changes and to increase shareholder value, we seek to efficiently invest in business areas where high profitability and growth may reasonably be expected, including the development and expansion of infrastructure.

Dividends for the Fiscal Year

Based on our Capital Management Policy described above, we paid a dividend of ¥23 per share to shareholders of record as of September 30, 2024 and have decided to pay a dividend of ¥24 per share to shareholders of record as of March 31, 2025. Additionally, in commemoration of our 100th anniversary on December 25, 2025, we have decided to pay a commemorative dividend of ¥10 per share to shareholders of record as of March 31, 2025. As a result, the total annual dividend will be ¥57 per share.

The following table sets forth the details of dividends paid for the year ended March 31, 2025:

Resolution of Board of Directors	Record Date	Total Amount of Dividends (in millions of yen)	Dividend Per Share (yen)
November 1, 2024	September 30, 2024	67,974	23.00
April 25, 2025	March 31, 2025	100,524	34.00
			(Dividend 24.00)
			(Commemorative dividend 10.00)

10. Other Important Matters Related to the Current Situation of the Corporate Group

Recently, there has been a sharp increase in cases of stealing account numbers, passwords, etc., by leading customers to phishing sites using fake emails disguised as NSC, and fraudulent transactions involving the purchase and sale of securities held on customers' online services have also been confirmed. In response to this, NSC has decided to fully investigate the damage caused by a third-party using customers' assets to purchase and sell securities, etc., through unauthorized access to securities accounts due to phishing scams, etc., and to provide compensation for damage to a certain extent depending on individual circumstances.

II. Stocks

1. Total Number of Authorized Shares:

6,000,000,000 shares

The total number of classes of shares authorized to be issued in each class is as follows.

Туре	Total Number of Shares Authorized to be Issued in Each	n Class
Common Stock	6,000,0	000,000
Class 1 Preferred Stock	200,0	000,000
Class 2 Preferred Stock	200,0	000,000
Class 3 Preferred Stock	200,0	000,000
Class 4 Preferred Stock	200,0	000,000
2. Total Number of Issued Shares: Common Stock	3,163,562,601	shares
3. Number of Shareholders:	318,472 shareh	olders
4. Major Shareholders (Top 10):		
Names of Shareholders	Number of Shares Ov and Percentage of Shares O	
	(in thousand shares)	(%)
The Master Trust Bank of Japan, Ltd. (Trust Account)	515,921	17.44
Custody Bank of Japan, Ltd. (Trust Account)		5.51
State Street Bank And Trust Company 505001		2.52
The Bank of New York Mellon as Depositary Bank for DR Holders.		2.29
State Street Bank West Client-Treaty 505234		2.07
JPMorgan Securities Japan Co., Ltd.	53,220	1.80
SMBC Nikko Securities Inc.		1.54
JP Morgan Chase Bank 385781		1.42
JP Morgan Chase Bank 385771		1.13
State Street Bank And Trust Company 505103	31,184	1.05

(Notes)

^{1.} The Company has 206,974 thousand shares of treasury stock as of March 31, 2025 which is not included in the major shareholders list above.

^{2.} Figures for Number of Shares Owned are rounded down to the nearest thousand and figures for Percentage of Shares Owned are calculated excluding treasury stock.

5. Status of Treasury Stock Repurchase, Disposition and	d Number of Shares	s Held in Treasury:	
(1) Repurchased shares			
Common Stock			shares
Total Repurchase Amount (in thousands of yen)			
Stocks acquired according to resolution of the Board, in	icluded above, are a	as follows;	
Common Stock		63,503,000	shares
Total Repurchase Amount (in thousands of yen)		58,987,162	
Reason for Repurchase			
The Company plans to acquire treasury stock to raise	capital efficiency	and ensure a flexibl	e capital management
policy, and to deliver as stock-based compensation to ex	xecutives and empl	oyees.	
(2) Shares Disposed			
Common Stock		48,981,337	shares
Aggregate Amount of Disposition (in thousands of yer	1)		
(3) Number of Shares Held in Treasury as of the end of	fiscal year		
Common Stock		206,974,484	shares
6. Status of Stock delivered to the Directors and Execu	tive Officers of the	Company as consi	deration of Execution
of Duties during the fiscal year:			
Position	Type and Number	of Stock Number	er of People
Directors and Executive Officers (excluding Outside			
Directors)	Common stock	192,815	8
7. Other Significant Matters concerning Stocks			
At the meeting of the Board of Directors held on Apr	ril 25, 2025, the Co	mpany adopted a re	solution to
repurchase shares.		1 7 1	
(1) Reasons			
To raise capital efficiency and ensure a flexible capit	al management pol	icy, and to deliver s	shares on exercise of
stock-based compensation.	C I	3,	
1			
(2) Type and aggregate number of shares to be repurcha	ased		
Common Stock		100,000,000 sha	res (upper limit)
		, ,	(11 /
(3) Total Repurchase Amount		60 billion	yen (upper limit)
		•	/ (11 /
(4) Period of Repurchase	from N	May 15, 2025 to De	cember 30, 2025
()		,,	
(5) Method of Repurchase	Purchase or	n the stock exchang	e via a trust bank
1			·

III. Matters Relating to the Company's Directors and Executive Officers

1. Status of the Directors (as of March 31, 2025)

Name	Positions and Responsibilities	Significant Concurrent Positions
Koji Nagai	Chairman of the Board of Directors Member of the Nomination Committee Member of the Compensation Committee	Director and Chairman of the Board of Directors of Nomura Securities Co., Ltd. (*1)
Kentaro Okuda	Director Representative Executive Officer and President Group CEO	Representative Director and President of Nomura Securities Co., Ltd. (*1)
Yutaka Nakajima	Director Representative Executive Officer and Deputy President	Representative Director and Deputy President of Nomura Securities Co., Ltd. (*1)
Shoji Ogawa	Director Member of the Audit Committee (full-time) Member of the Board Risk Committee	Corporate Auditor of Nomura Asia Pacific Holdings Co., Ltd. (*1) (*2) Non-Executive Director of Nomura Holding America Inc. (*1) Non-Executive Director of Instinet Incorporated (*1)
Laura Simone Unger	Outside Director Chairperson of the Board Risk Committee	Independent Director of Nomura Holding America Inc. (*1) Independent Director of Nomura Securities International, Inc. (*1) Independent Director of Nomura Global Financial Products Inc. (*1) Independent Director of Instinet Holdings Incorporated (*1)
Victor Chu	Outside Director Member of the Audit Committee	Chairman and Chief Executive Officer of First Eastern Investment Group Chair of Council, University College London Co-Chair, International Business Council of the World Economic Forum Independent Director of Airbus SE
J. Christopher Giancarlo	Outside Director Member of the Board Risk Committee	Senior Counsel of Willkie Farr & Gallagher LLP Chair of the Board of Directors of Digital Dollar Project Independent Director of Digital Asset Holdings, LLC Independent Director of Paxos Trust Company LLC Independent Director of Nomura Securities International, Inc. (*1) Independent Director of Nomura Global Financial Products Inc. (*1)
Patricia Mosser	Outside Director Member of the Board Risk Committee	Senior Research Scholar* Director of the MPA Program in Economic Policy Management*(*2) Director of Central Banking and Financial Policy* *Positions at Columbia University, School of International and Public Affairs Independent Director of Nomura Holding America Inc. (*1)

Takahisa Takahara	Outside Director	Representative Director, President & CEO of Unicharm
	Member of the Nomination Committee	Corporation
	Member of the Compensation Committee	Outside Director of Sumitomo Corporation
Miyuki Ishiguro	Outside Director	Partner of Nagashima Ohno & Tsunematsu
	Member of the Board Risk Committee	President of the Inter-Pacific Bar Association (IPBA) (*2)
		Outside Director of Lasertec Corporation
Masahiro Ishizuka	Outside Director	Director of Nomura Securities Co., Ltd. (*1)
	Chairman of the Audit Committee	
Taku Oshima	Outside Director	Chairman and Representative Director of NGK
	Chairman of the Nomination Committee	INSULATORS, LTD.
	Chairman of the Compensation Committee	Outside Director of Central Japan Railway Company
		Chairman of Aichi Employers' Association (*2)
		Outside Director of Toho Gas Co., Ltd.

(Notes)

- 1. Directors Laura Simone Unger, Victor Chu, J. Christopher Giancarlo, Patricia Mosser, Takahisa Takahara, Miyuki Ishiguro, Masahiro Ishizuka and Taku Oshima are Outside Directors, as provided for in Article 2, Item 15 of the Companies Act, and are also Independent Directors, as provided for in Article 436-2 of the Tokyo Stock Exchange, Inc.'s Securities Listing Regulations.
- 2. Director Masahiro Ishizuka, Chairman of the Audit Committee and a certified public accountant, is a financial expert under the Sarbanes-Oxley Act of 2002 and has considerable finance and accounting knowledge.
- 3. The Company has selected director Shoji Ogawa, who is well-versed in the business of the Nomura Group, as a full-time member of the Audit Committee, with the expectation that audits by the Audit Committee will be performed more effectively.
- 4. Companies marked with "*1" are wholly-owned subsidiaries (including indirect ownership) of the Company.
- 5. Concurrent positions marked with "*2" are positions from which a director has resigned during the period from the fiscal year-end to the date of this Business Report, or positions from which a director is scheduled to resign as of the date of this Business Report.
- 6. There are no special relationships between the Company and companies in which Outside Directors concurrently serve (except for those companies marked with "*1").
- 7. The Company has entered into agreements to limit liability for damages set forth in Article 423, Paragraph 1 of the Companies Act with directors Shoji Ogawa, Laura Simone Unger, Victor Chu, J. Christopher Giancarlo, Patricia Mosser, Takahisa Takahara, Miyuki Ishiguro Masahiro Ishizuka and Taku Oshima. Liability under each such agreement is limited to either ¥20 million or the amount prescribed by laws and regulations, whichever is greater.

2. Status of the Main Activities of the Outside Directors

Name	Status of the Main Activities
Laura Simone Unger	Attended all 11 meetings of the Board of Directors and all 5 meetings of the Board Risk Committee held during the fiscal year, and appropriately made statements. In addition, with regard to the expected role as an outside director, utilizing her independence and extensive experience and knowledge gained from being an expert well-versed in finance-related legal systems/regulations, at meetings such as meetings of the Board of Directors, activities such as the determination of important matters and supervision of business execution have been carried out.
Victor Chu	Attended all 11 meetings of the Board of Directors and 12 out of 14 meetings of the Audit Committee held during the fiscal year, and appropriately made statements. In addition, with regard to the expected role as an outside director, utilizing his independence and extensive experience and knowledge gained from being a corporate manager for many years and an expert well-versed in law, regulations and corporate governance, at meetings such as meetings of the Board of Directors, activities such as the determination of important matters and supervision of business execution have been carried out.
J. Christopher Giancar	do Attended all 11 meetings of the Board of Directors and all 5 meetings of the Board Risk Committee held during the fiscal year, and appropriately made statements. In addition, with regard to the expected role as an outside director, utilizing his independence and extensive experience and knowledge gained from being an expert well-versed in finance-related legal systems/regulations and advanced technologies such as blockchain, at meetings such as meetings of the Board of Directors, activities such as the determination of important matters and supervision of business execution have been carried out.
Patricia Mosser	Attended all 11 meetings of the Board of Directors and all 5 meetings of the Board Risk Committee held during the fiscal year, and appropriately made statements. In addition, with regard to the expected role as an outside director, utilizing her independence and extensive experience and knowledge gained from being an economist, a central banker and a scholar for many years, at meetings such as meetings of the Board of Directors, activities such as the determination of important matters and supervision of business execution have been carried out.
Takahisa Takahara	Attended all 11 meetings of the Board of Directors, all 6 meetings of the Nomination Committee, and all 6 meetings of the Compensation Committee held during the fiscal year, and appropriately made statements. In addition, with regard to the expected role as an outside director, utilizing his independence and extensive experience and knowledge gained from being a corporate manager for many years, at meetings such as meetings of the Board of Directors, activities such as the determination of important matters and supervision of business execution have been carried out.
Miyuki Ishiguro	Attended all 11 meetings of the Board of Directors and all 5 meetings of the Board Risk Committee held during the fiscal year, and appropriately made statements. In addition, with regard to the expected role as an outside director, utilizing her independence and extensive experience and knowledge gained from being an attorney for many years, at meetings such as meetings of the Board of Directors, activities such as the determination of important matters and supervision of business execution have been carried out.
Masahiro Ishizuka	Attended all 11 meetings of the Board of Directors and all 14 meetings of the Audit Committee held during the fiscal year, and appropriately made statements. In addition, with regard to the expected role as an outside director, utilizing his independence and extensive experience and knowledge gained from being a Certified Public Accountant well-versed in international accounting systems for many years, at meetings such as meetings of the Board of Directors, activities such as the determination of important matters and supervision of business execution have been carried out.
Taku Oshima	Attended all 9 meetings of the Board of Directors, all 5 meetings of the Nomination Committee, and all 5 meetings of the Compensation Committee held after his appointment during the fiscal year, and appropriately made statements. In addition, with regard to the expected role as an outside director, utilizing his independence and extensive experience and knowledge gained from being a corporate manager for many years, at meetings such as meetings of the Board of Directors, activities such as the determination of important matters and supervision of business execution have been carried out.

⁽Note)

Other than the above, Outside Directors Meetings, consisting solely of members who are Outside Directors, have been held, and utilizing things such as each person's experience and knowledge, there have been discussions concerning matters such as the Company's business and corporate governance.

3. Status of the Executive Officers (as of March 31, 2025)

Name	Positions and Responsibilities	Significant Concurrent Positions
Kentaro Okuda	Director	See "1. Status of the Directors"
	Representative Executive Officer	
	and President	
	Group CEO	
Yutaka Nakajima	Director	See "1. Status of the Directors"
	Representative Executive Officer	
	and Deputy President	
Toshiyasu Iiyama	Executive Officer and Deputy	Representative Director and Deputy President of Nomura
	President	Securities Co., Ltd.
	Chief of Staff	
Takumi Kitamura	Executive Officer	Director, Executive Vice President of Nomura Securities
	Chief Financial Officer (CFO)	Co., Ltd.
	Chief Transformation Officer (CTO)	
Sotaro Kato	Executive Officer	Director and Senior Corporate Managing Director of
	Chief Risk Officer (CRO)	Nomura Securities Co., Ltd.
	(based in New York)	Director of Nomura Holding America Inc.
Yosuke Inaida	Executive Officer	Senior Corporate Managing Director of Nomura Securities
	Global Regulatory Affairs	Co., Ltd.
Christopher Willcox	Executive Officer	Not Applicable
	Head of Wholesale	
	(based in New York)	
	. ,	

(Note)

As of April 1, 2025 Executive Officer Takumi Kitamura assumed Representative Director and Deputy President of Nomura Securities Co., Ltd..

As of April 1, 2025 Executive Officer Sotaro Kato assumed Director, Executive Vice President of Nomura Securities Co., Ltd..

(Reference) Executive Officers as of April 1, 2025 are as follows:

Kentaro Okuda Representative Executive Officer and President, Group CEO
Yutaka Nakajima Representative Executive Officer and Deputy President
Toshiyasu Iiyama Executive Officer and Deputy President, Chief of Staff and Head of China

Committee

Takumi Kitamura Executive Officer, Chief Financial Officer (CFO) and Chief Transformation

Officer (CTO)

Sotaro Kato Executive Officer, Chief Risk Officer (CRO) (based in New York)

Yosuke Inaida Executive Officer, Head of Content Company and Global Regulatory Affairs

Christopher Willcox Executive Officer, Head of Wholesale and Chairman of

Investment Management (based in New York)

4. Directors and Officers Liability Insurance Contracts

The Company has entered into directors and officers liability insurance contracts set forth in Paragraph 1, Article 430-3 of the Companies Act with insurance companies, which have persons such as directors, executive officers, senior managing directors, corporate auditors, and senior employees of the Company and its subsidiaries, etc. as insured persons. Under these insurance contracts, there will be an indemnification of losses, such as compensation for damages and litigation costs, incurred by an insured person due to a claim for loss or damage caused by an act (including an omission) carried out on the basis of the position, such as director or officer, held by the insured at the Company, and all insurance premiums of the insured have been entirely borne by the Company. However, there are certain exclusions applicable to such insurance contracts such as losses caused by a deliberately fraudulent or dishonest act of individuals such as directors/officers.

		Fixed compensation		Performance-lir	nked compensati	on	
	(1)	Monetary compensation		Non-monetary compensation			
Number ⁽¹⁾		Base Salary (2)	Cash Bonuses	Notional Stock Unit ("NSUs") ⁽³⁾	Restricted Performance Stock Unit Share Unit ("RSUs") ⁽³⁾ ("PSUs") ⁽³⁾	Total	
Directors	12	355	292	100			747
(Outside Directors)	(10)	(198)	(-)	(-)	(-)	(-)	(198)
Executive Officers	7	607	2,273	1,426	97	197	4,600
Total (Notes)	19	962	2,564	1,527	97	197	5,347

- 1. The number of people includes 2 Directors who retired in June 2024, and 1 Director who was appointed in the same month. There were 10 Directors and 7 Executive Officers as of March 31, 2025. Compensation to Directors who were concurrently serving as Executive Officers is included within Executive Officers.
- 2. The amount reflects voluntary salary return.
- 3. Represents deferred stock-based compensation awards granted in prior years recognized as expense in the consolidated financial statement of income for the year ended March 31, 2025. The expense of NSUs is remeasured to fair value at each balance sheet date, while the amounts of RSUs and PSUs are measured at fair value on the grant date.
- 4. Subsidiaries of the Company paid ¥80 million to Outside Directors as compensation, etc. for their directorship at those subsidiaries for the year ended March 31, 2025.

6. Matters relating to Performance-Linked Compensation

- (1) Calculation method of the Performance-Linked Compensation
 - Compensation of Directors and Executive Officers is divided into fixed compensation and performance-linked compensation, with fixed compensation consisting of base salary and performance-linked compensation consisting of annual bonus and long-term incentive plans.
 - With respect to the President and the Group CEO, given the overall responsibility of business execution of the Nomura Group, the basic amount of the Performance-Linked Compensation is calculated based on the level of achievement in actual value(s) against the target value(s) of key performance indicator(s) and performance metrics that form the basis for their calculation. In addition, Total Compensation, including fixed compensation and performance-linked compensation, is determined by considering, as needed, qualitative evaluation competitor benchmarking etc. by the Compensation Committee.
 - •With respect to the Directors and the Executive Officers, their Annual Bonus and Total Compensation are determined based on the ones of the Group CEO, reflecting individual roles and responsibilities, respective jurisdiction's regulations and compensation level etc. in addition to the qualitative elements.

(2) Performance Indicator to be used for calculation of the Performance-Linked Compensation Quantitative elements

In order to ensure alignment with Nomura Group's management vision and business strategy, we select key performance indicators such as ROE and performance metrics that form the basis for its calculation. Additionally, we choose stock price-related indicators to promote alignment of interests with shareholders. In the current fiscal year, NHI achieved the target of 8-10% for ROE set for the year ended March 31, 2025.

Type of elements	Item	Actual
	Net revenue	1,892.5 billion yen
Profit and loss	Revenue cost coverage ratio ⁽¹⁾	75.1%
	Income before income taxes	472.0 billion yen
Per share information	EPS	111.03 yen

Capital efficiency	ROE	10.0%
Shareholder returns	Total Shareholder Return("TSR") ⁽²⁾	98.7%

(Notes)

- 1. Ratio calculated by dividing Total non-interest expenses by Net revenue
- 2. The value obtained by dividing the total of fluctuations in the price of NHI shares and dividends in the current fiscal year by the NHI share price at the end of the previous business year.

Qualitative elements

To promote enhancement of Nomura Group's corporate value and the realization of a sustainable society, we have selected strategic management, as well as initiatives related to community, talent, and DEI (Diversity, Equity & Inclusion), as evaluation criteria.

- 7. Matters relating to Stock Based Compensation and Non-Monetary Compensation
- (1) Outline of current Stock Based Compensation Awards.

The outline of current Stock Based Compensation Awards is as follows.

Type of award	Key features	
RSUs	 Introduced as the main form of Deferred Compensation since the year ended March 31, 2018. Settled in the Company's common stock. Graded vesting period is set as three years in principle. 	
NSUs	 Linked to the price of the Company's common stock Cash-settled in local currency. Graded vesting period is set as three years in principle. 	
PSUs	 It is introduced as the Long Term Incentive Plan since the year ended March 31, 2024. The number of shares to be awarded will be determined by depended on the degree of achievement of the performance targets of the three fiscal years. Performance evaluation period is set as three years or more in principle. 	

(2) Share-based Compensation as Non-Monetary Compensation

The company sets half of the amount of the Yearly Bonus of the Directors and Executive Officers as Deferred Compensation. In principle, RSUs that falls under the Non-Monetary Compensation is used for payment of the amount. Furthermore, the Company has introduced PSUs as a long-term incentive plan.

(3) PSUs as the Long Term Incentive Plan

Under NHI's PSU program, the base number of NHI shares to be granted is initially determined based on NHI's performance and other factors each fiscal year. Following the performance period, the number of NHI shares to be awarded will vary from 0% to 150% of the base number of NHI shares depending on the degree of achievement of the performance targets for the three fiscal years. The settlement of the PSUs will be primarily in NHI common shares held as treasury stock.

The performance indicators used in the evaluation are ROE and TSR. Please refer to the following for details.

Performance indicators selected as Basis of calculation

In order to enhance NHI's corporate value over the medium to long term and to align NHI's interests with those of its shareholders, a combination of ROE (average value over the performance evaluation period) and TSR (absolute value over the performance evaluation period) will be the basis to calculate the award amount.

Calculation Method for the base number of shares and the number of shares to be granted

1) Calculation method for the base number of shares:

The base number of NHI shares shall be calculated by dividing the amount determined with reference to the performance and qualitative evaluation of the target fiscal year, as well as competitor benchmarking with the NHI price at the time of grant.

2) Calculation method for the number of NHI shares to be granted:

After the end of the performance evaluation period, the number of shares to be granted will be calculated in accordance with the following method.

a) Performance Evaluation Indicators and Grant Ratio

Performance Indicators	Composition ratio	Change in the grant ratio	Evaluation method
ROE	50%	0%~150%	Calculated based on the actual (average) values for the three-year performance evaluation period
TSR	50%	0%~150%	Calculated based on the actual value (absolute value) during the three-year performance evaluation period

The calculation methods for ROE and TSR, which form the basis for performance evaluation, are as follows:

<ROE>

If the actual value (average value) for the performance evaluation period of 3 years reaches the management goal of 8% set by Nomura Group, a certain number of benchmark shares will be granted. However, if the actual value does not exceed either the lowest value of the past 3 business years, including the grant year, or 3%, no grant will occur. Additionally, if the actual value reaches 5%, 50% of the benchmark shares will be granted, and if it exceeds 12%, 150% of the benchmark shares will be granted.

<TSR>

If the actual value (absolute value) for the performance evaluation period of 3 years reaches 125%, a certain number of benchmark shares will be granted. On the other hand, if the actual value is 100% or below, no grant will occur. Furthermore, if the actual value exceeds 150%, 150% of the benchmark shares will be granted. The calculation process of the actual value is as follows:

3-Year TSR = (Closing Stock Price (B) + Total Dividends during the performance evaluation period) / Initial Stock Price (A)

A: Initial Stock Price (Average closing price one month before the start of the performance evaluation period)

B: Final Stock Price (Average closing price one month before the end of the performance evaluation period)

b) Calculation method for the number of NHI shares to be paid:

The number of NHI shares to be granted is calculated by multiplying the base number of NHI shares by the weighted average of the grant ratio based on ROE and the grant ratio based on TSR. The base number of NHI shares for the PSUs for the year ended March 31, 2025 has been calculated as 769,600 NHI shares, and the number of NHI shares when applying a payout rate of 150% is 1,154,500 shares.

c) Performance evaluation period and payment schedule:

The performance evaluation period shall be three years from the fiscal year in which the base number of PSUs is determined. After the performance evaluation period has concluded, the evaluation shall be finalized and the stock compensation based on PSUs shall be paid.

Delivery Method

The NHI shares awarded at the end of the performance period will be primarily issued from treasury stock.

(4) Effect of payment of stock based compensation as deferred compensation

By providing equity-linked compensation as deferred compensation, the economic value of the compensation is linked to the stock price of NHI, and a certain vesting period is set.

- Alignment of interests with shareholders.
- Medium to long term incentives and retention by providing an opportunity for the economic value of Deferred Compensation at the time of grant to be increased by a rise in shares during a period of time from grant to vesting.
- Promotion of cross divisional collaboration and cooperation by providing a common goal of increasing corporate value over the medium to long term.

Due to these benefits, the active use of Deferred Compensation is also recommended by regulators in the key jurisdictions in which we operate.

With respect to Deferred Compensation in Nomura, a deferral period is generally three or more years from the following fiscal year or later. This is in line with the "Principles for Sound Compensation Practices" issued by the Financial Stability Board which recommends, among other things, a deferral period of three or more years.

- 8. Matters relating to Individual Directors and Executive Officers' Compensation Determined by Compensation Committee
- (1) Method of Determining Compensation Policies

As the Company is organized under the Committee System, the Compensation Committee has set the "Compensation Policy of Nomura Group" and "Compensation Policy for Directors and Executive Officers of Nomura Holdings, Inc."

(2) Compensation Policy of Nomura Group

The "Compensation Policy of Nomura Group" is as follows:

Nomura Group has established compensation policy for Nomura Group officers and employees, including directors and Executive Officers of Nomura Holdings, Inc. ("NHI"). This policy is referred to as the "Basic Policy" and is as follows.

Compensation Governance

As a company with three Board Committees structure, pursuant to Japanese corporate law, NHI has established an independent statutory Compensation Committee. Majority the Committee members are outside directors. The Committee has established both the Basic Policy and a Compensation Policy for Directors and Executive Officers of NHI, on the basis of which it considers and determines the details of individual compensation for Directors and Executive Officers of NHI.

With respect to the relevant policies and total compensation funding for Nomura Group officers and employees other than the Company's directors and Executive Officers, certain decisions regarding employment and remuneration matters are delegated to the "Human Resources Committee" ("HRC") by Executive Management Board of NHI. The HRC is chaired by the Group CEO and the individual appointed by the chairman, taking into account financial and risk management perspectives. The HRC considers and determine the above mentioned matters by cooperating with the remuneration committees in each region.

The Committee shall establish the Compensation Recovery Policy of NHI to comply with, among others, the U.S. Securities Exchange Act of 1934, as amended and shall determine matters with respect to compensation of covered officers who are statutory officers of NHI under Japanese law, and the HRC shall be responsible for the management, operation, interpretation and administration of such.

Compensation Policies and Practices

Nomura Group recognizes that its employees are key in pursuing the purpose which is "We aspire to create a better world by harnessing the power of financial markets".

Compensation for Nomura Group employees is designed to support achieving sustainable corporate growth, increasing enterprise value over the medium and long-term and maintaining sound and effective risk

management, while at the same time positively contributing to the interest of all Nomura shareholders. In addition, in order to ensure that Nomura Group attracts, retains, motivates and develops talent, the level and structure of remuneration takes into account the roles and responsibilities of individuals as well as the market pay levels in Japan and overseas, doing so in line with any relevant laws and regulatory expectations.

1) Sustainable corporate growth and increasing enterprise value over the medium and long-term

Compensation for Nomura Group employees aims to realize Nomura Group corporate philosophy, to promote healthy corporate culture and behavior in line with Nomura Group "Code of Conduct" and to facilitate a greater alignment with the environmental, social and governance ("ESG") considerations.

Based on the pay-for-performance principle, compensation supports Nomura Group business strategy, objectives and the aim of sustainable growth and increasing enterprise value over the medium and long-term, while at the same time it ensures the maintenance of sound and market-competitive remuneration practices.

2) Sound and effective risk management

Nomura Group maintains a sound and effective risk management with an appropriate risk appetite. The Company adjusts the performance measurement standards and indicators when determining compensation by considering both financial and non-financial risks in each business. The qualitative factors such as conduct, compliance, professional ethics and corporate philosophy are considered in determining the final amount of remuneration, which may include a reduction resulting from a disciplinary action.

In addition, when granting compensation, it shall be specified that in the event of a material revision of financial statements or a material violation of applicable laws and regulations or Nomura Group rules and policies, compensation may be subject to reduction, suspension, forfeiture of rights, cancellation, offset by other compensation, or re-payment (so-called "clawback").

3) Alignment of interests with shareholders

For Nomura Group employees who receive a certain amount of remuneration, a portion of the remuneration is stock-related remuneration linked to shares of NHI with an appropriate deferral period applicable, in order to ensure an alignment with the shareholders' interests.

Approval and Revision of the Basic Policy

The approval, amendment or repeal of the Basic Policy can be made by the Compensation Committee of NHI.

(3) Compensation Policy for Directors and Executive Officers of Nomura Holdings, Inc.

"Compensation Policy for Directors and Executive Officers of Nomura Holdings, Inc." is as follows:

Compensation of Directors and Executive Officers is divided into fixed compensation and performance-linked compensation, with fixed compensation consisting of base salary and performance-linked compensation consisting of annual bonus and long-term incentive plans. In order to provide incentives for the improvement of medium to long-term corporate value and to align the interests of shareholders, a portion of the compensation is paid through stock-related incentives with a specified deferral period.

<Composition of Compensation for Directors and Executives>

Fixed Compensation	Performance-linked Compensation		
Base salary	Annual Bonuses	Long-term Incentive Plan	

Fixed Compensation

• Base salary is determined based on factors such as professional background, career history, responsibilities and compensation standards of related business fields.

Performance-linked Compensation

• With respect to the Group CEO, given the overall responsibility of business execution of the Nomura Group, the basic amount of the performance-linked compensation is calculated based on the level of achievement in

actual value(s) against the target value(s) of key performance indicator(s) and performance metrics that form the basis for their calculation. In addition, qualitative evaluation competitor benchmarking is to be reflected when determining final annual bonus amount.

- With respect to Directors and other Executive Officers, amount of annual bonus is determined with the annual bonus of Group CEO as standard baseline, taking into consideration the roles and responsibilities, local remuneration regulations and compensation levels in each jurisdiction etc., in addition to the qualitative evaluation of the individual.
- Audit Committee members and Outside Directors are not bonus-eligible in order to maintain and ensure their independence from business execution.

a) Annual Bonuses

In principle, certain portion of annual bonus payment should be deferred.

b) Long-term Incentive Plan

- Payments under long-term incentive plans are made when a certain degree of achievements are accomplished.
- Payments are made in equity-linked awards.

When granting compensation, it shall be specified that in the event of voluntary resignation, a material revision of financial statements or a material violation of applicable laws and regulations or Nomura Group rules and policies, compensation of Directors and Executive Officers may be subject to reduction, suspension, forfeiture of rights, cancellation, offset by other compensation, or re-payment (so-called "clawback").

(4) The reasons why the Compensation Committee confirmed that the compensations in relation to the Fiscal Year, to be paid for the Directors and Executive Officers is in line with the compensation policies During the Fiscal Year, the Compensation Committee was held 6 times and has been discussing as follows.

Date	Summary of the discussion and the resolution		Attendance records of the member
April 26, 2024	Resolution:	 The annual bonus and Long Term Incentive Plan for the year ended March 31, 2024. Individual base salary of the Directors and Executive Officers effective from May. The amendment for the Basic Policy. The amendment for the Policy for Statutory Officers. 	All members attended
June 25, 2024	Resolution:	 The appointment of the Director with the right to convoke the board of directors meetings. The Director who reports the executions of the committee's duties to the board of the directors meetings. Individual base salary of the Statutory Officers. Granting RSUs and NSUs to the Statutory Officers. Schedule for current fiscal year. The Basic Policy and the Policy for Statutory Officers and the Compensation Recovery Policy. 	All members attended
September 27, 2024	Resolution:	Granting PSUs to the Representative Executive Officers.	All members attended
November 1, 2024	Resolution:	Voluntary return of salary.	All members attended
December 5, 2024	Resolution:	Voluntary return of salary.	All members attended
March 28, 2025	Resolution:	• Individual base salary of the Directors and Executive Officers effective from April.	All members attended

Through the discussions and the resolutions above, the Compensation Committee confirmed that the compensations for the Directors and the Executive Officers regarding the year ended March 31, 2025 are in line with relevant compensation policies and appropriate. Also, the outlines of the discussions have been reported to the Board of Directors meeting.

IV. Matters Relating to Accounting Auditor

1. Name: Ernst & Young ShinNihon LLC

2. Audit Fees, etc.

Item	Amount
(1) Audit fees, etc.	835 million yen
(2) Total amount of cash and other financial benefits payable by the Company and its subsidiaries to the	1,372 million yen
Accounting Auditor	•

(Notes)

- 1. The audit contract between the Company and the Accounting Auditor does not separate the audit fees based on the Companies Act and the Financial Instruments and Exchange Act. Since the audit fees based on the Companies Act and the Financial Instruments and Exchange Act could not be substantively separated, the amount of audit fees above includes the audit fees based on the Financial Instruments and Exchange Act.
- 2. In addition to the attestation services pursuant to the Article 2, Paragraph 1 of the Certified Public Accountant Act, the Company and its subsidiaries pay compensation to the Accounting Auditor with respect to verification services on compliance with the segregation of customers' assets requirements, etc.
- 3. Significant overseas subsidiaries of the Company are subject to audit (limited to audit pursuant to the Companies Act or the Financial Instruments and Exchange Act and other equivalent foreign regulations) by certified public accountants or auditing firms (who hold equivalent qualifications in foreign countries) other than the Company's Accounting Auditor.
- 4. The Audit Committee has received necessary documents and reports from the Chief Financial Officer ("CFO"), relevant internal divisions, and the Accounting Auditor, and has confirmed the structure of the Accounting Auditor's audit team, audit plan, audit status, the maintenance status of the structure for controlling quality of the audit firm, and the basis for the calculation of estimated audit fees, etc. Additionally, the Audit Committee conducts pre-approval procedures in accordance with Article 202 of the Sarbanes-Oxley Act of 2002, etc. and prior concurrence procedures in accordance with IFAC Code of Ethics (Code of Ethics for Professional Accountants) and related regulations. Based on the result of such confirmations and procedures, the Audit Committee has verified the audit fees, etc. of the Accounting Auditor and determined that it is at a reasonable level to maintain and improve audit quality, and has given the Companies Act Article 399 Paragraph 1 consent.

3. Dismissal or Non-Reappointment Policy

- (1) If the Accounting Auditor corresponds to any of the items stipulated under Article 340, Paragraph 1 of the Companies Act, the Audit Committee shall consider dismissal of the Accounting Auditor, and if dismissal is determined to be reasonable, the Audit Committee will dismiss the Accounting Auditor by a unanimous consent of all members of the Audit Committee. In such event, an Audit Committee Member appointed by the Audit Committee shall report the dismissal of the Accounting Auditor and reasons for dismissal at the general meeting of shareholders to be convened immediately after the dismissal.
- (2) In cases where the Audit Committee determines that the Accounting Auditor has issues in terms of the fairness, or that maintenance of more appropriate audit structure is needed, a proposal on dismissal or non-reappointment of the Accounting Auditor will be submitted to the Annual General Meeting of Shareholders.

Consolidated Balance Sheet (As of March 31, 2025)

	(Millions of yen)
ASSETS	
Cash and cash deposits:	5,514,696
Cash and cash equivalents	4,424,462
Time deposits	642,388
Deposits with stock exchanges and other segregated cash	447,846
Loans and receivables:	7,448,833
Loans receivable	6,025,008
Receivables from customers	410,722
Receivables from other than customers	1,030,023
Allowance for credit losses	(16,920)
Collateralized agreements:	18,663,585
Securities purchased under agreements to resell	14,004,757
Securities borrowed	4,658,828
Trading assets and private equity and debt investments:	22,524,049
Trading assets	22,372,339
Private equity and debt investments	151,710
Other assets:	2,651,007
Office buildings, land, equipment and facilities	436,454
(net of accumulated depreciation and amortization of 546,117 million yen)	,
Non-trading debt securities	485,290
Investments in equity securities	98,401
Investments in and advances to affiliated companies	506,389
Other	1,124,473
Total assets	56,802,170
	30,002,170
LIABILITIES Short town however as	1 117 202
Short-term borrowings	1,117,292
Payables and deposits:	7,248,915
Payables to customers	1,377,222
Payables to other than customers	2,766,112
Deposits received at banks	3,105,581
Collateralized financing:	18,645,860
Securities sold under agreements to repurchase	16,287,758
Securities loaned	1,964,682
Other secured borrowings	393,420
Trading liabilities	11,378,828
Other liabilities	1,456,598
Long-term borrowings	13,373,678
Total liabilities	53,221,171
Commitments and contingencies	
EQUITY	
Common stock	594,493
Authorized - 6,000,000,000 shares	
Issued - 3,163,562,601 shares	
Outstanding - 2,956,210,965 shares	
Additional paid-in capital	704,877
Retained earnings	1,867,379
Accumulated other comprehensive income	447,808
Common stock held in treasury, at cost – 207,351,636 shares	(143,678)
Total Nomura Holdings, Inc. shareholders' equity	3,470,879
Noncontrolling interests	110,120
Total equity	3,580,999
Total liabilities and equity	56,802,170

Consolidated Statement of Income (April 1, 2024 — March 31, 2025)

	(Millions of yen)
Commissions	407,011
Fees from investment banking	212,234
Asset management and portfolio service fees	378,196
Net gain on trading	580,099
Gain on private equity and debt investments	7,634
Interest and dividends	2,927,861
Gain on investments in equity securities	444
Other	223,264
Total revenue	4,736,743
Interest expense	2,844,258
Net revenue	1,892,485
Compensation and benefits	732,390
Commissions and floor brokerage	177,452
Information processing and communications	227,018
Occupancy and related depreciation	70,166
Business development expenses	27,055
Other	186,440
Non-interest expenses	1,420,521
Income before income taxes	471,964
Income tax expense	124,709
Net income	347,255
Less: Net income attributable to noncontrolling interests	6,519
Net income attributable to Nomura Holdings, Inc. shareholders	340,736

Consolidated Statement of Changes in Equity (April 1, 2024 — March 31, 2025)

Common Stock 594,949 Balance at end of year 594,493 Additional paid-in capital 708,785 Stock-based compensation awards (3,299) Changes in ownership interests in subsidiaries 36 Changes in ownership interests in subsidiaries 704,877 Balance at end of year 704,877 Retained carnings 1,705,725 Balance at beginning of year 340,736 Cash dividends (168,477) Loss on disposal of treasury stock (10,005) Balance at end of year 440,716 Loss on disposal of treasury stock (10,005) Balance at beginning of year 440,71 Loss on disposal of treasury stock (10,005) Balance at beginning of year 444,071 Not change during the year (36,094) Balance at beginning of year 444,071 Net change during the year (36,094) Balance at beginning of year (1,147) Persion in bility adjustments (2,147) Pension in bility adjustments (2,140) Pension in bility adjustments <td< th=""><th></th><th>(Millions of yen)</th></td<>		(Millions of yen)
Balance at end of year 594,493 Additional paid-in capital 708,788 Stock-based compensation awards (3,929) Changes in ownership interests in subsidiaries (6,65) Changes in an affiliated company's interest (15) Balance at end of year 704,877 Retained earnings 340,736 Cash dividends (168,477) Loss on disposal of treasury stock (10,605) Balance at end of year 1,867,379 Accumulated other comprehensive income (loss) 444,071 Cumulative translation adjustments 444,071 Net change during the year (36,094) Balance at beginning of year 444,071 Net change during the year (36,094) Balance at beginning of year (19,512) Pension liability adjustments 12,007 Non-trading debt securities (1,147) Balance at beginning of year (1,147) Non-trading debt securities (1,147) Balance at the of year (1,147) Own credit adjustments 12,658 Balance at the of year <t< td=""><td>Common Stock</td><td></td></t<>	Common Stock	
Additional paid-in capital 708,785 Balance at beginning of year (3,929) Changes in ownership interests in subsidiaries (36) Changes in an affiliated company's interests (15) Balance at end of year 704,877 Retained earnings 1,705,725 Balance at beginning of year 1,705,725 Net income attributable to Nomura Holdings, Inc.'s shareholders 340,736 Cash dividends (106,857) Loss on disposal of treasury stock (10,05) Balance at end of year 440,707 Accumulated other comprehensive income (loss) 440,707 Wet change during the year (36,094) Balance at beginning of year 440,797 Defined benefit pension plans (19,512) Balance at end of year (19,512) Pension liability adjustments (19,512) Balance at end of year (11,477)	Balance at beginning of year	594,493
Balance at beginning of year		594,493
Stock-based compensation awards		
Changes in ownership interests in subsidiaries 36 Changes in an affiliated company's interests (15) Balance at end of year 704,877 Retained carnings 1,705,725 Balance at beginning of year 1,705,725 Net income attributable to Nomura Holdings, Inc.'s shareholders 340,736 Cash dividends (106,05) Balance at end of year 1,887,379 Accumulated other comprehensive income (loss) 444,071 Cumulative translation adjustments 444,071 Balance at beginning of year 440,977 Net change during the year (36,094) Balance at end of year 407,977 Defined benefit pension plans (19,512) Balance at the of year (7,105) Pension liability adjustments (19,512) Pension liability adjustments (19,512) Pension liability adjustments (1,107) Non-trading debt securities (1,147) Balance at the off year (1,147) Balance at the off year (1,147) Own credit adjustments (1,147) Balance at t	Balance at beginning of year	708,785
Changes in an affiliated company's interests (15) Balance at end of year 704,877 Retained earnings 1,705,725 Balance at beginning of year 340,736 Cash dividends (166,477) Loss on disposal of treasury stock (10,605) Balance at end of year (186,737) Accumulated other comprehensive income (loss) 444,071 Net change during the year (36,094) Balance at beginning of year 447,077 Net change during the year (40,797) Defined benefit pension plans (19,512) Balance at beginning of year (19,512) Pension liability adjustments (12,407) Balance at of of year (7,105) Non-trading debt securities (1,147) Balance at the of year (1,147) Balance at the of year (1,147) Own credit adjustments 12,268 Balance at beginning of year (1,147) Own credit adjustments 12,658 Balance at end of year (1,147) Balance at end of year (1,147)	Stock-based compensation awards	(3,929)
Balance at end of year 704,877 Retained earnings 1,705,725 Net income attributable to Nomura Holdings, Inc.'s shareholders 340,736 Cash dividends (10,605) Balance at end of year 1,867,379 Accumulated other comprehensive income (loss) 444,071 Net change during the year (36,094) Balance at beginning of year 440,977 Net change during the year (36,094) Balance at end of year (19,512) Pension liability adjustments (19,512) Pension liability adjustments (7,105) Non-trading debt securities (1,147) Balance at end of year (1,147) Own credit adjustments (1,147) Balance at end of year (1,147) Own credit adjustments 35,425 Own credit adjustments 12,658 Balance at end of year 447,808 Common stock beld in treasury (11,879) Balance at end of year (18,878) Repurchases of common stock (8,835) Balance at end of year (143,678) <	Changes in ownership interests in subsidiaries	36
Retained eamings 1,705,725 Balance at beginning of year 340,736 Cash dividends (168,477) Loss on disposal of treasury stock (10,605) Balance at end of year 1,867,379 Accumulated other comprehensive income (loss) 444,071 Cumulative translation adjustments 444,071 Net change during the year (36,094) Balance at beginning of year 440,977 Defined benefit pension plans (19,512) Balance at end of year (19,512) Pension liability adjustments 12,407 Balance at the of year (19,512) Pension liability adjustments (12,407) Balance at the of year (1,147) Non-trading debt securities (1,147) Balance at beginning of year (1,147) Own credit adjustments (1,147) Balance at end of year (1,147) Own credit adjustments 12,658 Balance at end of year (1,147) Own credit adjustments (2,588) Balance at end of year (3,502)	Changes in an affiliated company's interests	(15)
Balance at beginning of year 1,705,725 Net income attributable to Nomura Holdings, Inc.'s shareholders 340,736 Cash dividends (108,477) Loss on disposal of treasury stock (10,605) Balance at end of year 1,867,379 Accumulated other comprehensive income (loss) 4440,071 Net change during the year (36,094) Balance at beginning of year 407,977 Defined benefit pension plans (19,512) Pension liability adjustments 12,407 Balance at the dipolar steer at beginning of year (1,147) Pension liability adjustments (1,147) Balance at end of year (1,147) Balance at end of year (1,147) Own credit adjustments (1,147) Balance at beginning of year (1,147) Own credit adjustments 12,658 Balance at end of year 447,808 Common stock held in treasury 447,808 Balance at end of year (11,8798) Balance at the ginning of year (18,835) Sale of common stock held in treasury (18,835)	Balance at end of year	704,877
Net income attributable to Nomura Holdings, Inc.'s shareholders 340,736 Cash dividends (168,477) Loss on disposal of treasury stock (10,605) Balance at end of year 1,867,379 Accumulated other comprehensive income (loss) 444,071 Cumulative translation adjustments 444,071 Balance at beginning of year 430,994 Balance at end of year 407,977 Defined benefit pension plans 12,407 Balance at beginning of year (19,512) Pension liability adjustments 12,407 Balance at end of year (1,105) Non-trading debt securities (1,147) Balance at end of year (1,147) Balance at end of year (1,147) Own credit adjustments 35,425 Balance at end of year 447,808 Own credit adjustments 12,658 Balance at the of year 447,808 Common stock held in treasury 447,808 Common stock held in treasury (11,879) Balance at end of year (3,607) Common stock issued to employees <	Retained earnings	
Cash dividends (168,477) Los on disposal of treasury stock (10,605) Balance at end of year 1,867,379 Accumulated other comprehensive income (loss) 444,071 Net change during the year (36,094) Balance at beginning of year 447,977 Defined benefit pension plans (19,512) Balance at beginning of year (19,512) Pension liability adjustments 12,407 Balance at end of year (7,105) Non-trading debt securities - Balance at end of year (1,147) Balance at end of year (1,147) Balance at end of year (1,147) Own credit adjustments 12,668 Balance at end of year 35,425 Own credit adjustments 12,658 Balance at end of year 447,808 Common stock held in treasury (11,8798) Balance at beginning of year (58,835) Sale of common stock 0 Common stock held in treasury (11,8798) Balance at beginning of year (58,835) Balance	Balance at beginning of year	1,705,725
Closs on disposal of treasury stock 1,867,379	Net income attributable to Nomura Holdings, Inc.'s shareholders	340,736
Balance at end of year 1,867,379 Accumulated other comprehensive income (loss) 444,071 Cumulative translation adjustments 444,071 Net change during the year (36,094) Balance at beginning of year 407,977 Defined benefit pension plans (19,512) Pension liability adjustments 12,407 Balance at end of year (7,105) Non-trading debt securities 1,147 Balance at beginning of year (1,147) Balance at beginning of year (1,147) Own credit adjustments 12,658 Balance at beginning of year 35,425 Own credit adjustments 12,658 Balance at end of year 447,808 Common stock held in treasury 447,808 Common stock held in treasury (118,798) Repurchases of common stock (38,835) Sale of common stock issued to employees 33,955 Balance at end of year (143,678) Total NHI shareholders' equity 3470,879 Noncontrolling Interests 98,324 Cash dividends (10,680) <td>Cash dividends</td> <td>(168,477)</td>	Cash dividends	(168,477)
Accumulated other comprehensive income (loss) 444,071 Cumulative translation adjustments 444,071 Balance at beginning of year 407,977 Defined benefit pension plans (19,512) Balance at end of year (7,105) Pension liability adjustments 12,407 Balance at end of year (7,105) Non-trading debt securities - Balance at beginning of year (1,147) Net unrealized loss on non-trading debt securities (1,147) Own credit adjustments (1,147) Own credit adjustments 12,658 Balance at beginning of year 448,083 Balance at beginning of year (1,147) Own credit adjustments 12,658 Balance at beginning of year 448,083 Balance at end of year 447,808 Common stock held in treasury (118,798) Balance at beginning of year (118,798) Repurchases of common stock 0 Sale of common stock is sued to employees 33,955 Balance at end of year 3,470,879 Noncontrolling Interests	Loss on disposal of treasury stock	(10,605)
Cumulative translation adjustments 444,071 Balance at beginning of year (36,094) Balance at end of year 407,977 Defined benefit pension plans (19,512) Balance at beginning of year (12,407) Balance at end of year (7,105) Non-trading debt securities - Balance at the eignning of year (1,147) Net unrealized loss on non-trading debt securities (1,147) Balance at end of year (1,147) Own credit adjustments 12,658 Balance at end of year 448,083 Balance at end of year 447,808 Common stock held in treasury (118,798) Repurchases of common stock (58,835) Sale of common stock (58,835) Balance at end of year (143,678) Total NHI shareholders' equity 3,470,879 Noncontrolling Interests 98,324 Cash dividends (10,680) Net change in accumulated other comprehensive income (loss) attributable to noncontrolling interests (1,243) Net change in accumulated other comprehensive income (loss) attributable to noncontrolling i	Balance at end of year	1,867,379
Balance at beginning of year 444,071 Net change during the year 36,094) Balance at od of year 407,977 Defined benefit pension plans (19,512) Balance at beginning of year (19,512) Pension liability adjustments 12,407 Balance at end of year (7,105) Non-trading debt securities (1,147) Balance at beginning of year (1,147) Balance at end of year (1,147) Own credit adjustments 12,658 Balance at beginning of year 35,425 Own credit adjustments 12,658 Balance at end of year 447,808 Common stock held in treasury 447,808 Common stock held in treasury (118,798) Repurchases of common stock 0 Common stock issued to employees 33,955 Balance at end of year 33,955 Balance at end of year 9 Common stock issued to employees 33,955 Balance at end of year 9 Noncontrolling Interests 8 Balance at end of year	Accumulated other comprehensive income (loss)	
Net change during the year (36,094) Balance at end of year 407,977 Defined benefit pension plans (19,512) Balance at et beginning of year (12,407) Balance at end of year (7,105) Non-trading debt securities - Balance at beginning of year (1,147) Net unrealized loss on non-trading debt securities (1,147) Balance at end of year (1,147) Own credit adjustments 12,658 Balance at beginning of year 35,425 Own credit adjustments 12,658 Balance at end of year 447,808 Common stock held in treasury 447,808 Salance at end of year (118,798) Repurchases of common stock (58,855) Sale of common stock sweed to employees 33,955 Balance at end of year (143,678) Total NHI shareholders' equity 3470,879 Noncontrolling Interests 98,324 Cash dividends (10,680) Net income attributable to noncontrolling interests (1,243) Net change in accumulated other comprehensive incom	Cumulative translation adjustments	
Balance at end of year 407,977 Defined benefit pension plans (19,512) Balance at beginning of year 12,407 Balance at end of year (7,105) Non-trading debt securities - Balance at beginning of year (1,147) Balance at beginning of year (1,147) Balance at end of year (1,147) Own credit adjustments 35,425 Own credit adjustments 12,658 Balance at end of year 448,083 Balance at end of year (118,798) Repurchases of common stock held in treasury (118,798) Repurchases of common stock (58,835) Sale of common stock (58,835) Sale of common stock issued to employees 33,955 Balance at end of year (143,678) Total NHI shareholders' equity 3470,879 Balance at end of year 98,324 Cash dividends (10,680) Net income attributable to noncontrolling interests (10,680) Balance at end of year (5,370) Other net change in noncontrolling interests income (loss) attributable	Balance at beginning of year	444,071
Defined benefit pension plans (19,512) Balance at beginning of year (19,512) Pension liability adjustments (7,105) Balance at end of year (7,105) Non-trading debt securities - Balance at beginning of year (1,147) Balance at beginning of year (1,147) Own credit adjustments 35,425 Balance at beginning of year 35,425 Own credit adjustments 12,658 Balance at end of year 447,808 Common stock held in treasury 447,808 Common stock held in treasury (118,798) Repurchases of common stock 0 Sale of common stock 0 Common stock issued to employees 33,955 Balance at end of year (143,678) Total NHI shareholders' equity 3,470,879 Noncontrolling Interests 98,324 Cash dividends (10,680) Net income attributable to noncontrolling interests (5,570) Net change in accumulated other comprehensive income (loss) attributable to noncontrolling interests (5,370) Cumulative	Net change during the year	(36,094)
Defined benefit pension plans (19,512) Balance at beginning of year (19,512) Pension liability adjustments (7,105) Balance at end of year (7,105) Non-trading debt securities - Balance at beginning of year (1,147) Balance at beginning of year (1,147) Own credit adjustments 35,425 Balance at beginning of year 35,425 Own credit adjustments 12,658 Balance at end of year 447,808 Common stock held in treasury 447,808 Common stock held in treasury (118,798) Repurchases of common stock 0 Sale of common stock 0 Common stock issued to employees 33,955 Balance at end of year (143,678) Total NHI shareholders' equity 3,470,879 Noncontrolling Interests 98,324 Cash dividends (10,680) Net income attributable to noncontrolling interests (5,570) Net change in accumulated other comprehensive income (loss) attributable to noncontrolling interests (5,370) Cumulative	Balance at end of year	407,977
Balance at beginning of year (19,512) Pension liability adjustments (7,105) Balance at end of year (7,105) Non-trading debt securities — Balance at beginning of year — Net unrealized loss on non-trading debt securities (1,147) Balance at end of year (1,147) Own credit adjustments 12,658 Balance at beginning of year 48,083 Balance at end of year 447,808 Common stock held in treasury (118,798) Repurchases of common stock (58,835) Sale of common stock issued to employees 33,955 Balance at end of year (143,678) Total NHI shareholders' equity 3470,879 Noncontrolling Interests 98,324 Cash dividends (10,680) Net income attributable to noncontrolling interests (5,519) Net change in accumulated other comprehensive income (loss) attributable to noncontrolling interests (1,243) Transaction between NHI group and noncontrolling interest holders, net (5,370) Other net change in noncontrolling interests (2,570)	•	,
Pension liability adjustments 12,407 Balance at end of year (7,105) Non-trading debt securities — Balance at beginning of year (1,147) Balance at end of year (1,147) Own credit adjustments 35,425 Balance at beginning of year 12,658 Balance at end of year 447,808 Common stock held in treasury 447,808 Common stock held in treasury (118,798) Repurchases of common stock 0 Common stock issued to employees 33,955 Balance at end of year (143,678) Total NHI shareholders' equity 3,470,879 Noncontrolling Interests 98,324 Cash dividends (10,680) Net income attributable to noncontrolling interests 6,519 Net change in accumulated other comprehensive income (loss) attributable to noncontrolling interests (1,243) Cumulative translation adjustments (5,370) Other net change in noncontrolling interests and oncontrolling interest holders, net (5,370) Balance at end of year 110,120		(19,512)
Balance at end of year (7,105) Non-trading debt securities — Balance at beginning of year (1,147) Balance at end of year (1,147) Balance at end of year (1,147) Own credit adjustments 35,425 Own credit adjustments 12,658 Balance at end of year 48,083 Balance at end of year 447,808 Common stock held in treasury (118,798) Repurchases of common stock (58,835) Sale of common stock issued to employees 33,955 Balance at end of year (143,678) Total NHI shareholders' equity 3,470,879 Noncontrolling Interests 98,324 Cash dividends (10,680) Net income attributable to noncontrolling interests 6,519 Net change in accumulated other comprehensive income (loss) attributable to noncontrolling interests (1,243) Cumulative translation adjustments (1,243) Transaction between NHI group and noncontrolling interest holders, net (5,370) Other net change in noncontrolling interests 22,570 Balance at end of year		` ' '
Non-trading debt securities — Balance at beginning of year (1,147) Net unrealized loss on non-trading debt securities (1,147) Balance at end of year (1,147) Own credit adjustments 35,425 Balance at beginning of year 48,083 Balance at end of year 447,808 Common stock held in treasury (118,798) Repurchases of common stock 0 Sale of common stock issued to employees 33,955 Balance at end of year (143,678) Total NHI shareholders' equity (143,678) Noncontrolling Interests 98,324 Cash dividends (10,680) Net income attributable to noncontrolling interests 6,519 Net change in accumulated other comprehensive income (loss) attributable to noncontrolling interests (1,243) Cumulative translation adjustments (1,243) Tother net change in noncontrolling interests (5,370) Other net change in noncontrolling interests 22,570 Balance at end of year 110,120		
Balance at beginning of year (1,147) Net unrealized loss on non-trading debt securities (1,147) Balance at end of year (1,147) Own credit adjustments 35,425 Balance at beginning of year 48,083 Balance at end of year 447,080 Common stock held in treasury (118,798) Repurchases of common stock (58,835) Sale of common stock issued to employees (58,835) Balance at end of year (118,798) Repurchases of common stock 0 Common stock issued to employees 33,955 Balance at end of year (143,678) Total NHI shareholders' equity 3,470,879 Noncontrolling Interests 98,324 Cash dividends (10,680) Net income attributable to noncontrolling interests 6,519 Net change in accumulated other comprehensive income (loss) attributable to noncontrolling interests (1,243) Cumulative translation adjustments (1,243) Cumulative translation adjustments (5,370) Other net change in noncontrolling interests (22,570) Balance at end of y	·	() ,
Net unrealized loss on non-trading debt securities. (1,147) Balance at end of year. (1,147) Own credit adjustments 35,425 Balance at beginning of year. 12,658 Balance at end of year. 447,808 Common stock held in treasury (118,798) Repurchases of common stock (58,835) Sale of common stock issued to employees 33,955 Balance at end of year. (143,678) Total NHI shareholders' equity 3,470,879 Noncontrolling Interests 98,324 Cash dividends (10,680) Net income attributable to noncontrolling interests 6,519 Net change in accumulated other comprehensive income (loss) attributable to noncontrolling interests (1,243) Cumulative translation adjustments (5,370) Other net change in noncontrolling interests (22,570) Balance at end of year 110,120		_
Balance at end of year (1,147) Own credit adjustments 35,425 Down credit adjustments 12,658 Balance at end of year 48,083 Balance at end of year (118,798) Common stock held in treasury (118,798) Repurchases of common stock (58,835) Sale of common stock issued to employees 33,955 Balance at end of year (143,678) Total NHI shareholders' equity 3,470,879 Noncontrolling Interests 98,324 Cash dividends (10,680) Net income attributable to noncontrolling interests 6,519 Net change in accumulated other comprehensive income (loss) attributable to noncontrolling interests (1,243) Cumulative translation adjustments (1,243) Transaction between NHI group and noncontrolling interest holders, net (5,370) Other net change in noncontrolling interests 22,570 Balance at end of year 110,120		(1,147)
Own credit adjustments 35,425 Own credit adjustments. 12,658 Balance at end of year 48,083 Balance at end of year 447,808 Common stock held in treasury (118,798) Repurchases of common stock (58,835) Sale of common stock issued to employees 33,955 Balance at end of year (143,678) Total NHI shareholders' equity 3,470,879 Noncontrolling Interests 98,324 Cash dividends (10,680) Net income attributable to noncontrolling interests 6,519 Net change in accumulated other comprehensive income (loss) attributable to noncontrolling interests (1,243) Cumulative translation adjustments (1,243) Transaction between NHI group and noncontrolling interest holders, net (5,370) Other net change in noncontrolling interests 22,570 Balance at end of year 110,120		
Balance at beginning of year 35,425 Own credit adjustments 12,658 Balance at end of year 48,083 Balance at end of year 447,808 Common stock held in treasury (118,798) Repurchases of common stock 0 Repurchases of common stock 0 Common stock issued to employees 33,955 Balance at end of year (143,678) Total NHI shareholders' equity 3,470,879 Noncontrolling Interests 98,324 Cash dividends (10,680) Net change in accumulated other comprehensive income (loss) attributable to noncontrolling interests 6,519 Net change in accumulated other comprehensive income (loss) attributable to noncontrolling interests (1,243) Transaction between NHI group and noncontrolling interest holders, net (5,370) Other net change in noncontrolling interests 22,570 Balance at end of year 110,120	•	(-,)
Own credit adjustments 12,658 Balance at end of year 48,083 Balance at end of year 447,808 Common stock held in treasury (118,798) Repurchases of common stock (58,835) Sale of common stock issued to employees 33,955 Balance at end of year (143,678) Total NHI shareholders' equity 3,470,879 Noncontrolling Interests 98,324 Cash dividends (10,680) Net change in accumulated other comprehensive income (loss) attributable to noncontrolling interests (1,243) Cumulative translation adjustments (1,243) Transaction between NHI group and noncontrolling interest holders, net (5,370) Other net change in noncontrolling interests 22,570 Balance at end of year 110,120		35,425
Balance at end of year 48,083 Balance at end of year 447,808 Common stock held in treasury (118,798) Repurchases of common stock (58,835) Sale of common stock 0 Common stock issued to employees 33,955 Balance at end of year (143,678) Total NHI shareholders' equity 3,470,879 Noncontrolling Interests 98,324 Cash dividends (10,680) Net income attributable to noncontrolling interests (6,519) Net change in accumulated other comprehensive income (loss) attributable to noncontrolling interests (1,243) Cumulative translation adjustments (1,243) Transaction between NHI group and noncontrolling interest holders, net (5,370) Other net change in noncontrolling interests 22,570 Balance at end of year 110,120		
Balance at end of year 447,808 Common stock held in treasury (118,798) Balance at beginning of year (58,835) Repurchases of common stock 0 Common stock issued to employees 33,955 Balance at end of year (143,678) Total NHI shareholders' equity 3,470,879 Noncontrolling Interests 98,324 Cash dividends (10,680) Net income attributable to noncontrolling interests 6,519 Net change in accumulated other comprehensive income (loss) attributable to noncontrolling interests (1,243) Transaction between NHI group and noncontrolling interest holders, net (5,370) Other net change in noncontrolling interests 22,570 Balance at end of year 110,120		
Common stock held in treasury (118,798) Balance at beginning of year (118,798) Repurchases of common stock (58,835) Sale of common stock issued to employees 33,955 Balance at end of year (143,678) Total NHI shareholders' equity 3,470,879 Noncontrolling Interests 98,324 Cash dividends (10,680) Net income attributable to noncontrolling interests 6,519 Net change in accumulated other comprehensive income (loss) attributable to noncontrolling interests (1,243) Transaction between NHI group and noncontrolling interest holders, net (5,370) Other net change in noncontrolling interests 22,570 Balance at end of year 110,120	•	
Balance at beginning of year(118,798)Repurchases of common stock(58,835)Sale of common stock0Common stock issued to employees33,955Balance at end of year(143,678)Total NHI shareholders' equity3,470,879Noncontrolling Interests98,324Cash dividends(10,680)Net income attributable to noncontrolling interests6,519Net change in accumulated other comprehensive income (loss) attributable to noncontrolling interests(1,243)Transaction between NHI group and noncontrolling interest holders, net(5,370)Other net change in noncontrolling interests22,570Balance at end of year110,120		117,000
Repurchases of common stock (58,835) Sale of common stock 0 0 Common stock issued to employees 33,955 Balance at end of year (143,678) Total NHI shareholders' equity Balance at end of year 3,470,879 Noncontrolling Interests Balance at beginning of year 98,324 Cash dividends (10,680) Net income attributable to noncontrolling interests Cumulative translation adjustments (1,243) Transaction between NHI group and noncontrolling interest holders, net (1,243) Other net change in noncontrolling interests (22,570) Balance at end of year 1110,120	·	(118 798)
Sale of common stock0Common stock issued to employees33,955Balance at end of year(143,678)Total NHI shareholders' equity3,470,879Balance at end of year3,470,879Noncontrolling Interests98,324Cash dividends(10,680)Net income attributable to noncontrolling interests6,519Net change in accumulated other comprehensive income (loss) attributable to noncontrolling interests(1,243)Cumulative translation adjustments(1,243)Transaction between NHI group and noncontrolling interest holders, net(5,370)Other net change in noncontrolling interests22,570Balance at end of year110,120		
Common stock issued to employees33,955Balance at end of year(143,678)Total NHI shareholders' equity3,470,879Balance at end of year3,470,879Noncontrolling Interests98,324Cash dividends(10,680)Net income attributable to noncontrolling interests6,519Net change in accumulated other comprehensive income (loss) attributable to noncontrolling interests(1,243)Cumulative translation adjustments(1,243)Transaction between NHI group and noncontrolling interest holders, net(5,370)Other net change in noncontrolling interests22,570Balance at end of year110,120	*	
Balance at end of year		_
Total NHI shareholders' equity Balance at end of year	* *	
Balance at end of year		(143,076)
Noncontrolling Interests Balance at beginning of year	· ·	3 470 879
Balance at beginning of year	·	3,470,677
Cash dividends(10,680)Net income attributable to noncontrolling interests6,519Net change in accumulated other comprehensive income (loss) attributable to noncontrolling interests(1,243)Cumulative translation adjustments(5,370)Other net change in noncontrolling interests22,570Balance at end of year110,120		08 324
Net income attributable to noncontrolling interests 6,519 Net change in accumulated other comprehensive income (loss) attributable to noncontrolling interests (1,243) Cumulative translation adjustments (5,370) Other net change in noncontrolling interests 22,570 Balance at end of year 110,120		
Net change in accumulated other comprehensive income (loss) attributable to noncontrolling interests Cumulative translation adjustments		
Cumulative translation adjustments(1,243)Transaction between NHI group and noncontrolling interest holders, net(5,370)Other net change in noncontrolling interests22,570Balance at end of year110,120		0,319
Other net change in noncontrolling interests 22,570 Balance at end of year 110,120		(1,243)
Other net change in noncontrolling interests 22,570 Balance at end of year 110,120	Transaction between NHI group and noncontrolling interest holders, net	(5,370)
Balance at end of year		22,570
	Total equity balance at end of year	3,580,999

[Translation] Independent Auditor's Report

May 15, 2025

The Board of Directors Nomura Holdings, Inc.

Ernst & Young ShinNihon LLC Tokyo, Japan

Toyohiro Fukata Designated Engagement Partner Certified Public Accountant

Shinichi Hayashi Designated Engagement Partner Certified Public Accountant

Mitsuhiro Nagao Designated Engagement Partner Certified Public Accountant

Toshiro Kuwata
Designated Engagement Partner
Certified Public Accountant

Opinion

Pursuant to Article 444, paragraph 4 of the Companies Act, we have audited the accompanying consolidated financial statements, which comprise the consolidated balance sheet, the consolidated statement of income and changes in equity and notes to the consolidated financial statements of Nomura Holdings, Inc. and its consolidated subsidiaries (the Group) applicable to the fiscal year from April 1, 2024 to March 31, 2025.

In our opinion, the accompanying consolidated financial statements present fairly, in all material respects, the consolidated financial position and results of operations of the Group applicable to the fiscal year ended March 31, 2025, in accordance with accounting principles generally accepted in the United States of America with certain disclosure items omitted pursuant to the same provisions in the second sentence of Article 120, section 1 of the Ordinance on Accounting of Companies, as applied to Article 120-3, section 3.

Basis for Opinion

We conducted our audit in accordance with auditing standards generally accepted in Japan. Our responsibilities under those standards are further described in the Auditor's Responsibilities for the Audit of the Consolidated Financial Statements section of our report. We are independent of the Group in accordance with the ethical requirements that are relevant to our audit of the consolidated financial statements in Japan, and we have fulfilled our other ethical responsibilities in accordance with these requirements. We believe that the audit evidence we have obtained is sufficient and appropriate to provide a basis for our opinion.

Other Information

The other information comprises the information included in the Group's business report and its supplementary schedules. Management is responsible for preparation and disclosure of the other information. The Audit Committee is responsible for overseeing the Group's reporting process of the other information.

Our opinion on the consolidated financial statements does not cover the other information and we do not express any form of assurance conclusion thereon.

In connection with our audit of the consolidated financial statements, our responsibility is to read the other information and, in doing so, consider whether the other information is materially inconsistent with the consolidated financial statements or our knowledge obtained in the audit or otherwise appears to be materially misstated.

If, based on the work we have performed, we conclude that there is a material misstatement of this other

information, we are required to report that fact.

We have nothing to report in this regard.

Responsibilities of Management and the Audit Committee for the Consolidated Financial Statements

Management is responsible for the preparation and fair presentation of these consolidated financial statements in accordance with accounting principles generally accepted in the United States of America with certain disclosure items omitted pursuant to the same provisions in the second sentence of Article 120, section 1 of the Ordinance on Accounting of Companies, as applied to Article 120-3, section 3, and for such internal control as management determines is necessary to enable the preparation of consolidated financial statements that are free from material misstatement, whether due to fraud or error.

In preparing the consolidated financial statements, management is responsible for assessing the Group's ability to continue as a going concern and disclosing, as required by accounting principles generally accepted in the United States of America with certain disclosure items omitted pursuant to the same provisions in the second sentence of Article 120, section 1 of the Ordinance on Accounting of Companies, as applied to Article 120-3, section 3, matters related to going concern.

The Audit Committee is responsible for overseeing the Group's financial reporting process.

Auditor's Responsibilities for the Audit of the Consolidated Financial Statements

Our objectives are to obtain reasonable assurance about whether the consolidated financial statements as a whole are free from material misstatement, whether due to fraud or error, and to issue an auditor's report that includes our opinion. Misstatements can arise from fraud or error and are considered material if, individually or in the aggregate, they could reasonably be expected to influence the economic decisions of users taken on the basis of these consolidated financial statements.

As part of an audit in accordance with auditing standards generally accepted in Japan, we exercise professional judgment and maintain professional skepticism throughout the audit. We also:

- Identify and assess the risks of material misstatement of the consolidated financial statements, whether due to fraud or error, design and perform audit procedures responsive to those risks, and obtain audit evidence that is sufficient and appropriate to provide a basis for our opinion.
- Consider internal control relevant to the audit in order to design audit procedures that are appropriate in the circumstances for our risk assessments, while the purpose of the audit of the consolidated financial statements is not expressing an opinion on the effectiveness of the Group's internal control.
- Evaluate the appropriateness of accounting policies used and the reasonableness of accounting estimates and related disclosures made by management.
- Conclude on the appropriateness of management's use of the going concern basis of accounting and, based on the audit evidence obtained, whether a material uncertainty exists related to events or conditions that may cast significant doubt on the Group's ability to continue as a going concern. If we conclude that a material uncertainty exists, we are required to draw attention in our auditor's report to the related disclosures in the consolidated financial statements or, if such disclosures are inadequate, to modify our opinion. Our conclusions are based on the audit evidence obtained up to the date of our auditor's report. However, future events or conditions may cause the Group to cease to continue as a going concern.
- Evaluate the overall presentation, structure and content of the consolidated financial statements, including the disclosures, and whether the consolidated financial statements represent the underlying transactions and events in a manner that achieves fair presentation in accordance with accounting principles generally accepted in the United States of America with certain disclosure items omitted pursuant to the same provisions in the second sentence of Article 120, section 1 of the Ordinance on Accounting of Companies, as applied to Article 120-3, section 3.
- Plan and perform the group audit to obtain sufficient appropriate audit evidence regarding the financial information of the entities or business units within the Group as a basis for forming an opinion on the consolidated financial statements. We are responsible for the direction, supervision and review of the group audit. We remain solely responsible for our audit opinion.

We communicate with the Audit Committee regarding, among other matters, the planned scope and timing of the audit and significant audit findings, including any significant deficiencies in internal control that we identify during our audit.

We also provide the Audit Committee with a statement that we have complied with the ethical requirements regarding independence that are relevant to our audit of the consolidated financial statements in Japan, and to communicate with them all relationships and other matters that may reasonably be thought to bear on our independence, and where applicable, actions taken to eliminate threats or safeguards applied to reduce threats to an acceptable level.

Interest Required to Be Disclosed by the Certified Public Accountants Act of Japan

Our firm and its designated engagement partners do not have any interest in the Group which is required to be disclosed pursuant to the provisions of the Certified Public Accountants Act of Japan.

(Note)

This is an English translation of the Japanese language Independent Auditor's Report issued by Ernst & Young ShinNihon LLC in connection with the audit of the consolidated financial statements of the Group, prepared in Japanese, for the year ended March 31, 2025. Ernst & Young ShinNihon LLC has not audited the English language version of the financial statements for the above-mentioned year.

Report of the Audit Committee on the Consolidated Financial Statements

REPORT ON THE CONSOLIDATED FINANCIAL STATEMENTS

The Audit Committee of Nomura Holdings, Inc. (the "Company") audited the Company's consolidated financial statements (the consolidated balance sheet, the consolidated statement of income, the consolidated statement of changes in equity and the notes to the consolidated financial statements) applicable to the 121st fiscal year (from April 1, 2024 to March 31, 2025). We hereby report the method, content and results of the audit as follows:

1. METHOD AND DETAILS OF THE AUDIT

Based on the auditing principles and assignment of duties, etc. determined by the Audit Committee, the Audit Committee received reports from the Executive Officers, etc. of the Company regarding the consolidated financial statements, and asked for the explanations as necessary. In addition, we have monitored and verified whether the Accounting Auditor maintained its independent position and implemented appropriate audits, received reports from Accounting Auditor regarding the status of the performance of its duties, and, whenever necessary, asked for explanations. Furthermore, we have received confirmation from the Accounting Auditor that the "Structure for Ensuring Appropriate Operation" (matters set forth in the items prescribed in Article 131 of the Ordinance for Company Calculation) is organized in accordance with the "Quality Control Standards for Audits" (Business Accounting Council, November 16, 2021), etc., and when necessary, asked for explanations. Regarding key audit matters, we have consulted with Ernst & Young ShinNihon LLC, received reports on the status of the audit implementation, and, when necessary, asked for explanations.

Based on the above methods, we have examined the consolidated financial statements for this fiscal year.

2. RESULT OF THE AUDIT

We have found that both the method and results of the audit by Ernst & Young ShinNihon LLC, the Company's Accounting Auditor, are appropriate.

May 15, 2025

THE AUDIT COMMITTEE OF NOMURA HOLDINGS, INC.

Masahiro Ishizuka, Chairman of the Audit Committee

Victor Chu, Member of the Audit Committee

Shoji Ogawa, Member of the Audit Committee

Note: Masahiro Ishizuka and Victor Chu are Outside Directors as provided for in Article 2, Item 15 and Article 400, Paragraph 3 of the Companies Act.

Balance Sheet (As of March 31, 2025)

Balance Sheet (As of March 31, 2025)	(M:11: f)
ASSETS	(Millions of yen)
Current Assets:	5,501,732
Cash and time deposits	149,655
Short-term loans receivable	5,073,550
Accounts receivable	3,339
Others	275,187
Fixed Assets:	5,580,713
Tangible fixed assets:	35,808
Buildings	6,005
Furniture & fixtures	9,208
Land	0
Construction in progress	20,595
Intangible assets:	76,170
Software	76,169
Others	0
Investments and others:	5,468,736
Investment securities	103,586
Investments in subsidiaries and affiliates (at cost)	2,493,762
Other securities of subsidiaries and affiliates	50,819
Long-term loans receivable from subsidiaries and affiliates	2,714,583
Long-term guarantee deposits	21,223
Deferred tax assets	67,034
Others	17,752
Allowance for doubtful accounts	(23)
Total assets	11,082,445
	11,062,443
LIABILITIES	2 = 1 = 12 <
Current Liabilities:	3,747,126
Short-term borrowings	2,919,110
Bond due within one year	550,231
Collaterals received	87,275
Accrued income taxes	6,723
Accrued bonuses	77,246
Others	106,542
Long-term Liabilities:	4,759,308
Bonds payable	2,684,987
Long-term borrowings	1,935,078
Others	139,243
Total liabilities	8,506,434
NET ASSETS	
Shareholders' equity:	2,641,161
Common stock	594,493
Additional paid-in capital:	559,676
Capital reserves	559,676
Retained earnings:	1,630,474
Retained earnings reserve	81,858
Other retained earnings	1,548,616
Retained earnings carried forward	1,548,616
Treasury stock	(143,482)
Valuation and translation adjustments:	(65,452)
Net unrealized gain on investments	29,008
Deferred gains or loss on hedges	(94,461)
Stock acquisition rights	303
Total net assets	2,576,011
Total liabilities and net assets	11,082,445
	11,002,173

Statement of Income (April 1, 2024 — March 31, 2025)

Operating revenue 665.643 Property and equipment fee revenue 110.475 Rent revenue 27.627 Royalty on trademark 53.505 Dividend from subsidiaries and affiliates 175.396 Interest income from loans to subsidiaries and affiliates 274.818 Others 23.823 Operating expenses 538.600 Compensation and benefits 66.935 Occupancy and equipment costs 39.387 Data processing and office supplies 85,192 Depreciation and amortization 29.310 Taxes 3006 Others 8,776 Interest expenses 30.994 Operating income 127.043 Non-operating income 18,346 Non-operating expenses 4,711 Ordinary income 140.679 Extraordinary income 16.73 Gain on sales of investment securities 93 Gain on sales of investment securities 93 Loss on sales of investment securities 35 Loss on sales of investment securities 35 <th>Statement of filcome (April 1, 2024 — March 31, 2023)</th> <th>(Millions of yen)</th>	Statement of filcome (April 1, 2024 — March 31, 2023)	(Millions of yen)
Rent revenue 27,627 Royalty on trademark 53,505 Dividend from subsidiaries and affiliates 175,396 Interest income from loans to subsidiaries and affiliates 274,818 Others 23,823 Operating expenses 538,600 Compensation and benefits 66,935 Occupancy and equipment costs 39,387 Data processing and office supplies 85,192 Depreciation and amortization 29,310 Taxes 3,006 Others 8,776 Interest expenses 30,594 Operating income 127,043 Non-operating expenses 4,711 Ordinary income 140,679 Extraordinary income 1,673 Extraordinary income 1,673 Gain on sales of investment securities 93 Gain on sales of investment securities 93 Loss on sales of investment securities 35 Loss on sales of investment securities 35 Loss on devaluation of investment securities 36 Loss on sales of subsidiaries and affiliates	Operating revenue	
Rent revenue 27,627 Royalty on trademark 53,505 Dividend from subsidiaries and affiliates 175,396 Interest income from loans to subsidiaries and affiliates 274,818 Others 23,823 Operating expenses 538,600 Compensation and benefits 66,935 Occupancy and equipment costs 39,387 Data processing and office supplies 85,192 Depreciation and amortization 29,310 Taxes 3,006 Others 8,776 Interest expenses 30,594 Operating income 127,043 Non-operating expenses 4,711 Ordinary income 140,679 Extraordinary income 1,673 Extraordinary income 1,673 Gain on sales of investment securities 93 Gain on sales of investment securities 93 Loss on sales of investment securities 35 Loss on sales of investment securities 35 Loss on devaluation of investment securities 36 Loss on sales of subsidiaries and affiliates	Property and equipment fee revenue	110,475
Dividend from subsidiaries and affiliates 175,396 Interest income from loans to subsidiaries and affiliates 274,818 Others 23,823 Operating expenses 538,600 Compensation and benefits 66,935 Occupancy and equipment costs 39,387 Data processing and office supplies 85,192 Depreciation and amortization 29,310 Taxes 3,006 Others 8,776 Interest expenses 305,994 Operating income 127,043 Non-operating income 140,679 Extraordinary income 1,673 Gain on sales of investment securities 93 Gain on reversal of subscription rights to shares 93 Gain on reversal of subscription rights to shares 96 Extraordinary losses 4,980 Loss on sales of fixed assets 69 Extraordinary losses 3,032 Loss on sales of investment securities 3,032 Loss on sales of investment securities 3,032 Loss on sales of of subsidiaries and affiliates 3,032 <tr< td=""><td></td><td></td></tr<>		
Dividend from subsidiaries and affiliates 175,396 Interest income from loans to subsidiaries and affiliates 274,818 Others 23,823 Operating expenses 538,600 Compensation and benefits 66,935 Occupancy and equipment costs 39,387 Data processing and office supplies 85,192 Depreciation and amortization 29,310 Taxes 3,006 Others 8,776 Interest expenses 305,994 Operating income 127,043 Non-operating income 140,679 Extraordinary income 1,673 Gain on sales of investment securities 93 Gain on reversal of subscription rights to shares 93 Gain on reversal of subscription rights to shares 96 Extraordinary losses 4,980 Loss on sales of fixed assets 69 Extraordinary losses 3,032 Loss on sales of investment securities 3,032 Loss on sales of investment securities 3,032 Loss on sales of of subsidiaries and affiliates 3,032 <tr< td=""><td>Royalty on trademark</td><td>53,505</td></tr<>	Royalty on trademark	53,505
Others 23,823 Operating expenses 538,600 Compensation and benefits 66,935 Occupancy and equipment costs 39,387 Data processing and office supplies 85,192 Depreciation and amortization 29,310 Taxes 3,006 Others 8,776 Interest expenses 305,994 Operating income 127,043 Non-operating income 140,679 Extraordinary income 1,673 Gain on sales of investment securities 1,511 Gain on sales of investment securities 93 Gain on sales of investment securities 93 Loss on sales of investment securities 35 Loss on sales of investment securities 35 Loss on sales of investment securities 30,02 Loss on sales of investment securities 30,02 Loss on sales of investment securities 30,02 Loss on sales of investment securities 590 Loss on sales and retirement of fixed assets 590 Income before income taxes 137,372 Income	Dividend from subsidiaries and affiliates	175,396
Operating expenses 538,600 Compensation and benefits 66,935 Occupancy and equipment costs 39,387 Data processing and office supplies 85,192 Depreciation and amortization 29,310 Taxes 3,006 Others 8,776 Interest expenses 305,994 Operating income 127,043 Non-operating income 18,346 Non-operating expenses 4,711 Ordinary income 1,673 Extraordinary income 1,673 Gain on sales of investment securities 93 Gain on reversal of subscription rights to shares 99 Extraordinary losses 4,980 Loss on sales of investment securities 35 Loss on devaluation of investment securities 30,32 Loss on devaluation of stocks of subsidiaries and affiliates 3,032 Loss on ales of vibusidiaries and affiliates 5,90 Loss on sales and retirement of fixed assets 5,90 Income before income taxes 5,90 Income taxes - current 9,124 In	Interest income from loans to subsidiaries and affiliates	274,818
Compensation and benefits 66,935 Occupancy and equipment costs 39,387 Data processing and office supplies 85,192 Depreciation and amortization 29,310 Taxes 3,006 Others 8,776 Interest expenses 305,994 Operating income 127,043 Non-operating income 18,346 Non-operating expenses 4,711 Ordinary income 1,673 Gain on sales of investment securities 1,511 Gain on reversal of subscription rights to shares 93 Gain on sales of fixed assets 69 Extraordinary losses 4,980 Loss on sales of investment securities 35 Loss on devaluation of investment securities 30,32 Loss on sales of investment securities 3,032 Loss on sales of subsidiaries and affiliates 3,032 Loss on sales and retirement of fixed assets 590 Income before income taxes 137,372 Income taxes - current 9,124 Income taxes - deferred (4,428)	Others	23,823
Occupancy and equipment costs 39,387 Data processing and office supplies 85,192 Depreciation and amortization 29,310 Taxes 3,006 Others 8,776 Interest expenses 305,994 Operating income 127,043 Non-operating income 18,346 Non-operating expenses 4,711 Ordinary income 140,679 Extraordinary income 1,511 Gain on sales of investment securities 1,511 Gain on reversal of subscription rights to shares 93 Gain on sales of fixed assets 69 Extraordinary losses 4,980 Loss on sales of investment securities 35 Loss on sales of investment securities 190 Loss on sales of subsidiaries and affiliates 3,032 Loss on sales of subsidiaries and affiliates 3,032 Loss on sales and retirement of fixed assets 590 Income before income taxes 137,372 Income taxes - deferred (4,428)	Operating expenses	538,600
Data processing and office supplies 85,192 Depreciation and amortization 29,310 Taxes 3,006 Others 8,776 Interest expenses 305,994 Operating income 127,043 Non-operating income 18,346 Non-operating expenses 4,711 Ordinary income 140,679 Extraordinary income 1,673 Gain on sales of investment securities 1,511 Gain on reversal of subscription rights to shares 93 Gain on sales of fixed assets 69 Extraordinary losses 4,980 Loss on sales of investment securities 35 Loss on sales of investment securities 35 Loss on sales of investment securities 30 Loss on sales of subsidiaries and affiliates 3,032 Loss on sales of subsidiaries and affiliates 3,032 Loss on sales and retirement of fixed assets 590 Income before income taxes 137,372 Income taxes - current 9,124 Income taxes - deferred (4,428)	Compensation and benefits	66,935
Depreciation and amortization 29,310 Taxes 3,006 Others 8,776 Interest expenses 305,994 Operating income 127,043 Non-operating income 18,346 Non-operating expenses 4,711 Ordinary income 140,679 Extraordinary income 1,673 Gain on sales of investment securities 1,511 Gain on reversal of subscription rights to shares 93 Gain on sales of fixed assets 69 Extraordinary losses 4,980 Loss on sales of investment securities 35 Loss on sales of investment securities 3032 Loss on sales of subsidiaries and affiliates 3,032 Loss on sales of subsidiaries and affiliates 3,032 Loss on sales and retirement of fixed assets 590 Income before income taxes 137,372 Income taxes - current 9,124 Income taxes - deferred (4,428)	Occupancy and equipment costs	39,387
Taxes 3,006 Others 8,776 Interest expenses 305,994 Operating income 127,043 Non-operating income 18,346 Non-operating expenses 4,711 Ordinary income 140,679 Extraordinary income 1,673 Gain on sales of investment securities 93 Gain on reversal of subscription rights to shares 93 Gain on sales of fixed assets 69 Extraordinary losses 4,980 Loss on sales of investment securities 35 Loss on sales of investment securities 190 Loss on sales of subsidiaries and affiliates 3,032 Loss on sales and retirement of fixed assets 590 Income before income taxes 137,372 Income taxes - current 9,124 Income taxes - deferred (4,428)	Data processing and office supplies	85,192
Others 8,776 Interest expenses 305,994 Operating income 127,043 Non-operating income 18,346 Non-operating expenses 4,711 Ordinary income 140,679 Extraordinary income 1,673 Gain on sales of investment securities 93 Gain on reversal of subscription rights to shares 93 Gain on sales of fixed assets 69 Extraordinary losses 4,980 Loss on sales of investment securities 35 Loss on devaluation of investment securities 190 Loss on sales of subsidiaries and affiliates 3,032 Loss on sales and retirement of fixed assets 590 Income before income taxes 137,372 Income taxes - current 9,124 Income taxes - deferred (4,428)	Depreciation and amortization	29,310
Interest expenses 305,994 Operating income 127,043 Non-operating income 18,346 Non-operating expenses 4,711 Ordinary income 140,679 Extraordinary income 1,673 Gain on sales of investment securities 93 Gain on reversal of subscription rights to shares 99 Extraordinary losses 4,980 Loss on sales of fixed assets 35 Loss on sales of investment securities 35 Loss on sales of investment securities 3032 Loss on sales of subsidiaries and affiliates 3,032 Loss on sales and retirement of fixed assets 590 Income before income taxes 137,372 Income taxes - current 9,124 Income taxes - deferred (4,428)	Taxes	3,006
Operating income 127,043 Non-operating income 18,346 Non-operating expenses 4,711 Ordinary income 140,679 Extraordinary income 1,673 Gain on sales of investment securities 1,511 Gain on reversal of subscription rights to shares 93 Gain on sales of fixed assets 69 Extraordinary losses 4,980 Loss on sales of investment securities 35 Loss on devaluation of investment securities 190 Loss on ales of subsidiaries and affiliates 3,032 Loss on devaluation of stocks of subsidiaries and affiliates 1,132 Loss on sales and retirement of fixed assets 590 Income before income taxes 137,372 Income taxes - current 9,124 Income taxes - deferred (4,428)	Others	8,776
Non-operating income 18,346 Non-operating expenses 4,711 Ordinary income 140,679 Extraordinary income 1,673 Gain on sales of investment securities 93 Gain on reversal of subscription rights to shares 93 Gain on sales of fixed assets 69 Extraordinary losses 4,980 Loss on sales of investment securities 35 Loss on devaluation of investment securities 190 Loss on sales of subsidiaries and affiliates 3,032 Loss on devaluation of stocks of subsidiaries and affiliates 1,132 Loss on sales and retirement of fixed assets 590 Income before income taxes 137,372 Income taxes - current 9,124 Income taxes - deferred (4,428)	Interest expenses	305,994
Non-operating expenses 4,711 Ordinary income 140,679 Extraordinary income 1,673 Gain on sales of investment securities 1,511 Gain on reversal of subscription rights to shares 93 Gain on sales of fixed assets 69 Extraordinary losses 4,980 Loss on sales of investment securities 35 Loss on devaluation of investment securities 190 Loss on sales of subsidiaries and affiliates 3,032 Loss on devaluation of stocks of subsidiaries and affiliates 1,132 Loss on sales and retirement of fixed assets 590 Income before income taxes 137,372 Income taxes - current 9,124 Income taxes - deferred (4,428)	Operating income	127,043
Ordinary income 140,679 Extraordinary income 1,673 Gain on sales of investment securities 1,511 Gain on reversal of subscription rights to shares 93 Gain on sales of fixed assets 69 Extraordinary losses 4,980 Loss on sales of investment securities 35 Loss on devaluation of investment securities 190 Loss on sales of subsidiaries and affiliates 3,032 Loss on devaluation of stocks of subsidiaries and affiliates 1,132 Loss on sales and retirement of fixed assets 590 Income before income taxes 137,372 Income taxes - current 9,124 Income taxes - deferred (4,428)	Non-operating income	18,346
Extraordinary income1,673Gain on sales of investment securities1,511Gain on reversal of subscription rights to shares93Gain on sales of fixed assets69Extraordinary losses4,980Loss on sales of investment securities35Loss on devaluation of investment securities190Loss on sales of subsidiaries and affiliates3,032Loss on devaluation of stocks of subsidiaries and affiliates1,132Loss on sales and retirement of fixed assets590Income before income taxes137,372Income taxes - current9,124Income taxes - deferred(4,428)	Non-operating expenses	4,711
Gain on sales of investment securities1,511Gain on reversal of subscription rights to shares93Gain on sales of fixed assets69Extraordinary losses4,980Loss on sales of investment securities35Loss on devaluation of investment securities190Loss on sales of subsidiaries and affiliates3,032Loss on devaluation of stocks of subsidiaries and affiliates1,132Loss on sales and retirement of fixed assets590Income before income taxes137,372Income taxes - current9,124Income taxes - deferred(4,428)	Ordinary income	140,679
Gain on reversal of subscription rights to shares93Gain on sales of fixed assets69Extraordinary losses4,980Loss on sales of investment securities35Loss on devaluation of investment securities190Loss on sales of subsidiaries and affiliates3,032Loss on devaluation of stocks of subsidiaries and affiliates1,132Loss on sales and retirement of fixed assets590Income before income taxes137,372Income taxes - current9,124Income taxes - deferred(4,428)	Extraordinary income	1,673
Gain on sales of fixed assets69Extraordinary losses4,980Loss on sales of investment securities35Loss on devaluation of investment securities190Loss on sales of subsidiaries and affiliates3,032Loss on devaluation of stocks of subsidiaries and affiliates1,132Loss on sales and retirement of fixed assets590Income before income taxes137,372Income taxes - current9,124Income taxes - deferred(4,428)	Gain on sales of investment securities	1,511
Extraordinary losses4,980Loss on sales of investment securities35Loss on devaluation of investment securities190Loss on sales of subsidiaries and affiliates3,032Loss on devaluation of stocks of subsidiaries and affiliates1,132Loss on sales and retirement of fixed assets590Income before income taxes137,372Income taxes - current9,124Income taxes - deferred(4,428)	Gain on reversal of subscription rights to shares	93
Loss on sales of investment securities35Loss on devaluation of investment securities190Loss on sales of subsidiaries and affiliates3,032Loss on devaluation of stocks of subsidiaries and affiliates1,132Loss on sales and retirement of fixed assets590Income before income taxes137,372Income taxes - current9,124Income taxes - deferred(4,428)	Gain on sales of fixed assets	69
Loss on devaluation of investment securities190Loss on sales of subsidiaries and affiliates3,032Loss on devaluation of stocks of subsidiaries and affiliates1,132Loss on sales and retirement of fixed assets590Income before income taxes137,372Income taxes - current9,124Income taxes - deferred(4,428)	Extraordinary losses	4,980
Loss on sales of subsidiaries and affiliates3,032Loss on devaluation of stocks of subsidiaries and affiliates1,132Loss on sales and retirement of fixed assets590Income before income taxes137,372Income taxes - current9,124Income taxes - deferred(4,428)	Loss on sales of investment securities	35
Loss on devaluation of stocks of subsidiaries and affiliates1,132Loss on sales and retirement of fixed assets590Income before income taxes137,372Income taxes - current9,124Income taxes - deferred(4,428)	Loss on devaluation of investment securities	190
Loss on sales and retirement of fixed assets590Income before income taxes137,372Income taxes - current9,124Income taxes - deferred(4,428)	Loss on sales of subsidiaries and affiliates	3,032
Income before income taxes 137,372 Income taxes - current 9,124 Income taxes - deferred (4,428)	Loss on devaluation of stocks of subsidiaries and affiliates	1,132
Income taxes - current 9,124 Income taxes - deferred (4,428)	Loss on sales and retirement of fixed assets	590
Income taxes - deferred	Income before income taxes	137,372
	Income taxes - current	9,124
Net income	Income taxes - deferred	(4,428)
	Net income	132,675

Statement of Changes in Net Assets (April 1, 2024 - March 31, 2025)

	(Millions of yen)
Shareholders' Equity	
Common stock	
Balance at beginning of the year	594,493
Balance at end of the year	594,493
Additional paid-in capital	
Capital reserve	
Balance at beginning of the year	559,676
Balance at end of the year	559,676
Total capital reserve	
Balance at beginning of the year	559,676
Balance at end of the year	559,676
Retained earnings	-
Retained earnings reserve	
Balance at beginning of the year	81,858
Balance at end of the year	81,858
Other retained earnings	
Retained earnings carried forward	
Balance at beginning of the year	1,537,390
Change in the year	
Cash dividends	(112,541
Net Income	132,675
Disposal of treasury stock	(8,908
Total change in the year	11,226
Balance at end of the year	1,548,616
Total retained earnings	
Balance at beginning of the year	1,619,248
Change in the year	
Cash dividends	(112,541
Net Income	132,675
Disposal of treasury stock	(8,908
Total change in the year	11,226
Balance at end of the year	1,630,474
Treasury stock	
Balance at beginning of the year	(118,431
Change in the year	
Purchases of treasury stock	(59,006
Disposal of treasury stock	33,955
Total change in the year	(25,051
Balance at end of the year	(143,482

	(Millions of yen)
Total shareholders' equity	
Balance at beginning of the year	2,654,986
Change in the year	
Cash dividends	(112,541)
Net Income	132,675
Purchases of treasury stock	(59,006)
Disposal of treasury stock	25,047
Total change in the year	(13,825)
Balance at end of the year	2,641,161
Valuation and translation adjustments	
Net unrealized gain on investments	
Balance at beginning of the year	28,803
Change in the year	
Other-net	205
Total change in the year	205
Balance at end of the year	29,008
Deferred gains or loss on hedges	
Balance at beginning of the year	(143,162)
Change in the year	, ,
Other-net	48,701
Total change in the year	48,701
Balance at end of the year	(94,461)
Total valuation and translation adjustments	, , ,
Balance at beginning of the year	(114,359)
Change in the year	, ,
Other-net	48,907
Total change in the year	48,907
Balance at end of the year	(65,452)
Stock acquisition rights	(, -)
Balance at beginning of the year	270
Change in the year	270
Other-net	33
Total change in the year	33
Balance at end of the year	303
Total net assets	
	2,540,897
Balance at beginning of the year	2,540,677
Cash dividends	(112.541)
Net Income	(112,541)
	132,675
Purchases of treasury stock	(59,006)
Disposal of treasury stock	25,047
Other-net	48,939
Total change in the year	35,114
Balance at end of the year	2,576,011

[Translation] Independent Auditor's Report

May 15, 2025

The Board of Directors Nomura Holdings, Inc.

Ernst & Young ShinNihon LLC Tokyo, Japan

Toyohiro Fukata Designated Engagement Partner Certified Public Accountant

Shinichi Hayashi Designated Engagement Partner Certified Public Accountant

Mitsuhiro Nagao Designated Engagement Partner Certified Public Accountant

Toshiro Kuwata
Designated Engagement Partner
Certified Public Accountant

Opinion

Pursuant to Article 436, Section 2, Paragraph 1 of the Companies Act, we have audited the accompanying financial statements, which comprise the balance sheet, the statement of income and changes in net assets, the notes to the financial statements and the related supplementary schedules of Nomura Holdings, Inc. (the Company) applicable to the 121st fiscal year from April 1, 2024 to March 31, 2025.

In our opinion, the accompanying financial statements and the related supplementary schedules referred above present fairly, in all material respects, the financial position and results of operations of the Company applicable to the fiscal year ended March 31, 2025, in accordance with accounting principles generally accepted in Japan.

Basis for Opinion

We conducted our audit in accordance with auditing standards generally accepted in Japan. Our responsibilities under those standards are further described in the Auditor's Responsibilities for the Audit of the Financial Statements section of our report. We are independent of the Company in accordance with the ethical requirements that are relevant to our audit of the financial statements in Japan, and we have fulfilled our other ethical responsibilities in accordance with these requirements. We believe that the audit evidence we have obtained is sufficient and appropriate to provide a basis for our opinion.

Other Information

The other information comprises the information included in the Company's business report and its supplementary schedules. Management is responsible for preparation and disclosure of the other information. The Audit Committee is responsible for overseeing the Company's reporting process of the other information.

Our opinion on the financial statements does not cover the other information and we do not express any form of assurance conclusion thereon.

In connection with our audit of the financial statements, our responsibility is to read the other information and, in doing so, consider whether the other information is materially inconsistent with the financial statements or our knowledge obtained in the audit or otherwise appears to be materially misstated.

If, based on the work we have performed, we conclude that there is a material misstatement of this other information, we are required to report that fact.

We have nothing to report in this regard.

Responsibilities of Management and the Audit Committee for the Financial Statements

Management is responsible for the preparation and fair presentation of these financial statements in accordance with accounting principles generally accepted in Japan, and for such internal control as management determines is necessary to enable the preparation of financial statements that are free from material misstatement, whether due to fraud or error.

In preparing the financial statements, management is responsible for assessing the Company's ability to continue as a going concern and disclosing, as required by accounting principles generally accepted in Japan, matters related to going concern.

The Audit Committee is responsible for overseeing the Company's financial reporting process.

Auditor's Responsibilities for the Audit of the Financial Statements

Our objectives are to obtain reasonable assurance about whether the financial statements as a whole are free from material misstatement, whether due to fraud or error, and to issue an auditor's report that includes our opinion. Misstatements can arise from fraud or error and are considered material if, individually or in the aggregate, they could reasonably be expected to influence the economic decisions of users taken on the basis of these financial statements.

As part of an audit in accordance with auditing standards generally accepted in Japan, we exercise professional judgment and maintain professional skepticism throughout the audit. We also:

- Identify and assess the risks of material misstatement of the financial statements, whether due to fraud or error, design and perform audit procedures responsive to those risks, and obtain audit evidence that is sufficient and appropriate to provide a basis for our opinion.
- Consider internal control relevant to the audit in order to design audit procedures that are appropriate in the circumstances for our risk assessments, while the purpose of the audit of the financial statements is not expressing an opinion on the effectiveness of the Company's internal control.
- Evaluate the appropriateness of accounting policies used and the reasonableness of accounting estimates and related disclosures made by management.
- Conclude on the appropriateness of management's use of the going concern basis of accounting and, based on the audit evidence obtained, whether a material uncertainty exists related to events or conditions that may cast significant doubt on the Company's ability to continue as a going concern. If we conclude that a material uncertainty exists, we are required to draw attention in our auditor's report to the related disclosures in the financial statements or, if such disclosures are inadequate, to modify our opinion. Our conclusions are based on the audit evidence obtained up to the date of our auditor's report. However, future events or conditions may cause the Company to cease to continue as a going concern.
- Evaluate the overall presentation, structure and content of the financial statements, including the disclosures, and whether the financial statements represent the underlying transactions and events in a manner that achieves fair presentation in accordance with accounting principles generally accepted in Japan.
- Plan and perform the audit to obtain sufficient and appropriate audit evidence regarding the financial information of the components within the Company as a basis for forming an opinion on the financial statements. We are responsible for the direction, supervision and review of the audit of the financial information of the components. We remain solely responsible for our audit opinion.

We communicate with the Audit Committee regarding, among other matters, the planned scope and timing of the audit and significant audit findings, including any significant deficiencies in internal control that we identify during our audit.

We also provide the Audit Committee with a statement that we have complied with the ethical requirements regarding independence that are relevant to our audit of the financial statements in Japan, and to communicate with them all relationships and other matters that may reasonably be thought to bear on our independence, and where applicable, actions taken to eliminate threats or safeguards applied to reduce threats to an acceptable level.

Interest Required to Be Disclosed by the Certified Public Accountants Act of Japan

Our firm and its designated engagement partners do not have any interest in the Company which is required to be disclosed pursuant to the provisions of the Certified Public Accountants Act of Japan.

(Note)

This is an English translation of the Japanese language Independent Auditor's Report issued by Ernst & Young ShinNihon LLC in connection with the audit of the financial statements of the Company, prepared in Japanese, for the year ended March 31, 2025. Ernst & Young ShinNihon LLC has not audited the English language version of the financial statements for the above-mentioned year.

REPORT OF THE AUDIT COMMITTEE

The Audit Committee of Nomura Holdings, Inc. (the "Company") audited the execution of duties by the Directors and Executive Officers of the Company during the 121st fiscal year (from April 1, 2024, to March 31, 2025). We hereby report the method, content, and results of the audit as follows.

1. METHOD AND DETAILS OF THE AUDIT

Based on the auditing principles and assignment of duties, etc. determined by the Audit Committee, with the cooperation of the Company's departments in charge of internal control, etc., the Audit Committee has investigated the procedure and details of the decision making at the important meetings, etc., reviewed important authorized documents and other material documents regarding business execution, investigated the performance of duties by the Directors, Executive Officers, Senior Managing Directors, and other significant employees, etc., and investigated the conditions of the businesses and assets of the Company.

With respect to the resolution of the Board of Directors regarding the internal control system as stipulated in Article 416, Paragraph 1, Items 1(ii) and (v) of the Companies Act and the internal control system maintained based on said resolution, we have received regular reports on the status of the establishment and maintenance of the system from the Directors, Executive Officers, Senior Managing Directors, and significant employees, etc., asked for explanations as necessary, and provided our opinions accordingly. In relation to internal control over financial reporting required under the Financial Instruments and Exchange Act, we have received reports from Executive Officers, etc. and Ernst & Young ShinNihon LLC regarding the assessment of such internal controls and status of the audit and asked for explanations as necessary.

With respect to subsidiaries, we have communicated and exchanged information with the subsidiaries' Directors, Senior Managing Directors, members of the Audit and Supervisory Committees, and corporate auditors, etc. and, when necessary, requested the subsidiaries to report on their business.

Furthermore, we have monitored and verified whether the Accounting Auditor maintained its independent position and implemented appropriate audits, received reports from the Accounting Auditor regarding the status of the performance of its duties, and, whenever necessary, asked for explanations. In addition, we have received confirmation from the Accounting Auditor that the "Structure for Ensuring Appropriate Operation" (matters set forth in the items prescribed in Article 131 of the Ordinance for Company Calculation) is organized in accordance with the "Quality Control Standards for Audits" (Business Accounting Council, November 16, 2021), etc. and, when necessary, asked for explanations. Regarding key audit matters, we have consulted with Ernst & Young ShinNihon LLC, received reports on the status of the audit implementation, and, when necessary, asked for explanations.

Based on the above methods, we have examined the business report and its supplementary schedules, financial statements (balance sheet, statement of income, statement of changes in net assets, and notes to the financial statements), and supplementary schedules for this fiscal year.

2. RESULT OF THE AUDIT

- (1) Result of the audit of the Business Report, etc.
 - 1. We have found that the business report and its supplementary schedules fairly present the status of the Company in conformity with the applicable laws and regulations and the Articles of Incorporation.
 - 2. In relation to the performance of the duties by the Directors and Executive Officers, we have found no misconduct or material facts that violate applicable laws, regulations, or the Articles of Incorporation.
 - 3. We have found that the content of the resolution of the Board of Directors regarding the internal control system is adequate. Moreover, we have no remarks on the content of the business report or the execution of duties by the Directors and Executive Officers regarding the internal control system maintained based on said resolution, including internal control over financial reporting required under the Financial Instruments and Exchange Act.

At Nomura Securities Co.,Ltd., a subsidiary of the Company, incidents have occurred involving an administrative monetary penalty payment order issued by Japan's Financial Services Agency concerning Japanese government bond futures transactions, as well as the arrest and indictment of a former employee. As stated in the business report, Nomura Securities Co.,Ltd. has formulated recurrence prevention measures and response strategies for these incidents and is working on initiatives to enhance its internal control systems as part of these preventive efforts. The Audit Committee will also continue to monitor and verify the progress and effectiveness of the measures to prevent recurrence.

(2) Result of the audit of Financial Statements and Supplementary Schedules

We have found that both the method and results of the audit by Ernst & Young ShinNihon LLC, the Company's Accounting Auditor, are appropriate.

May 15, 2025 THE AUDIT COMMITTEE OF NOMURA HOLDINGS, INC.

Masahiro Ishizuka, Chairman of the Audit Committee

Victor Chu, Member of the Audit Committee

Shoji Ogawa, Member of the Audit Committee

Note: Masahiro Ishizuka and Victor Chu are Outside Directors as provided for in Article 2, Item 15 and Article 400, Paragraph 3 of the Companies Act.

Fiscal Year	April 1 to March 31
Annual General Meeting of the Shareholders	Held in June

<Special Note Regarding Forward-Looking Statements>

This report contains forward-looking statements that are based on our current expectations, assumptions, estimates and projections about our business, our industry and capital markets around the world. These forward-looking statements are subject to various risks and uncertainties. Generally, these forward-looking statements can be identified by the use of forward-looking terminology such as "may", "will", "expect", "anticipate", "estimate", "plan" or similar words. These statements discuss future expectations, identify strategies, contain projections of our results of operations or financial condition, or state other forward-looking information. Known and unknown risks, uncertainties and other factors may cause our actual results, performance, achievements or financial position expressed or implied by any forward-looking statement in this report.

This document is a translation of the Japanese language original prepared solely for convenience of reference. In the event of any discrepancy between this translated document and the Japanese language original, the Japanese language original shall prevail.

The 121st Annual General Meeting of Shareholders

Out of the Documents Describing the Electronic Provision Measures Matters, Matters not Described in the Documents for Delivery in Accordance With Document Delivery Requests Pursuant to Laws/Regulations and the Articles of Incorporation (Matters Omitted from Documents for Delivery)

- (1) Stocks Acquisition Rights
- (2) The Content of the Resolution Adopted Regarding the Maintenance of Structures such as the Structure for Ensuring Appropriate Business Activities and the Summary of the Status of the Implementation of the Structure
- (3) Notes to the Consolidated Financial Statements
- (4) Notes to the Financial Statements

With regard to the matters above, pursuant to laws/regulations and the provisions of Article 25 of the Company's Articles of Incorporation, they are omitted from the document (Documents Describing the Electronic Provision Measures Matters) that will be delivered to shareholders from whom a request for document delivery has been received.

Nomura Holdings, Inc.

Stocks Acquisition Rights

1. Stock Acquisition Rights as of the end of the fiscal year

Name of Stock Acquisition Rights	Allotment Date	Number of Stock Acquisition Rights	Number of Shares under Stock Acquisition Rights	Period for the Exercise of Stock Acquisition Rights	Exercise Price per Share under Stock Acquisition Rights (yen)
Stock Acquisition Rights No.77	June 9, 2017	1,432	143,200	From April 20, 2020	1
				to April 19, 2025	
Stock Acquisition Rights No.78	June 9, 2017	779	77,900	From April 20, 2021	1
				to April 19, 2026	
Stock Acquisition Rights No.79	June 9, 2017	1,128	112,800	From April 20, 2022	1
				to April 19, 2027	
Stock Acquisition Rights No.80	June 9, 2017	127	12,700	From April 20, 2023	1
				to April 19, 2028	
Stock Acquisition Rights No.81	June 9, 2017	282	28,200	From April 20, 2024	1
				to April 19, 2029	
Stock Acquisition Rights No.85	November 20, 2018	9,363	936,300	From November 20, 2020	573
				to November 19, 2025	

(Notes)

- 1. Stock acquisition rights are issued in conjunction with the Company's equity-based compensation plan and no payment is required in exchange for stock acquisition rights.
- 2. Any transfer of stock acquisition rights is subject to approval by the Board of Directors of the Company.
- 3. No stock acquisition rights shall be exercised partially. Grantees who lose their positions as executives or employees due to resignation or other similar reasons before the commencement of the exercise period will, in principle, forfeit their stock acquisition rights.
- 4. Number of stock acquisition rights and number of shares under stock acquisition rights are as of the end of the fiscal year.
- 5. Stock Acquisition Rights No.1 to No.76, No.82 to No.84 were all extinguished by exercise, forfeiture, or expiration of exercise period.

2. Other Significant Matters

On May 15, 2025, the Company passed a resolution to grant Restricted Stock Units ("RSUs") to directors, executive officers and/or employees of the Company and/or its subsidiaries, etc.

	Number of Shares of Common Stock
Number of Granted RSUs	under the RSUs
55,950,200	55,950,200

On May 15, 2025, the Company passed a resolution to grant Performance Share Units ("PSUs") to executive officers of the Company.

	Shares when applying a payout rate of
Base number of shares	150%
769,600	1,154,500

The Content of the Resolution Adopted Regarding the Maintenance of Structures such as the Structure for Ensuring Appropriate Business Activities and the Summary of the Status of the Implementation of the Structure

The content of the resolution adopted by the Board of Directors concerning the Structure for Ensuring Appropriate Business Activities is set forth below. In addition, the summary of the implementation status of the structure during this fiscal year is described in the broken line frame for each item.

Structure for Ensuring Appropriate Business Activities at Nomura Holdings, Inc.

The Company shall, through the Board of Directors of the Company, establish the following structure (hereinafter referred to as the "Internal Controls System") to ensure appropriate business activities at the Company and within the Nomura Group, assess the structure on a regular basis, and revise the structure as necessary. The Board of Directors shall, in addition to ensuring appropriate business through, amongst other measures, the supervision of the execution of duties by Directors and Executive Officers and development of the basic management policy of the Nomura Group, shall also monitor the maintenance by Executive Officers and operational status of the Internal Controls System, and call for improvements when necessary.

Further, the Board of Directors shall establish and thoroughly enforce the "Nomura Group Code of Conduct", guidelines that all Nomura Group officers and employees should comply with, which encompasses an emphasis on customer interests, full awareness of the social mission, compliance with applicable laws and regulations, undertaking of social contribution activities, etc.

< I. Matters Concerning the Audit Committee >

The Audit Committee shall enforce its powers prescribed by laws and regulations to audit the legality, adequacy and efficiency of the execution by Directors and Executive Officers of their duties through the use of the Independent Auditor, auditing firms and organizations within the Company to ensure the appropriate business activities of the Nomura Group.

- 1. Directors and Employees that will provide Support with respect to the Duties
- (1) The Board of Directors may appoint a Director, not concurrently serving as an Executive Officer, as the "Audit Mission Director." The Audit Mission Director shall support audits performed by the Audit Committee, and in order for the Board of Directors to effectively supervise the execution by the Directors and Executive Officers of their duties, the Audit Mission Director shall perform the Audit Mission Director's duties in accordance with the Audit Committee's instructions.
- (2) The Company shall put in place the Office of Non-Executive Directors and Audit Committee to support the duties of the Audit Committee and Directors. The Audit Committee or a member of the Audit Committee designated by the Audit Committee shall evaluate employees of the Office of Non-Executive Directors and Audit Committee. Regarding the hiring, transfer and discipline of the employees of the Office of Non-Executive Directors and Audit Committee, the consent of the Audit Committee or a member of the Audit Committee designated by the Audit Committee must be obtained.

[Summary of Implementation Status of the Structure indicated above]

The Company has set up the Office of Non-Executive Directors and Audit Committee as a unit dedicated to assisting with the duties of the Directors. To secure the independence of the Office of Non-Executive Directors and Audit Committee, employees of the Office of Non-Executive Directors and Audit Committee are evaluated by an Audit Committee Member designated by the Audit Committee.

2. Audit System within the Nomura Group

- (1) The Company shall establish a group audit structure centered around the Company (the holding company) so that the Audit Committee can conduct audits in coordination with the Audit Committees, etc., of subsidiaries.
- (2) The Audit Committee shall audit the legality, adequacy and efficiency of the business of the Nomura Group in coordination, as necessary, with the Audit Committee of its subsidiaries.

[Summary of Implementation Status of the Structure indicated above]

The Audit Committee collaborates with the Audit Committees of its subsidiaries, including its major subsidiary, Nomura Securities, to conduct audits.

The Chairman of the Audit Committee of the Company concurrently serves as the Chairman of the Audit and Supervisory Committee of Nomura Securities. We have established and continue to operate an audit system cantered around the Company. This system involves full-time Audit Committee Member and the Audit Mission Directors of Nomura Securities serving concurrently as, audit committee members, audit and supervisory committee members, or statutory auditors of its subsidiaries, both in Japan and overseas, thereby ensuring close coordination among its group companies and their subsidiary auditors. Additionally, the Audit Committees have been sharing information and exchanging opinions regarding audit issues and problem awareness with the Audit and Supervisory Committee members of Nomura Securities, Nomura Asset Management, and Nomura Trust and Banking, as well as with the Chairpersons of the Audit Committees established at the holding companies that supervise each of the three overseas regions (Europe, the Americas, and Asia) at the Nomura Group, with a view to strengthening global and group-wide collaboration. Regular meetings are held between Audit Committee Members of Nomura Securities, Nomura Asset Management, and Nomura Trust and Banking. To further enhance collaboration, the Head of the Office of Non-Executive Directors and Audit Committee of the Company also serves as the Head of the Office of Non-Executive Directors and Audit Committee for Nomura Securities, Nomura Asset Management, and Nomura Trust and Banking. Additionally, the employees of the Offices of Non-Executive Directors and Audit Committees of these three companies concurrently serve in the Office of Non-Executive Directors and Audit Committee, ensuring seamless audit operational collaboration.

- 3. Structures Ensuring the Effectiveness of the Audit
- (1) Members of the Audit Committee designated by the Audit Committee or the Audit Mission Director may participate in or attend important meetings including meetings of the Executive Management Board.
- (2) The Audit Committee may require an explanation from accounting auditors and accounting firms that conduct audits of financial statements about the audit plan at the beginning of the period, audit status during the period, audit results at the end of the period, and the status of internal controls over financial reporting. Members of the Audit Committee and the Audit Mission Director may exchange opinions with accounting auditors and accounting firms that conduct audits of financial statements as necessary.
- (3) A member of the Audit Committee designated by the Audit Committee may investigate the Company or its subsidiaries through, as necessary, himself/herself, other members of the Audit Committee or the Audit Mission Director.
- (4) The Company shall bear the expenses that arise with regard to the execution of the duties by the Audit Committee and the members of the Audit Committee.

[Summary of Implementation Status of the Structure indicated above]

Audit Committee Members designated by the Audit Committee have participated in important meetings such as meetings of the Executive Management Board.

The Audit Committee has directly received explanations regarding the audit plan at the beginning of the period, audit status during the period, audit results at the end of the period, and the status of internal controls over financial reporting, from Ernst & Young ShinNihon LLC who is the Accounting Auditor and accounting firm that conducts audits of the Financial Statements. In addition, Audit Committee Members share the awareness of audit problems and exchange of opinions with Ernst & Young ShinNihon LLC by, for example, holding regular meetings with Ernst & Young ShinNihon LLC and seeking the opinions as necessary.

The Audit Committee conducted on-site inspections and hearings using internet meetings, as necessary, either directly or through the Audit Mission Directors of Nomura Securities, at departments of the Company, including Nomura Securities, at other subsidiaries, both in Japan and overseas.

The results of these activities have been reported to the Audit Committee. Moreover, the Audit Committee, by entering into an advisory services agreement with an external lawyer, has established a structure whereby expert opinions can be sought from the lawyer as needed, and has taken legal advices from the lawyer whenever necessary. The costs associated with the consultation are borne by the Company.

- 4. Internal Audit Structure
- (1) Executive Officers shall install an officer and a department in charge of internal audit, and through internal audit activities, shall maintain a structure that ensures the effectiveness and adequacy of internal controls across the entire business of the Nomura Group.
- (2) The Company shall obtain the approval of the Audit Committee regarding the formulation/modification of annual plans and the budget relating to internal audit, and shall obtain the consent of the Audit Committee regarding the election and dismissal of the Head of the Internal Audit Division.
- (3) The Audit Committee shall receive reports regarding the status and results of internal audits, etc., from the Internal Audit Division and shall instruct the modification of the annual plan and the execution of additional audits as necessary.

To secure the validity and suitability of internal controls, the Group Internal Audit Department has been put in place within the Company and units dedicated to internal audit have also been put in place at each major subsidiary under the Company. These internal audit departments carry out audits independent from business execution.

The proposed annual internal audit plan (including its changes) budget, and performance objectives are approved by the Audit Committee, and the progress and results of internal audits are also reported directly to the Audit Committee.

The audit committee receives direct reports from the Group Internal Audit Head regarding the status of the internal audit system's development and operation, as well as the performance objectives of Internal Audits. Additionally, the committee receives reports regarding the organizational independence of Internal Audit. In addition, the Audit Committee is coordinating with the Group Internal Audit Head by requesting the formulation of internal audit plans based on key audit points that are considered necessary for confirmation in the future.

Furthermore, Chairman of Audit Committee and full-time Audit Committee Member hold regular meetings with the Accounting Auditor and the Group Internal Audit Head Audit to share awareness of audit problems and exchange opinions, thereby enhancing Nomura Group's audit activities

- < II. Matters Concerning the Executive Officers >
- 1. Compliance and Conduct Risk Management Structure
- (1) Thorough compliance with the "Nomura Group Code of Conduct"

Executive Officers shall promote lawful management in accordance with laws, regulations and the Articles of Incorporation, and shall swear to comply with the "Nomura Group Code of Conduct". At the same time, Executive Officers shall ensure that the permeation of the "Nomura Group Code of Conduct" is well known amongst Senior Managing Directors and employees of the Company and shall ensure compliance with the said Code.

(2) Establishment and Maintenance of the Compliance and Conduct Risk Management Structure Executive Officers shall strive to maintain the Nomura Group's compliance and conduct risk management structure through, among other means, the maintenance of compliance and conduct risk management-related regulations and the installation of responsible divisions and persons.

(3) Compliance Hotline

- (a) Executive Officers shall put into place a "Compliance Hotline" as a channel through which officers and employees etc. can, with regard to conduct in the Nomura Group that may be questionable based on compliance with laws and regulations, etc., including matters concerning accounting or accounting audits, report such conduct directly to the person appointed by the Board of Directors.
- (b) Executive Officers shall guarantee the confidentiality of anonymous notifications, including the content of such notifications, made through the Compliance Hotline.
- (4) Establishment and Maintenance of Structures concerning Financial Crimes, etc.

 Executive Officers shall establish and maintain necessary structures to implement money laundering and terrorist financing countermeasures, prevent bribery, sever with antisocial forces, and respond to economic sanctions.

Nomura Group established the "Nomura Group Code of Conduct", and every year, the officers and employees of the Nomura Group have pledged to observe the "Nomura Group Code of Conduct". On the "Nomura Founding Principles and Corporate Ethics Day" held every August, all officers and employees have reaffirmed the lessons learned from the past incidents and have renewed our determination to prevent similar incidents from recurring in the future and further improve public trust through discussion on proper conduct and commitment to comply with the "Nomura Group Code of Conduct".

Nomura Group has established the "Nomura Group Conduct Program" as a framework for management and the Nomura Group Conduct Committee as a forum for discussion and deliberation on the promotion of the Code of Conduct, compliance and conduct risk management. We have also established the "Nomura Group Conduct Risk Management Policy" and "Group Compliance Risk Management Policy", and we are developing an effective system based on the concept of three lines of defense by defining clear roles of the first, second and third lines. Senior Conduct Officers have been assigned to each division and region on the first line to manage conduct risk in accordance with the situation of each region and division. In compliance departments as the second line, we have appointed a Chief Compliance Officer in charge of establishing and maintaining the effectiveness of Nomura Group's compliance system and also appointed a Compliance officer at each Group company and in each overseas region. The Chief Compliance Officer, through giving instructions to Group Compliance Dept., works with the compliance officers at each Group company and overseas regions to strengthen the internal control system for global business development and to establish and maintain the compliance system at each Group company including overseas regions.

The Nomura Group Compliance Hotline has been established to disclose wrongdoing directly to designated recipients. There are multiple ways to disclose and anonymous disclosure is acceptable. The disclosure will be treated as strictly confidential. In order to ensure anonymity, it is possible to disclose through an external vendor system.

The core principle of Nomura's Group Code of Conduct is to prevent money laundering and terrorist financing, bribery and corruption, and transactions with anti-social forces with a strong risk management framework. As a global policy on anti-money laundering and combating the financing of terrorism (AML/CFT), we have established the "Nomura Group Anti-Money Laundering and Combating the Financing of Terrorism Policy", which stipulates the principles and standards to be observed across regions and group entities.

In the Nomura Group, Group AML/CFT Head is appointed with responsibility for establishing and maintaining AML/CFT framework. Group Compliance Dept. is in charge of assisting the Group AML/CFT Head, and AML Compliance Officer in each group entity with responsibility for overseeing AML/CFT framework in the group entities.

In addition, the Nomura Group has established the "Nomura Group Anti-Bribery and Anti-Corruption (ABC) Policy" as a global policy concerning the prevention of bribery and corruption. The Chief Compliance Officer is responsible for the establishment of ABC framework with the assistance of Group Compliance Dept.

Through these efforts, the necessary management systems are established and maintained for AML/CFT, prevent bribery, sever with antisocial forces, and respond to economic sanctions.

- 2. Risk Management Structure
- (1) Executive Officers shall acknowledge the importance of identification, evaluation, monitoring and management of various risks relating to the execution of the Nomura Group's business and establish and maintain a risk management system with Three Lines of Defense within the Nomura Group, by developing regulations concerning risk management and the assignment of responsible divisions and persons.
- (2) Executive Officers shall report important matters concerning risk management to the Board Risk Committee regularly and in a timely manner and must obtain consent of the Board Risk Committee on certain matters.
- (3) Executive Officers shall maintain a structure that enables the Nomura Group to prevent or avoid crises, ensure the safety of customers, officers and employees of the Nomura Group, protect operating assets, reduce damage and ensure early recovery from any damage by establishing basic principles of business continuity including precautionary measures against crises and emergency measures.

At the Nomura Group, the type and level of risk for the purpose of achieving the objection of management strategy and business plans is set forth as the Risk Appetite.

To prescribe the basic principles, framework, and governance based on the Three Lines of Defense concerning risk management, with the purpose of contributing to securing appropriate risk management of the Nomura Group, the Risk Management Policy has been put in place. The unit in charge of risk management is structured as an organization that is independent from units that execute business, and the various risks relating to business execution are identified, evaluated, monitored, and managed.

As for risks arising out of business operations, on the basis of the basic policy of restraining within the scope of the Risk Appetite, the Executive Management Board or the Group Risk Management Committee upon delegation by the Executive Management Board deliberates and determines important matters relating to risk management.

In addition, the Company prescribes the basic principles of crisis management at the Nomura Group in the Nomura Group Crisis Management Regulation. The Company, based on the Regulation, provides guidelines for establishing and operating Nomura Group's crisis management and business continuity management system as well as for ensuring flexible and appropriate responses in the event of a crisis. Also, the Company has the Nomura Group Crisis Management Committee as a decision-making body that oversees crisis management across the entire group, discusses and reports on matters related to the enhancement of recovery and resolution plans, and the maintenance and assurance of operational resilience. The content of resolutions adopted by the Committee is reported to the Executive Management Board.

- 3. Reporting Structure in Relation to Execution of Duties
- (1) Executive Officers shall report on the status of their own execution of duties not less frequently than once every 3 (three) months. They shall also maintain a reporting structure that governs reporting with respect to Nomura Group directors, executives, and employees.
- (2) Executive Officers shall report the following matters on a regular basis to the Audit Committee directly or through the members of the Audit Committee or the Audit Mission Director:
- (a) The maintenance and operational status of the compliance and conduct risk management structure;
- (b) Risk management status;
- (c) The outline of quarterly financial results and material matters (including matters concerning the selection and application of significant accounting policies and matters concerning internal controls over financial reporting); and
- (d) The operational status of the Compliance Hotline and details of the reports received.
- (3) In the event that a Director (excluding Director who is an audit committee member), Executive Officer, Senior Managing Director, or employee is requested to report on a matter concerning the execution of such person's duties by a member of the Audit Committee designated by the Audit Committee or the Audit Mission Director, such

person shall promptly report on such matters.

- (4) In the event that a Director, Executive Officer or Senior Managing Director becomes aware of a matter raised below, an immediate report must be made to a member of the Audit Committee or Audit Mission Director. Moreover, an Executive Officer or Senior Managing Director who becomes aware of such a matter shall report such matter to the Executive Management Board etc., and shall take appropriate measures.
- (a) Any material violation of law or regulation or other important matters concerning compliance and conduct with regard to each Nomura Group company.
- (b) Any legal or financial problem that may have a material impact on the business or financial conditions of each Nomura Group company.
- (c) Any order from any regulatory authority or other facts that may potentially cause the Nomura Group to incur a significant loss.
- (5) In the event that a Nomura Group director, officer, or employee discovers a matter raised above, the Company must maintain a structure that provides for immediate direct or indirect reporting to a member of the Audit Committee or Audit Mission Director.
- (6) To ensure that persons making a report prescribed in the preceding paragraph 2 do not receive disadvantageous treatment due to the making of such report, the Company must take appropriate measures.

[Summary of Implementation Status of the Structure indicated above]

Executive Officers provide reports concerning the deliberation status of the Executive Management Board, the Group's financial status, and the business execution status of each division at each meeting of the Board of Directors. Further, Executive Officers provide reports concerning their business execution status directly to the Audit Committee or through an Audit Committee Member. At the same time, as for Executive Officers, Senior Managing Directors, and employees, if an Audit Committee Member seeks a report on matters concerning the execution of their duties, a report is presented on such matters promptly.

The Company routinely disseminates to all officers and employees of the Nomura Group the fact that a report must promptly be made to each company's designated point of contact in the event that activity, such as activity that could be in violation of laws, regulations, or internal rules, is found.

Furthermore, at the Nomura Group, in accordance with internal rules such as the Regulations on Management of Nomura Group Compliance Hotline, in addition to prohibiting any dismissal, demotion, salary reduction, or other disadvantageous treatment due to such a report, the fact that such disadvantageous treatment is prohibited is disseminated to all Nomura Group officers and employees.

The operational status of Nomura Group Compliance Hotline and the reported contents received have been changed from being reported to the Audit Committee through the audit committee members to a system where they are reported directly to the Audit Committee.

- 4. Structure for Ensuring the Effectiveness of the Execution of Duties
- (1) Executive Officers shall determine the Nomura Group's management strategy and business execution based on the delegation of business execution decision and the allocation of business duties determined by the Board of Directors.
- (2) Of the matters whose business execution decision has been delegated to Executive Officers based on a resolution adopted by the Board of Directors, certain important matters shall be determined after the deliberation by bodies, such as the Executive Management Board.
- (3) Executive Officers ensure the effective management of the Nomura Group by making decisions or revisions regarding the necessary allocation of management resources through budget deliberations and other discussions in the Executive Management Board.
- (4) Executive Officers shall determine the allocation of business duties between each Senior Managing Director and the scope of authority of each employee, and establish a responsibility structure for the execution of duties, and thereby ensure the effectiveness of the structure for the execution of duties.

Business execution decisions within the Company, to the extent permitted by laws and regulations, are made flexibly and efficiently by Executive Officers to whom the Board of Directors has delegated authority. In addition, to undertake the further strengthening of the business execution structure with regard to the sophistication and specialization of financial operations, Senior Managing Directors to whom Executive Officers have delegated a part of their business execution authority assume the business and operations of the field that each such Senior Managing Director is in charge of.

Out of the matters delegated to Executive Officers by a resolution adopted by of the Board of Directors, concerning the determination of particularly important business matters, bodies such as the Executive Management Board and the Group Risk Management Committee have been put in place at which there are deliberations and determinations are made. The Board of Directors receives reports on the status of deliberation from each such body as appropriate. The Executive Management Board deliberates and determines important matters regarding the business management of the Nomura Group, beginning with and including management strategy, budgets, and the distribution of management resources.

- 5. Structure for Retention and Maintenance of Information
- (1) Executive Officers shall retain the minutes of important meetings, contracts, documents related to finances and other material documents (including their electronic records), etc., together with relevant materials, for at least ten years, and shall maintain access to such documents as necessary.
- (2) Executive Officers shall maintain a structure to protect the Nomura Group's non-public information, including its financial information, and promote fair, timely and appropriate disclosure of information to external parties, thereby securing the trust of customers, shareholders, investors, etc.

At the Company, material documents (including their electronic records) are appropriately retained in accordance with applicable laws, regulations, internal rules and related contracts, etc., and are maintained in a condition in which they are available for inspection if necessary.

At the Nomura Group, for the purpose of securing the trust of persons such as clients, shareholders, and investors, the basic policy is to comply with laws, and regulations relating to timely disclosure such as the Financial Instruments and Exchange Act and other exchange rules, and in addition to protection of the Nomura Group's non-public information, promotion of fair, timely, and appropriate disclosure of information to external parties. Based on the aforementioned policy, the Company has established the Nomura Group's Statement of Global Corporate Policy regarding Public Disclosure of Information, and the Disclosure Committee has been set up based on the Statement to deliberate and determine on our disclosure policies and related matters.

- < III. The Nomura Group's Internal Controls System >
- (1) Executive Officers shall secure the appropriateness of the Nomura Group's business by ensuring that each company within the Nomura Group is fully aware of the Internal Controls System of the Company and by requiring the maintenance of an internal controls system at each company that reflects the actual conditions of each company.
- (2) Executive Officers shall ensure the effectiveness of internal controls concerning financial reporting by the Company by, among other means, maintaining the structures listed in I through III above.

The Company, for every amendment of the internal control system, disseminates the content and meaning of the amendment to each Nomura Group company and provides guidance to maintain internal control systems that fit with each company's actual conditions. In addition, the Company, including for significant subsidiaries, identifies and understands the risks related to financial reporting, and based on such understanding, establishes and maintains internal controls over financial reporting. Concerning the status of such establishment and maintenance, the Company receives an evaluation from the internal audit division and an audit and evaluation by the accounting firm.

Notes to the Consolidated Financial Statements

[Significant Basis of Presentation of Consolidated Financial Statements]

1. Basis of presentation

Nomura Holdings, Inc. (the "Company")'s consolidated financial statements are prepared in accordance with accounting principles generally accepted in the United States of America ("U.S. GAAP") pursuant to Article 120-3, Paragraph 1 of the Ordinance for Company Calculation (Ministry of Justice Ordinance No. 13 of 2006). However, certain disclosures required under U.S. GAAP are omitted pursuant to Article 120-3, Paragraph 3 and the latter part of Article 120, Paragraph 1 of the Ordinance for Company Calculation.

2. Scope of consolidation and equity method application

The consolidated financial statements include the accounts of the Company and other entities in which it has a controlling financial interest (collectively referred to as "Nomura"). Generally, the ownership of a majority of the voting interest meets the majority of financial control condition, and Nomura, therefore, consolidates its wholly-owned and majority-owned subsidiaries. In accordance with Accounting Standard Codification ("ASC") 810 "Consolidation", Nomura also consolidates any variable interest entities for which Nomura is a primary beneficiary.

Equity investments in entities in which Nomura has significant influence over operating and financial decisions (generally defined as 20 to 50 percent of the voting rights of a corporate entity, or at least 3 percent of a limited partnership and similar entities) are accounted for under the equity method of accounting and are reported in *Other Assets – Investments in and advances to affiliated companies*. Nomura does not apply the equity method of accounting for the equity investments that Nomura elected the fair value option under ASC 825 "Financial Instruments" and they are carried at fair value and are reported in Trading assets, Private equity and debt investments, or Other assets - Other. Nomura elected to apply the fair value option to its investments in American Century Companies, Inc. representing economic interest of 39.7%, and reports the investments and associated unrealized gains and losses within Other assets - Other and Revenue - Other, respectively.

Also, investment companies within the scope of ASC 946 "Financial Services – Investment Companies" carry all of their investments at fair value, with changes in fair value recognized through earnings, rather than apply the equity method of accounting or consolidation. Equity and debt investments held by Nomura's investment company subsidiaries are reported within *Private equity and debt investments*.

[Significant Accounting Policies]

- 3. Basis and methods of valuation for securities, derivatives and others
 - (1) Trading assets and trading liabilities

Trading assets and trading liabilities, including contractual commitments arising pursuant to derivative transactions, are recorded on the consolidated balance sheet on a trade date basis at fair value. The related gains and losses are recognized currently in income.

(2) Private equity and debt investments

Private equity and debt investments are carried at fair value. Corresponding changes in the fair value of these investments are recognized currently in income.

(3) Investments in equity securities

Investments in equity securities consist of marketable and non-marketable equity securities that have been acquired for operating or other than operating purposes. Investments in equity securities for operating purposes and investments in equity securities for other than operating purposes are included in the other assets section of the consolidated balance sheet in *Other assets – Investments in equity securities* and *Other assets – Other*, respectively.

Investments in equity securities for operating purposes and for other than operating purposes held by non-trading subsidiaries are generally recorded at fair value and unrealized gains and losses are recognized currently in income.

(4) Non trading debt securities

Non-trading debt securities mainly consist of debt securities held by non-trading subsidiaries. Non-trading debt securities held by non-trading subsidiaries are generally carried at amortized cost when classified as held to maturity defined in ASC 320 "Investments - Debt Securities" ("ASC 320") and at fair value with changes in fair value reported in the consolidated balance sheets, net of applicable income taxes within Accumulated other comprehensive income (loss), a component of NHI shareholders' equity when classified as available for sale defined in ASC 320. Also, these are carried at fair value and unrealized gains and losses are recognized currently in income when elected for the fair value option permitted by ASC 825 "Financial Instruments".

4. Depreciation and amortization

Depreciation for tangible assets is generally computed by the straight-line method over the estimated useful lives of assets according to general class, type of construction and use. Software is generally amortized by the straight-line method over its estimated useful life. Intangible assets with finite lives are amortized by the straight-line method over the estimated useful lives.

5. Long-lived assets

ASC 360 "Property, Plant, and Equipment" ("ASC 360") provides guidance on the financial accounting and reporting for the impairment or disposal of long-lived assets.

In accordance with ASC 360, long-lived assets, excluding goodwill and indefinite-lived intangible assets, are reviewed for impairment whenever events or changes in circumstances indicate that the carrying amount may not be recoverable. If the estimated future undiscounted cash flow is less than the carrying amount of the assets, a loss would be recognized to the extent the carrying value exceeded its fair value.

6. Goodwill and intangible assets

In accordance with ASC 350 "Intangibles—Goodwill and Other", goodwill and intangible assets not subject to amortization are reviewed annually, or more frequently in certain circumstances, for impairment.

7. Basis of allowances

(1) Allowance for current expected credit losses

Management establishes an allowance for current expected credit losses on financing receivables not carried at fair value in accordance with ASC 326 "Financial Instruments—Credit Losses" ("ASC 326"). Current expected credit losses are calculated over the expected life of the financial financing receivables on an individual or a portfolio basis, considering all available relevant, reasonable supportable information about the collectability of cash flows, including information about past events, current conditions and future forecasts. Accrued interest receivables are excluded from the amortized cost basis of financing receivables when calculating current expected credit losses. The methodology used by Nomura to determine current expected credit losses primarily depends on the nature of the financial instrument, whether certain practical expedients permitted by ASC 326 are applied by Nomura and whether expected credit losses arising from the financing receivables are significant.

(2) Accrued pension and severance costs

In accordance with ASC 715 "Compensation-Retirement Benefits", the funded status of the defined benefit postretirement plan, which is measured as the difference between the fair value of the plan assets and the projected benefit obligation, is recognized to prepare for the employees' retirement and severance benefits.

The unrecognized prior service cost is amortized on a straight-line basis over the average remaining service period of active participants.

Actuarial gains and losses in excess of 10% of the greater of the projected benefit obligation or the fair value of plan assets are amortized on a straight-line basis over the average remaining service period of active participants.

8. Hedging activities and derivatives used for non-trading purposes

Nomura's principal objectives in using derivatives for purposes other than trading are managing market risk of certain non-trading liabilities such as issued debt instruments and foreign exchange risk of certain net investments in foreign operations.

These derivative contracts are linked to specific assets or liabilities and are designated as hedges as they are effective in reducing the risk associated with the exposure being hedged and are highly correlated with changes in the fair value or the foreign exchange of the underlying hedged items. Nomura applies fair value or net investment hedge accounting to these hedging transactions. The relating unrealized profits and losses are recognized together with those of the hedged assets and liabilities as *Interest expense* or reported within *Change in cumulative translation adjustments*.

Further, derivatives are also utilized for non-trading purposes to manage equity price risk arising from certain stock-based compensation awards granted to employees and others. Additionally, certain trading liabilities are held to manage the price risk of investments in equity securities held for operating purposes.

9. Foreign currency translation

All assets and liabilities of subsidiaries which have a functional currency other than Japanese Yen are translated into Japanese Yen at exchange rates in effect at the balance sheet date; all revenue and expenses are translated at the average exchange rates for the respective fiscal years and the resulting translation adjustments are reported within *Accumulated other comprehensive income (loss)*. Foreign currency assets and liabilities are translated at exchange rates in effect at the balance sheet date and the resulting translation gains or losses are credited or charged to income for the respective fiscal years.

10. The Company and its wholly-owned domestic subsidiaries adopt the Group Tax Sharing System.

11. Accounting changes

The following table presents a summary of new accounting pronouncements relevant to Nomura which have been adopted since April 1, 2024, the date of adoption by Nomura and whether the new accounting pronouncement has had a material financial impact on these consolidated financial statements on adoption or prospectively since adoption:

Pronouncement	Summary of new guidance	Adoption date and method of adoption	Effect on these consolidated financial statements
ASU 2022-03 "Fair value measurement (Topic 820)"	 Clarifies that a contractual sale restriction is an entity-specific characteristic and therefore should not be considered in the fair value measurement of an equity security. Enhances disclosures for fair value of investments in equity securities subject to contractual sale restrictions, nature and remaining duration of the restrictions and circumstances that could cause a lapse in the restrictions. 	Nomura adopted the amendments prospectively from April 1, 2024.	No material financial impact on initial adoption or since adoption.

Voluntary change in accounting policy

Effective from April 1, 2024, Nomura has changed its accounting policy in respect of how accounting guidance provided by Accounting Standard Codification ("ASC") 940 "Financial Services — Brokers and Dealers" ("ASC 940") is applied to the Company and its consolidated subsidiaries. Prior to April 1, 2024, Nomura applied ASC 940 on a consolidated basis to all entities included within these consolidated financial statements. Effective from April 1, 2024, the Company and its consolidated subsidiaries that are not registered as a broker-dealer ("non-BD entities") no longer apply ASC 940.

This accounting policy change is primarily due to a planned expansion of Nomura's banking and investment management business and is therefore intended to allow certain non-BD entities to prospectively classify purchases of new non-trading debt securities as either held to maturity ("HTM") or available for sale ("AFS") as defined in ASC 320 "Investments - Debt Securities". Non-trading debt securities classified as HTM are securities that a non-BD entity has both the ability and the intent to hold until maturity and are carried at amortized cost, while non-trading debt securities classified as AFS are carried at fair value with changes in fair value reported in the consolidated balance sheets, net of applicable income taxes within Accumulated other comprehensive income (loss), a component of NHI shareholders' equity.

As retrospective application of this accounting policy change is impracticable, since it would require use of hindsight regarding historical accounting matters such as the initial classification of non-trading debt securities, Nomura has applied this new accounting policy prospectively from April 1, 2024.

As part of this accounting policy change, existing loans held for trading purposes and non-trading debt securities held by non-BD entities previously carried at fair value with changes in fair value recognized through earnings on a recurring basis (i.e FV-NI) through consolidated application of ASC 940 have been elected for the fair value option ("FVO") permitted by ASC 825 "Financial Instruments" on April 1, 2024 and therefore continue to be carried at fair value on a recurring basis from such date. A similar election has been made for subsequent new originations or purchases of loans held for trading purposes and for purchases of certain non-trading debt securities by non-BD entities on or after April 1, 2024. Such loans continue to be reported in the consolidated balance sheets within Trading assets with changes in fair value reported in the consolidated statements of income within Revenue – Net gain on trading. Similarly, non-trading debt securities elected for the FVO continue to be reported in the consolidated balance sheets within Non-trading debt securities with changes in fair value reported in the consolidated statements of income within Revenue – Other.

Following this accounting policy change, fair value changes of non-trading debt securities purchased on or after April 1, 2024 and classified as HTM or AFS by non-BD entities are not recognized through earnings, unless an impairment loss is recognized.

There has not been a material financial impact on these consolidated financial statements on initial adoption of this accounting policy change nor a material financial impact since adoption, namely during the year ended March 31, 2025.

[Note to Revenue Recognition]

12. Revenue from services provided to customers

Revenues by types of service

The following table presents revenue earned by Nomura from providing services to customers by relevant line item in Nomura's consolidated statement of income.

	M	illions of yen
Commissions	¥	407,011
Fees from investment banking		212,234
Asset management and portfolio service fees		378,196
Other revenue		71,221
Total	¥	1,068,662

Commissions in the consolidated statements of income represent revenue principally from trade execution, clearing services and distribution of fund units. Fees from investment banking represent revenues from financial advisory, underwriting and distribution. Asset management and portfolio service fees represent revenues from asset management services.

The following table presents summary information regarding the key methodologies, assumptions and judgments used in recognizing revenue for each of the primary types of service provided to customers, including the nature of underlying performance obligations within each type of service and whether those performance obligations are satisfied at a point in time or over a period of time. For performance obligations recognized over time, information is also provided to explain the nature of the input or output method used to recognize revenue over time.

Type of service provided to customers	Overview of key services provided	Key revenue recognition policies, assumptions and judgments
Trade execution, clearing services and distribution of fund units	 Buying and selling of securities on behalf of customers Distribution of fund units Clearing of securities and derivatives on behalf of customers 	 Trade execution and clearing commissions recognized at a point in time, namely trade date. Distribution fees are recognized at a point in time when the fund units have been sold to third party investors. Commissions recognized net of soft dollar credits provided to customers where Nomura is acting as agent in providing investment research and similar services to the customer.

Type of service provided to customers	Overview of key services provided	Key revenue recognition policies, assumptions and judgments
Financial advisory services	 Provision of financial advice to customers in connection with a specific forecasted transaction or transactions such as mergers and acquisitions Provision of financial advice not in connection with a specific forecasted transaction or transactions such as general corporate intelligence and similar research Issuance of fairness opinions Structuring complex financial instruments for customers 	 Fees contingent on the success of an underlying transaction are variable consideration recognized when the underlying transaction has been completed since only at such point is it probable that a significant reversal of revenue will not occur. Retainer and milestone fees are recognized either over the period to which they relate or are deferred until consummation of the underlying transaction depending on whether the underlying performance obligation is satisfied at a point in time or over time. Judgment is required to make this determination with factors influencing this determination including, but not limited to, whether the fee is in connection with an engagement designed to achieve a specific transaction or outcome for the customer (such as the purchase or sale of a business), the nature and extent of benefit to be provided to the customer prior to, and in addition to such specific transaction or outcome and the fee structure for the engagement. Retainer and milestone fees recognized over time are normally recognized on a straight-line basis over the term of the contract based on time elapsed.

Type of service provided to customers	Overview of key services provided	Key revenue recognition policies, assumptions and judgments
Underwriting and syndication services	 Underwriting of debt, equity and other financial instruments on behalf of customers Distributing securities on behalf of issuers Arranging loan financing for customers Syndicating loan financing on behalf of customers 	 Underwriting and syndication revenues recognized at a point in time when the underlying transaction is complete. Commitment fees where drawn down of the facility is deemed remote recognized on a straight-line basis over the life of the facility based on time elapsed. Underwriting and syndication costs recognized either as a reduction of revenue or on a gross basis depending on whether Nomura is acting as principal or agent for such amounts.
Asset management services	 Management of funds, investment trusts and other investment vehicles Provision of investment advisory services Providing custodial and administrative services to customers 	 Management fees earned by Nomura in connection with managing a fund, investment trust or other vehicle generally recognized on a straight-line basis based on time elapsed. Performance-based fees are variable consideration recognized when the performance metric has been determined since only at such point is it probable that a significant reversal of revenue will not occur. Custodial and administrative fees recognized on a straight-line basis over time based on time elapsed.

Where revenue is recognized at a point on time, payments of fees are typically received at the same time as when the performance obligation is satisfied, or within several days or months after satisfying a performance obligation. In relation to revenue recognized over time, payments of fees are typically received every month, three months or six months.

The following table presents the balances of customer contract receivables and contract liabilities in scope of ASC 606 "Revenue from Contracts with Customers" ("ASC 606") as of March 31, 2025. The amount of contract assets as of March 31, 2025 was immaterial.

Customer contract receivables	114,158 million yen
Contract liabilities ⁽¹⁾	5,276 million yen

⁽¹⁾ Contract liabilities primarily rise from investment advisory services and recognized in connection with the term of the contract based on time elapsed.

The balance of contract liabilities as of March 31, 2024 were recognized as revenue for the year ended March 31, 2025. Nomura recognized \(\frac{2}{2}\),737 million of revenue from performance obligations satisfied in previous periods for the year ended March 31, 2025.

Transaction price allocated to the remaining performance obligations is ¥550 million. As permitted by ASC 606, Nomura has chosen not to disclose information about remaining performance obligations that have original expected durations of one year or less as of March 31, 2025.

[Notes to the Accounting Estimates]

13. Critical accounting estimates

The following table summarizes critical accounting policies, the critical accounting estimates inherent within application of those policies, the nature of the estimates, the underlying assumptions and judgments made by management used to derive those estimates and effect of changes in estimates and assumptions during year.

Critical accounting policy	Critical accounting estimates	Key subjective assumptions or judgements by management	Effect of changes in estimates and assumptions during the year ended March 31, 2025
Fair value of financial instruments Note 18 "Financial instruments"	Estimating fair value for financial instruments	A significant portion of our financial instruments are carried at fair value. The fair values of these financial instruments may not only be measured at quoted prices but also impacted by other factors, including selection of valuation techniques/ models and other assumptions that require judgment. This may affect the amount and timing of realized and unrealized gains or losses recognized in the consolidated statements of income or accumulated other comprehensive income for a particular financial instrument.	See Note 18 "Financial Instruments" for further information around our valuation methodologies and our policy for classification of financial instruments within the fair value hierarchy.
		 Selection of appropriate valuation techniques For financial instruments measured at fair value where quoted prices are available in active markets, we typically use quoted prices as level 1 inputs for determining the fair value of these financial instruments. For financial instruments where such quoted prices are not available, fair value of these financial instruments are measured using level 2 or level 3 inputs. Significant judgment is involved in selection of appropriate valuation techniques and validation of assumptions applied in models because the estimated fair values measured could vary depending on which models and assumptions are used. When selecting valuation techniques, various factors such as the particular circumstances and markets where these financial instruments are traded, the availability of reliable inputs, maximizing the use of relevant observable inputs and minimizing the use of unobservable inputs are considered. 	
		Significance of level 3 inputs Fair values are more judgmental when we use level 3 inputs, which are based on significant non-market based unobservable inputs. For these instruments, fair value is determined based on management's judgment about the assumption that market participant would use in pricing the instruments, including perception of liquidity, economic environment and the risks affecting the specific instruments.	

[Notes to the Consolidated Balance Sheet]

14. Assets pledged

Pledged securities that can be sold or re-pledged by the secured party, including Gensaki Repo transactions, reported mainly within *Trading assets* and *Private equity and debt investments*.

8,666,326 million yen

Pledged securities that can be sold or re-pledged by the secured party, including Gensaki Repo transactions, reported mainly within *Investments in equity securities*.

272 million yen

Pledged securities that can be sold or re-pledged by the secured party, including Gensaki Repo transactions, reported mainly within *Investments in and advances to affiliated companies*.

7,460 million yen

Nomura owned securities and loans receivable, which have been pledged as collateral, primarily to stock exchanges and clearing organizations, without allowing the secured party the right to sell or re-pledge them.

4,239,410 million yen

Nomura owned securities and loans receivable, which have been pledged to collateralize borrowing transactions, and pledged for other purposes. (1)(2)

2,515,097 million yen

- (1) The asset balances, which have been pledged as collateral for secured loans from special purpose entities and for transfer dealings in which the control over the asset is not relinquished, are included.
- (2) In addition, Nomura re-pledged \(\frac{\pma}{2}\)0,356 million of securities received as collateral and securities borrowed.

15. Securitizations

Nomura utilizes special purpose entities ("SPEs") to securitize commercial and residential mortgage loans, government agency and corporate bonds and other types of financial assets. Those SPEs are incorporated as stock companies, Tokumei kumiai (silent partnerships), Cayman special purpose companies ("SPCs") or trust accounts. Nomura's involvement with SPEs includes structuring SPEs, underwriting, distributing and selling debt instruments and beneficial interests issued by SPEs to investors. Nomura accounts for the transfer of financial assets in accordance with ASC 860 "Transfers and Servicing" ("ASC 860"). This statement requires that Nomura accounts for the transfer of financial assets as a sale when Nomura relinquishes control over the assets. ASC 860 deems control to be relinquished when the following conditions are met: (a) the assets have been isolated from the transferor (even in bankruptcy or other receivership), (b) the transferee has the right to pledge or exchange the assets received, or if the transferee is an entity whose sole purpose is to engage in securitization or asset-backed financing activities, and that entity is constrained from pledging or exchanging the assets it receives, the holders of its beneficial interests have the right to pledge or exchange the beneficial interests, and (c) the transferor has not maintained effective control over the transferred assets. Nomura may retain an interest in the financial assets, including residual interests in the SPEs. Any such interests are accounted for at fair value and reported within Trading assets in Nomura's consolidated balance sheet, with the change in fair value reported within Revenue-net gain (loss) on trading. Fair value for retained interests in securitized financial assets is determined by using observable prices; or in cases where observable prices are not available for certain retained interests, Nomura estimates fair value based on the present value of expected future cash flows using its best estimates of the key assumptions, including forecasted credit losses, prepayment rates, forward yield curves and discount rates commensurate with the risks involved. Nomura may also enter into derivative transactions in relation to the financial assets transferred to an SPE.

As noted above, Nomura may have continuing involvement with SPEs to which Nomura transferred assets. For the year ended March 31, 2025, Nomura received cash proceeds from SPEs on transfer of assets in new securitizations of \(\frac{4}{6}34.7\) billion and the associated loss on sale was \(\frac{4}{9}0.4\) billion. For the year ended March 31, 2025, Nomura received debt securities issued by these SPEs with an initial fair value of \(\frac{4}{7}708.0\) billion and cash inflows from third parties on the sale of those debt securities of \(\frac{4}{7}742.6\) billion. The cumulative balance of financial assets transferred to SPEs with which Nomura has continuing involvement was \(\frac{4}{7},122.8\) billion as of

March 31, 2025. Those transferred financial assets are substantially government, agency and municipal securities. Nomura's retained interests were \(\frac{4}{2}50.0\) billion as of March 31, 2025, and Nomura received cash flows of \(\frac{4}{2}7.6\) billion for the year ended March 31, 2025 from the SPEs on such retained interests held in the SPEs. Nomura does not provide financial support to SPEs beyond its contractual obligations.

16. Contingencies

Investigations, lawsuits and other legal proceedings

In the normal course of business as a global financial services entity, Nomura is involved in investigations, lawsuits and other legal proceedings and, as a result, may suffer loss from any fines, penalties or damages awarded against Nomura, any settlements Nomura chooses to make to resolve a matter, and legal and other advisory costs incurred to support and formulate a defense.

The ability to predict the outcome of these actions and proceedings is inherently difficult, particularly where claimants are seeking substantial or indeterminate damages, where investigations and legal proceedings are at an early stage, where the matters present novel legal theories or involve a large number of parties, or which take place in foreign jurisdictions with complex or unclear laws.

The Company regularly evaluates each legal proceeding and claim on a case-by-case basis in consultation with external legal counsel to assess whether an estimate of possible loss or range of loss can be made, if recognition of a liability is not appropriate. In accordance with ASC 450 "Contingencies" ("ASC 450"), the Company recognizes a liability for this risk of loss arising on each individual matter when a loss is probable and the amount of such loss or range of loss can be reasonably estimated. The amount recognized as a liability is reviewed at least quarterly and is revised when further information becomes available. If these criteria are not met for an individual matter, such as if an estimated loss is only reasonably possible rather than probable, no liability is recognized. However, where a material loss is reasonably possible, the Company will disclose details of the legal proceeding or claim below. Under ASC 450 an event is defined as reasonably possible if the chance of the loss to the Company is more than remote but less than probable. As of March 31, 2025, the total liability of ¥14,240 million have been recognized and reported within the consolidated balance sheets within *Other liabilities* in respect of outstanding and unsettled investigations, lawsuits and other legal proceedings where loss is considered probable and the amount of such loss can be reasonably estimated.

The most significant actions and proceedings against Nomura are summarized below. The Company believes that, based on current information available as of the date of these consolidated financial statements, the ultimate resolution of these actions and proceedings will not be material to the Company's financial condition. However, an adverse outcome in certain of these matters could have a material adverse effect on the consolidated statements of income or cash flows in a particular quarter or annual period.

For certain of the significant actions and proceedings, the Company is currently able to estimate the amount of reasonably possible loss, or range of reasonably possible losses, in excess of amounts recognized as a liability (if any) against such cases. These estimates are based on current information available as of the date of these consolidated financial statements and include, but are not limited to, the specific amount of damages or claims against Nomura in each case. As of May 15, 2025, for those cases where an estimate of the range of reasonably possible losses can be made, the Company estimates that the total aggregate reasonably possible maximum loss in excess of amounts recognized as a liability (if any) against these cases is approximately \forail 41 billion.

For certain other significant actions and proceedings, the Company is unable to provide an estimate of the reasonably possible loss or range of reasonably possible losses because, among other reasons, (i) the proceedings are at such an early stage there is not enough information available to assess whether the stated grounds for the claim are viable; (ii) damages have not been identified by the claimant; (iii) damages are unsupported and/or exaggerated; (iv) there is uncertainty as to the outcome of pending appeals or motions; (v) there are significant legal issues to be resolved that may be dispositive, such as the applicability of statutes of limitations; (vi) there are novel or unsettled legal theories underlying the claims and/or (vii) a judgment has been made against Nomura but detailed reasons for the basis for the judgment and how the amount of the

judgment has been determined have not yet been received.

Nomura will continue to cooperate with regulatory investigations and to vigorously defend its position in the ongoing actions and proceedings set out below, as appropriate.

In October 2010 and June 2012, two actions were brought against Nomura International plc ("NIP"), seeking recovery of payments allegedly made to NIP by Fairfield Sentry Ltd. and Fairfield Sigma Ltd. (collectively, "Fairfield Funds"), which are now in liquidation and were feeder funds to Bernard L. Madoff Investment Securities LLC (in liquidation pursuant to the Securities Investor Protection Act in the U.S. since December 2008) ("BLMIS"). The first suit was brought by the liquidators of the Fairfield Funds. It was filed on October 5, 2010 in the Supreme Court of the State of New York, but was subsequently removed to the United States Bankruptcy Court for the Southern District of New York. The second suit was brought by the trustee for the liquidation of BLMIS ("Madoff Trustee"). NIP was added as a defendant in June 2012 when the Madoff Trustee filed an amended complaint in the United States Bankruptcy Court for the Southern District of New York. Both actions seek to recover approximately \$34 million plus interest.

In November 2011, NIP was served with a claim filed by the Madoff Trustee in the United States Bankruptcy Court for the Southern District of New York. This is a clawback action similar to claims filed by the Madoff Trustee against numerous other institutions. The Madoff Trustee alleges that NIP received redemptions from the BLMIS feeder fund, Harley International (Cayman) Limited in the six years prior to December 11, 2008 (the date proceedings were commenced against BLMIS) and that these are avoidable and recoverable under the U.S. Bankruptcy Code and New York law. The amount that the Madoff Trustee is currently seeking to recover from NIP is approximately \$24.4 million plus interest.

Certain of the Company's subsidiaries in the U.S. securitized residential mortgage loans as residential mortgage-backed securities ("RMBS") by purchasing loans from third-party originators rather than originating them. These subsidiaries received and provided loan level representations and warranties that detailed borrower characteristics and property conditions, including credit status and compliance with guidelines and laws. From RMBS issued between 2005 and 2007, the subsidiaries received repurchase claims totaling \$3,203 million, rejecting demands made after the statute of limitations applicable to breach of representation claims expired. Investors initiated breach of contract actions through the trustee from 2011 to 2014. Claims filed within the six-year statute of limitations survived dismissal motions, leading to completed discovery. The Company has been engaged in efforts to resolve the actions outside of Court, and has finalized five settlement agreements with Trustees, dismissing those actions with prejudice, while two remaining Trusts await court proceedings for settlement agreements approved by Certificateholders.

NIP is involved in two Italian civil claims and has been involved in an Italian administrative matter, each described further below relating to certain structured financial transactions that Banca Monte dei Paschi di Siena SpA ("MPS") entered into with NIP in 2009 ("Transactions"). The Transactions have also been subject to criminal proceedings, in relation to which NIP and two former employees of NIP were acquitted on appeal as well as other civil litigation which has been resolved.

In January 2018, a claim before the Italian Courts brought by two claimants, Alken Fund Sicav (on behalf of two Luxembourg investment funds Alken Fund European Opportunities and Alken Fund Absolute Return Europe) and Virmont S.A. (formerly, Alken Luxembourg S.A, the funds' management company) (collectively referred to as "Alken") was served on NIP. The claim was made against NIP, MPS, four MPS former directors and a member of MPS's internal audit board, and sought monetary damages of approximately EUR 434 million plus interest, as well as non-monetary damages in an amount left to be quantified by the Judge. In July 2021, the court rejected all of Alken's claims. In February 2022, Alken appealed the decision to the Milan Court of Appeal and, in November 2023, the court dismissed Alken's appeal. In January 2024, Alken appealed the Court of Appeal's decision to the Italian Supreme Court.

In May 2019, a claim before the Italian Courts brought by York Global Finance Offshore BDH (Luxembourg) Sàrl and a number of seemingly related funds was served on NIP. The claim is made against

NIP, MPS, two MPS former directors and a member of MPS's internal audit board, and seeks monetary damages of approximately EUR 186.7 million plus interest, as well as non-monetary damages in an amount left to be quantified by the Judge. In May 2024, the court rejected all of York's claims. In June 2024, York appealed the decision to the Milan Court of Appeal.

Additionally, NIP was served by the Commissione Nazionale per le Società e la Borsa ("CONSOB", the Italian financial regulatory authority) with a notice commencing administrative sanction proceedings for market manipulation in connection with the Transactions. In relation to the Transactions, the notice named MPS, three individuals from MPS's former management and two former NIP employees as defendants, whereas NIP was named only in its capacity as vicariously liable to pay any fines imposed on the former NIP employees. On May 22, 2018 CONSOB issued its decision in which it levied EUR 100,000 fines in relation to each of the two former NIP employees. In addition, CONSOB decided that the two employees did not meet the necessary Italian law integrity requirements to perform certain senior corporate functions, for a period of three months and six months respectively. NIP was vicariously liable to pay the fines imposed on its former employees. NIP paid the fines and appealed the decision to the Milan Court of Appeal. In December 2020, the Court of Appeal annulled the CONSOB decision against NIP. CONSOB appealed the Court of Appeal's decision to the Italian Supreme Court but has now withdrawn its appeal and the proceedings have been discontinued.

On May 20, 2021, NIP and the Company were named as addressees in a decision issued by the European Commission in which NIP, the Company and various other third party banks were found to have infringed EU competition law in connection with their activity in the primary and secondary markets for European Government Bonds ("EGB"). The European Commission found that the infringement consisted of anticompetitive agreements and/or concerted practices in the EGB sector in breach of EU competition law and fined NIP and the Company approximately EUR 129.6 million. The fine was provisionally paid as required. In August 2021, NIP and the Company appealed the decision to the European Union's General Court. In March 2025 the General Court upheld the European Commission's decision but reduced the amount of NIP and the Company's fine to approximately EUR 125.6 million.

NIP was named as a defendant in a class action filed in the United States District Court for the Southern District of New York alleging violations of U.S. antitrust law in relation to the alleged manipulation of the primary and secondary markets for EGB. NIP and the remaining defendants have agreed to a settlement with plaintiffs without admitting any wrongdoing. The settlement has received final Court approval.

Nomura has responded to requests for information from the U.S. Commodity Futures Trading Commission ("CFTC") in relation to swap trading related to bond issuances. On February 1, 2021, the CFTC filed a civil enforcement action against a Nomura employee and charged him with violating the anti-fraud, price manipulation and false statements provisions of the Commodity Exchange Act in relation to a 2015 interest rate swap transaction.

In September 2017 and November 2017, Nomura International (Hong Kong) Limited ("NIHK") and Nomura Special Investments Singapore Pte Limited ("NSIS") were respectively served with a complaint filed in the Taipei District Court against NIHK, NSIS, China Firstextile (Holdings) Limited ("FT") and certain individuals by First Commercial Bank, Ltd., Land Bank of Taiwan Co., Ltd., Chang Hwa Commercial Bank Ltd., Taishin International Bank, E.Sun Commercial Bank, Ltd., CTBC Bank Co., Ltd., Hwatai Bank, Ltd. and Bank of Taiwan (collectively, "FT Syndicate Banks"). The FT Syndicate Banks' complaint relates to a \$100 million syndicated term loan facility to borrower FT that was arranged by NIHK, and made by the FT Syndicate Banks together with NSIS. The FT Syndicate Banks' allegations in the complaint include tort claims under Taiwan law against the defendants. The FT Syndicate Banks sought to recover approximately \$68 million in damages, plus interest. By judgment dated October 13, 2023, the Taipei District Court dismissed the FT Syndicate Bank's claims in entirety. In November 2023, Statements of Appeal were filed by 7 of the 8 FT Syndicate Banks (First Commercial Bank, Ltd., Land Bank of Taiwan Co., Ltd., Chang Hwa Commercial Bank Ltd., Taishin International Bank, E.Sun Commercial Bank, Ltd., CTBC Bank Co., Ltd. and Bank of Taiwan, together the "Appellants"), indicating the Appellants' intention to appeal the Taipei District

Court decision to the Taiwan High Court. The case is transferred to the Taiwan High Court in February 2024 for appeal. The claim amount for the appeal is approximately \$63 million in damages, plus interest.

In August 2017, the Cologne public prosecutor in Germany notified NIP that it is investigating possible tax fraud by individuals who worked for the Nomura Group in relation to the historic planning and execution of trading strategies around dividend record dates in certain German equities (known as "cum/ex" trading) and in relation to filings of tax reclaims in 2007 to 2012. During the year ended March 31, 2020, Nomura Group became aware that certain of those individuals would be the subject of investigative proceedings in Germany. NIP and another entity in the Nomura Group are cooperating with the investigation, including by disclosing to the public prosecutor certain documents and trading data, and Nomura Group premises in Frankfurt were raided by the public prosecutor in April 2023 for the purpose of obtaining additional data and documents. It appears that the investigation has expanded including to also now encompass cum/cum trading strategies in certain German equities. If the investigation involving Nomura Group entities and former individuals proceeds to trial, the individuals could face criminal sanctions and Nomura Group entities could face administrative sanctions such as administrative fines or profit confiscation orders.

In and after August 2022, Nomura Financial Advisory and Securities (India) Private Limited ("NFASI") was served with seven commercial suits filed with the Bombay High Court, and one commercial suit filed with the City Civil Court of Mumbai, against NFASI and other parties. The lawsuits relate to the same equity disposal where the plaintiffs were eight of the sellers and NFASI acted as financial advisor to the sellers, and include allegations that NFASI failed to comply with its duties as financial advisor. The total claim amounts in the suits are approximately INR 5.2 billion in damages, plus interest.

In October 2024, NIP received a statement of claim from a Prosecutor of the Court of Auditors in Italy in relation to an advisory relationship NIP entered into with an Italian Regional counterparty in 2005. The claim alleges that NIP caused harm to the Italian Regional counterparty and as such civil damages of approximately EUR 122.8 million are payable.

In addition to the matters described above, Nomura is also involved in other matters which can include ongoing lawsuits by counterparties or other third parties or formal and informal reviews, requests for information, audits, assessments and investigations by regulators, taxing authorities and other governmental agencies regarding certain business activities, which may include trading, financing, prime brokerage, market-making, advisory services, investment management services, and financial reporting matters, certain of which may result in adverse judgments, settlements, fines, penalties, injunctions or limitations on the ability to conduct certain business. These are not separately disclosed above on the basis that these are not currently considered significant.

17. Guarantees

In accordance with ASC 460 "Guarantees", Nomura recognizes obligations under certain issued guarantees and records the fair value of these guarantee obligations on the consolidated balance sheet.

The information about maximum potential payout or notional total of derivative contracts, standby letters of credit and other guarantees that could meet the definition of a guarantee is as below.

For information about the maximum potential amount of future payments that Nomura could be required to make under certain derivatives, the notional amount of contracts has been disclosed. However, the maximum potential payout for certain derivative contracts, such as written interest rate caps and written currency options, cannot be estimated, as increases in interest or foreign exchange rates in the future could be theoretically unlimited. Nomura records all derivative contracts at fair value. Nomura believes the notional amounts generally overstate its risk exposure.

Derivative contracts (1)(2)	609,318,612 million yen
Standby letters of credit and other guarantees (3)	4,939,056 million yen

- (1) The carrying value of derivative contracts is \(\frac{1}{2}9,399,725\) million (liability).
- (2) The notional amount and the carrying value of the written credit derivatives not included in derivative contracts are \(\frac{\text{28}}{374}\),471 million and \(\frac{\text{349}}{349}\),471 million (asset), respectively.
- (3) Primarily related to a certain sponsored repo program where Nomura guarantees to a third party clearinghouse the payment of its clients' obligations. Our exposure under this guarantee is minimized through effectively obtaining collaterals whose amount is approximately equal to the maximum potential payout of the guarantee.

[Notes to Financial Instruments]

18. Financial Instruments

The fair value of financial instruments

A significant amount of Nomura's financial instruments are carried at fair value. Financial assets carried at fair value on a recurring basis are reported in the consolidated balance sheet within *Trading assets and private equity and debt investments*, *Loans and receivables*, *Collateralized agreements* and *Other assets*. Financial liabilities carried at fair value on a recurring basis are reported within *Trading liabilities*, *Short-term borrowings*, *Payables and deposits*, *Collateralized financing*, *Long-term borrowings* and *Other liabilities*.

In all cases, fair value is determined in accordance with ASC 820 "Fair Value Measurements and Disclosures" which defines fair value as the amount that would be exchanged to sell a financial asset or transfer a financial liability in an orderly transaction between market participants at the measurement date. It assumes that the transaction occurs in Nomura's principal market, or in the absence of the principal market, the most advantageous market for the relevant financial assets or financial liabilities.

Information on financial instruments and risk

Most of Nomura's trading activities are client oriented. Nomura utilizes a variety of derivative financial instruments as a means of bridging clients' specific financial needs and investors' demands in the securities markets. Nomura also actively trades securities and various derivatives to assist its clients in adjusting their risk profiles as markets change. In performing these activities, Nomura carries an inventory of capital markets instruments and maintains its access to market liquidity by quoting bid and offer prices to and trading with other market makers. These activities are essential to provide clients with securities and other capital markets products at competitive prices.

In the normal course of business, Nomura enters into transactions involving derivative financial instruments to meet customer needs, for its trading activities and to reduce its own exposure to loss due to adverse fluctuations in interest rates, currency exchange rates and market prices of securities. These financial instruments include contractual agreements such as commitments to swap interest payment streams, exchange currencies or purchase or sell securities and other financial instruments on specific terms at specific future dates. To the extent these derivative financial instruments are economically hedging financial instruments or securities positions of Nomura, the overall risk of loss may be fully or partly mitigated by the hedged position.

Nomura seeks to minimize its exposure to market risk arising from its use of these derivative financial instruments through various control policies and procedures, including position limits, monitoring procedures and hedging strategies whereby Nomura enters into offsetting or other positions in a variety of financial instruments. Counterparty credit risk associated with these financial instruments is controlled by Nomura through credit approvals, limits and monitoring procedures. To reduce default risk, Nomura requires collateral, principally cash collateral and government securities, for certain derivative transactions.

Concentrations of credit risk may arise from trading, securities financing transactions and underwriting activities, and may be impacted by changes in political or economic factors. Nomura has credit risk concentrations on bonds issued by the Japanese Government, U.S. Government, Governments within the European Union and British Government ("EU & U.K."), their states and municipalities, and their agencies. The following table presents geographic allocations of Nomura's trading assets related to government, agency and municipal securities. Nomura's exposure to the over-the-counter derivatives is mainly with the financial institutions in the amount of ¥469.5 billion which represents the net amount after the counterparty netting of derivative assets and liabilities under a master netting agreement as well as cash collateral netting against net derivatives.

	Billions of yen				
	March 31, 2025				
	Japan	U.S.	EU & U.K.	Other	Total ⁽¹⁾
Government, agency and municipalities securities	2,896.9	2,628.6	2,655.2	1,469.6	9,650.3

⁽¹⁾ Other than above, there were ¥313.0 billion of government, agency and municipal securities in *Other asset* – *Non-trading debt securities* as of March 31, 2025. These securities are primarily Japanese government, agency and municipal securities.

Fair value hierarchy

All financial instruments measured at fair value, including those carried at fair value using the fair value option, have been categorized into a three-level hierarchy ("fair value hierarchy") based on the transparency of valuation inputs used by Nomura to estimate fair value. A financial instrument is classified in the fair value hierarchy based on the lowest level of input that is significant to the fair value measurement of the financial instrument. The three levels of the fair value hierarchy are defined as follows, with Level 1 representing the most transparent inputs and Level 3 representing the least transparent inputs:

Level 1:

Observable valuation inputs that reflect quoted prices (unadjusted) for identical financial instruments traded in active markets at the measurement date.

Level 2:

Valuation inputs other than quoted prices included within Level 1 that are either directly or indirectly observable for the financial instrument.

Level 3:

Unobservable valuation inputs which reflect Nomura assumptions and specific data.

The following table presents information about Nomura's financial instruments measured at fair value on a recurring basis as of March 31, 2025 within the fair value hierarchy.

			(Billions of yen)		
			March 31, 2025		
	Level 1	Level 2	Level 3	Counterparty and Cash Collateral Netting (1)	Balance as of March 31, 2025
Assets:					
Trading assets and private equity and debt investments (2)(3)					
Cash Instruments	10,353.3	9,509.3	621.1	-	20,483.7
Derivatives	40.2	19,422.1	215.7	(17,711.1)	1,966.9
Loans and receivables (4)	-	1,795.3	447.8	-	2,243.1
Collateralized agreements (5)	-	344.0	14.7	-	358.7
Other assets (2) (6)	326.8	610.7	292.2		1,229.7
Total	10,720.3	31,681.4	1,591.5	(17,711.1)	26,282.1
Liabilities:					
Trading Liabilities					
Cash Instruments	8,403.3	992.9	1.3	-	9,397.5
Derivatives	37.7	19,042.7	261.7	(17,360.8)	1,981.3
Short-term borrowings (7)	-	594.8	35.8	-	630.6
Payables and deposits (8)	-	311.4	13.7	-	325.1
Collateralized financing (5)	-	703.9	-	-	703.9
Long-term borrowings (7) (9) (10)	10.3	6,427.8	477.1	-	6,915.2
Other liabilities (11)	132.1	264.5	65.5		462.1
Total	8,583.4	28,338.0	855.1	(17,360.8)	20,415.7

- (1) Represents the amount offset under counterparty netting of derivative assets and liabilities as well as cash collateral netting against net derivatives.
- (2) Certain investments that are measured at fair value using net asset value per share as a practical expedient have not been classified in the fair value hierarchy. As of March 31, 2025, the fair values of these investments which are included in *Trading assets and private equity and debt investments* and *Other assets* were ¥73.4 billion and ¥3.4 billion, respectively.
- (3) Private equity and debt investments are typically private non-traded financial instruments including ownership or other forms of junior capital (such as mezzanine loan). It includes equity investments that would have been accounted for under the equity method had Nomura not chosen to elect the fair value option.
- (4) Includes loans for which the fair value option is elected.
- (5) Includes collateralized agreements or collateralized financing for which the fair value option is elected.
- (6) Includes non-financial assets measured at fair value on a recurring basis.
- (7) Includes structured notes for which the fair value option is elected.
- (8) Includes embedded derivatives bifurcated from deposits received at banks. If unrealized gains are greater than unrealized losses, deposits are reduced by the excess amount.
- (9) Includes embedded derivatives bifurcated from issued structured notes. If unrealized gains are greater than unrealized losses, borrowings are reduced by the excess amount.
- (10) Includes liabilities recognized from secured financing transactions that are accounted for as financings rather than sales. Nomura elected the fair value option for these liabilities.
- (11) Includes loan commitments for which the fair value option is elected.

Estimated Fair Value

Certain financial instruments are not carried at fair value on a recurring basis in the consolidated balance sheet since they are neither held for trading purposes nor are elected for the fair value option. These are typically carried at contractual amounts due or amortized cost.

The carrying value of the majority of the financial instruments detailed below will approximate fair value since they are short-term in nature and contain minimal credit risk. These financial instruments include financial assets reported within Cash and cash equivalents, Time deposits, Deposits with stock exchanges and other segregated cash, Receivables from customers, Receivables from other than customers, Securities purchased under agreements to resell and Securities borrowed and financial liabilities reported within Short-term borrowings, Payables to customers, Payables to other than customers, Deposits received at banks, Securities sold under agreements to repurchase, Securities loaned and Other secured borrowings in the consolidated balance sheet.

The estimated fair values of other financial instruments which are longer-term in nature or may contain more than minimal credit risk may be different to their carrying value. Financial assets of this type primarily include certain loans which are reported within *Loans receivable* while financial liabilities primarily include long-term borrowings which are reported within *Long-term borrowings*. In our financial instruments, the instruments which have a material difference between the carrying value and the estimated fair value are long-term borrowings. For long-term borrowings, certain financial instruments including structured notes are carried at fair value under the fair value option. Except for those instruments, long-term borrowings are carried at contractual amounts or amortized cost unless such borrowings are designated as the hedged item in a fair value hedge. The fair value of long-term borrowings which are not elected for the fair value option is estimated using quoted market prices where available or by discounting future cash flows. As of March 31, 2025, the carrying values of long-term borrowings were \mathbf{1}3,373.7 billion and the fair values or estimated fair values of long-term borrowings were \mathbf{1}3,385.5 billion.

Maturities tables of long-term borrowings

The aggregate annual maturities of long-term borrowings, including adjustments related to fair value hedges and liabilities measured at fair value, as of March 31, 2025 consist of the following:

Year ending March 31	Billions of yen
2026	1,382.8
2027	1,578.2
2028	1,345.6
2029	1,473.0
2030	1,678.6
2031 and thereafter	5,453.3
Sub-Total	12,911.5
Trading balances of secured borrowings	462.1
Total	13,373.7

Trading balances of secured borrowings

These are liabilities recognized when a transfer of a financial asset does not meet the criteria for sales accounting under ASC 860 and therefore the transaction is accounted for as a secured borrowing. These borrowings are part of Nomura's trading activities intended to generate profits from the distribution of financial products secured by those financial assets.

[Notes to Per-Share Data]

19. Per-Share Data

Total NHI shareholders' equity per share	1,174.10 yen
Basic net income attributable to NHI shareholders per share	115.30 yen

Subsequent Event

(Treasury Stock Buyback)

On April 25, 2025 the Board of Directors of the Company approved a resolution to set up a share buyback program, pursuant to the company's articles of incorporation set out in accordance with Article 459-1 of the Companies Act of Japan.

(1) Reasons

To use the acquired treasury stock to raise capital efficiency and ensure a flexible capital management policy, and to deliver as stock-based compensation.

(2) Contents of Buyback

1) Type of stock to be purchased

Common Stock

2) Total number of stocks to be purchased

Upper limit of 100,000,000 shares (3.2% of outstanding shares)

3) Total amount of stocks

Maximum of 60,000 million yen

4) Term

May 15, 2025 to December 30, 2025

(Excluding the ten business days following the announcement of quarterly operating results)

5) Method

Purchase on the stock exchange via a trust bank

(The details of the trust agreement, including the timing to start the buyback, will be decided separately by a Representative Executive Officer or the CFO.)

[Other Notes]

20. Significant Subsequent Events

Acquisition of Asset Management Companies within the Macquarie Group

On April 22, 2025, Nomura entered into a share purchase agreement to acquire all equity interests in Macquarie Management Holdings, Inc., Macquarie Investment Management Holdings (Luxembourg) S.à.r.l., and Macquarie Investment Management Holdings (Austria) GmbH. The transfer of these interests is expected to be completed by the end of December 2025, subject to certain regulatory approvals, at which point these companies will become consolidated subsidiaries of Nomura.

This transaction will be accounted for as a business combination in accordance with ASC 805 "Business Combinations," including the determination of goodwill. The acquisition consideration is expected to be approximately \$1.8 billion (approximately \frac{\pmathbf{2}}{264.7} billion based on an exchange rate of 1 U.S. dollar = 147.08 yen) in cash, and it is subject to certain adjustments based on measures such as assets under management, working capital and indebtedness of the acquired business as at the closing date. Nomura is currently conducting an analysis of the accounting treatment related to this business combination.

Once the acquisition is completed, Nomura plans to include the acquired business into the Investment Management reporting segment.

Nomura Subsidiary to Transfer Fixed Assets

On April 10, 2025, Nomura has sold its own land and buildings located in Takanawa 2-chome, Minato-ku, Tokyo, for effective utilization of its assets. The transaction counterparties included Nomura Real Estate Development Co., Ltd., a subsidiary of Nomura Real Estate Holdings, Inc., an affiliated company, and a third

party finance organization. As a result, a gain on sale of approximately \(\frac{1}{2}\)56,144 million will be recorded in the consolidated financial statements for the first quarter of the fiscal year ending March 2026.

Setting up a new Division

Nomura has set up a new Banking Division on April 1, 2025.

Restricted Stock Units and Performance Share Units

On May 15, 2025, the Company passed a resolution to grant Restricted Stock Units ("RSUs") to directors, executive officers and/or employees of the Company and/or its subsidiaries, etc. The number of RSUs is 55,950,200 units (55,950,200 shares equivalent). RSUs are to deliver shares of common stock of the Company to grantees from one year to the maximum of seven years after the RSUs are granted. The settlement of the RSUs will be primarily in treasury stock.

On May 15, 2025, the Company passed a resolution to grant Performance Share Units ("PSUs") to executive officers of the Company. The base number of shares has been calculated as 769,600 shares, and the number of shares when applying a payout rate of 150% is 1,154,500 shares. PSUs are to deliver shares of common stock of the Company to grantees depending on the degree of achievement of the performance targets for the three fiscal years. The settlement of the PSUs will be primarily in treasury stock.

Nomura also offers a compensation plan linked to the Company's stock price. The employees (directors, executive officers and certain employees) covered by this plan must provide service as employees of the Company for a specified service period in order to receive payments under the plan and also are subject to forfeitures due to termination of employment under certain conditions. The Company plans to continue compensation payments in the next fiscal year based on the Company's stock price for its and subsidiaries' directors and certain employees. The Company will remunerate either in cash or an equivalent amount of assets with a value linked to the average stock price for a certain period immediately preceding the applicable future payment date.

Notes to the Financial Statements

The Company's financial statements are prepared in accordance with the Ordinance for Company Calculation (Ministry of Justice Ordinance No. 13 of 2006).

The amounts shown therein are rounded to the nearest million.

[Significant Accounting Policies]

- 1. Basis and methods of valuation for financial instruments
 - (1) Other securities
 - a. Securities other than shares without market value

Recorded at market value

The difference between the cost using the moving average method or amortized cost and market value less deferred taxes is recorded as *Net unrealized gain on investments* in Net assets on the balance sheet.

b. Shares without market value

Recorded at cost using the moving average method or amortized cost

With respect to investments in investment enterprise partnerships and similar ones which are regarded as equivalent to securities in accordance with Paragraph 2, Article 2 of the Financial Instruments and Exchange Act, the pro rata shares of such partnerships are recorded at net asset values based on the available current financial statements on the reporting date set forth in the partnership agreements.

(2) Stocks of subsidiaries and affiliates

Recorded at cost using the moving average method

2. Basis and method of valuation for derivative transaction

Accounted for at fair value based on the mark-to-market method

3. Depreciation and amortization

(1) Depreciation of tangible fixed assets

Tangible fixed assets are depreciated primarily on the declining balance method, except for buildings (excluding equipment of the buildings) acquired on or after April 1, 1998 and equipment of the buildings and structures acquired on or after April 1, 2016 which are depreciated on the straight-line method.

(2) Amortization of intangible assets, investments and others

Intangible assets, investments and others are amortized over their estimated useful lives primarily on the straight-line method. The useful lives of software are based on those determined internally.

4. Deferred Assets

Bond issuance costs

Bond issuance costs are expensed upon incurred.

5. Translation of assets and liabilities denominated in foreign currencies

Financial assets and liabilities denominated in foreign currencies are translated into Japanese Yen using exchange rates as of the balance sheet date. Gains and losses resulting from translation are reflected in the statement of income.

6. Provisions

(1) Allowance for doubtful accounts

To provide for bad loans, the Company recorded an allowance for doubtful accounts based on an estimate of the uncollectible amounts calculated using historical loss ratios or a reasonable estimate based on the financial condition of individual borrowers.

(2) Accrued bonuses

To prepare for bonus payments to employees, the estimated amount was recorded in accordance with the prescribed calculation method.

7. Recognition criteria for revenue and expenses

The primary types of service provided to customers are as follows;

For royalty fees for the use of the "Nomura" trademark, performance obligations are satisfied over service providing period of time. The performance obligations are normally judged to be satisfied over the term of the contracts and are recognized as "Royalty on trademarks" based on revenue of the service recipient.

For revenue from providing outsourcing services, performance obligations are satisfied over service providing period of time. The performance obligations are normally judged to be satisfied over the term of the contracts and are recognized as "Other operating revenue" on a straight-line basis.

8. Hedging activities

(1) Hedge accounting

Mark-to-market profits and losses on hedging instruments are deferred as assets or liabilities until the profits or losses on the underlying hedged items are realized for interest rate risk hedge and foreign currency risk hedge. Fair value hedge is applied and all the profits and losses are recognized for share price risk hedge.

(2) Hedging instrument and hedged item

The Company utilizes interest rate swap contracts to hedge the interest rate risk on bonds and borrowings that the Company issued. The Company utilizes currency forward contracts and long term foreign currency liabilities including long term bonds issued to hedge foreign currency risk on investments in subsidiaries. Additionally, the Company utilizes total return swap contracts to hedge share price risk on a part of investment securities.

(3) Hedging policy

As a general rule, the interest rate risk on bonds and borrowings is fully hedged until maturity. Foreign currency investment in subsidiaries is hedged by currency forward contracts and long term foreign currency liabilities including long term bonds issued. A part of investment securities is hedged by total return swap contracts.

(4) Valuating the validity of hedging instruments

Regarding to the hedge of the interest risk and foreign currency risk, the Company regularly verifies the result of risk offsetting by each hedging instrument and hedged item, and verifies the validity of the hedge. For the hedge of share price risk, the Company verifies the hedge effectiveness by comparing the change in fair value of each investment security and total return swap contract.

9. Consumption taxes and local consumption taxes are accounted for based on the tax exclusion method.

[Notes to the Accounting Estimates]

Items which were recorded on the financial statements as accounting estimates for the year ended March 31, 2025 and may have material impact on the financial statements for the next fiscal year are as follows;

Deferred tax assets 67,034 million yen

[Notes to the Balance Sheet]

1. Balances of receivables and payables with subsidiaries and affiliates	
Short-term receivables	5,339,981 million yen
Short-term payables	2,993,943 million yen
Long-term receivables	2,745,295 million yen
Long-term payables	1,798,271 million yen
2. Accumulated depreciation on tangible fixed assets	43,908 million yen

3. Securities deposited

The Company loaned investment securities (mainly investments in subsidiaries and affiliates) with a book value of ¥11,203 million based on securities loan contracts which provide borrowers with the rights to resell or repledge the securities.

- 4. Bonds include \(\frac{\pma}{4}\)14,500 million of subordinated bonds.
- 5. Balance of guaranteed obligations (1)

Nomura Global Finance Co.,Ltd.	Borrowings/Medium term notes/ Repurchase transactions	2,695,770 million yen
Nomura International Funding Pte. Ltd.	Borrowings/Medium term notes/ Repurchase transactions	1,986,675 million yen(2)
Nomura Europe Finance N.V.	Borrowings/Medium term notes/ Repurchase transactions	821,199 million yen(3)
Nomura International plc	Borrowings/Medium term notes/ Repurchase transactions	808,271 million yen
Nomura International plc	Derivative transactions	511,264 million yen(3)
Nomura Global Financial Products Inc.	Derivative transactions Borrowings/Medium term notes/	498,813 million yen(3)
Nomura Bank International plc	Repurchase transactions	408,259 million yen
Nomura Corporate Funding Americans, LLC	Borrowings/Medium term notes/ Repurchase transactions	212,617 million yen
Nomura America Finance, LLC	Borrowings/Medium term notes/ Repurchase transactions	179,734 million yen
Other		280,572 million yen(3)

⁽¹⁾ In accordance with Japan Institute of Certified Public Accountants Audit and Assurance Practice Committee Practical Guideline No. 61, items recognized as effectively bearing the obligation of guarantee of liabilities are included in notes items equivalent to guaranteed obligations.

⁽²⁾ Includes joint guarantee with Nomura International (HongKong) Limited.

⁽³⁾ Includes joint guarantee with Nomura Securities Co., Ltd.

[Notes to the Statement of Income]

1. Transactions with subsidiaries and affiliates

Operating revenue

Operating expenses

Non-operating transactions

648,893 million yen 262,561 million yen 6,237 million yen

115 shares

[Notes to the Statement of Changes in Net Assets]

1. Shares outstanding

Type of shares	Beginning of current year Increase Do		Decrease	End of current year	
Common stock (shares)	3,163,562,601	-	-	3,163,562,601	
2. Treasury stock					
Type of shares	Beginning of current year	Increase	Decrease	End of current year	
Common stock (shares)	192,432,164	63,523,657	48,981,337	206,974,484	
(Summary of reasons for change)					
The reasons for increase were as foll	ows:				
Increase related to buying in the stoo	k market		63,503,000	shares	
Increase related to requests to purchase s	shares less than full tra	ading units	20,657	shares	
The reasons for decrease were as followed Reduction related to exercise of stock ac		llotment of RSUs	48,981,222	shares	

3. Stock acquisition rights

Name of Stock Acquisition Rights	Date of allocation of stock acquisition rights	Type of shares	Number of shares
Stock Acquisition Rights No.77	June 9, 2017	Common stock	143,200
Stock Acquisition Rights No.78	June 9, 2017	Common stock	77,900
Stock Acquisition Rights No.79	June 9, 2017	Common stock	112,800
Stock Acquisition Rights No.80	June 9, 2017	Common stock	12,700
Stock Acquisition Rights No.81	June 9, 2017	Common stock	28,200
Stock Acquisition Rights No.85	November 20, 2018	Common stock	936,300

Reduction related to buying to complete full trading units

4. Dividends

(1) Dividends paid

Decision	Type of shares	Total dividend value (millions of yen)	Dividend-per share (yen)	Record date	Effective date
Board of Directors April 26, 2024	Common stock	44,567	15.00	March 31, 2024	June 3, 2024
Board of Directors November 1, 2024	Common stock	67,974	23.00	September 30, 2024	December 2, 2024

(2) Items for which the record date of dividends belonging to the current period will be effective in the next period

Decision	Type of shares	Total dividend value (millions of yen)	Dividend-per share (yen)	Record date	Effective date
Board of Directors April 25, 2025	Common stock	100,524	34.00	March 31, 2025	June 2, 2025

[Notes to Accounting for Tax Effects]

1. Breakdown of deferred tax assets and liabilities

Deferred tax assets

Loss on devaluation of securities	134,369	million yen
Deferred gain and loss on hedges	43,852	million yen
Derivative	7,283	million yen
Loss carry-forward on local tax	5,945	million yen
Loss on devaluation of fixed assets	2,411	million yen
Others	2,869	million yen
Subtotal of deferred tax assets	196,730	million yen
Valuation allowance	(118,612)	million yen
Total of deferred tax assets	78,118	million yen
Deferred tax liabilities		
Net unrealized gain on investments	(9,169)	million yen
Deferred gain and loss on hedges	(1,594)	million yen
Others	(321)	million yen
Total of deferred tax liabilities	(11,084)	million yen
Net deferred tax assets	67,034	million yen

2. Accounting treatment for corporate tax, local corporate tax, and the related tax effect

The Company applies the Group Tax Sharing System. In addition, the Company follows the "Practical Solution on the Accounting and Disclosure Under the Group Tax Sharing System" (Practical Solution No.42, August 12, 2021) for accounting and disclosures of the corporate tax, local corporate tax, and the related tax effect.

[Notes to Related Party Transactions] Subsidiaries and affiliates

Classification	Name of company	Proportion of voting rights owned (owned by)	Relationship with related party	Nature of transaction	Transaction amounts (millions of yen)	Name of account	Balance as of March 31, 2025 (millions of yen)	Notes
Subsidiary	Nomura Securities Co., Ltd.	(Owned) directly 100%	Provision of equipments	Data processing system usage fees received	98,431	Accrued income	22,311	(1)
			Loans receivable	Royalty fees received	53,505	Accrued income	5,394	(2)
			Borrowings	Loans receivable	113,742	Short-term loans	52,700	
			Outsourcing of system solution	Interest received	8,679	Accrued income	1,262	(3) (4)
			Concurrent	Establishment of a	700,000	Long-term loans	470,000	
			officers	commitment line with subordinated terms		receivable from subsidiaries and		
				subordinated terms		affiliates		
				Loans receivable	456,923	-	-	(5)
				Commitment line	460	-	-	
				establishment fees received				
				Pledge of cash collaterals for	173,034	Guarantee	175,331	(0)
				derivatives	·	deposits	·	(6)
				Data processing system development fees paid	11,343	Accounts payable	1,151	(7)
Subsidiary	Nomura International plc	(Owned)	Guarantee	Guarantee obligation	1,319,535	-	-	(9)
		indirectly 100%	obligation	Guarantee fee received	870	Accrued income	914	(8)
Subsidiary	Nomura Securities International,	(Owned)	Loans receivable	Loans receivable	62,094	Short-term loans	212,836	
	Inc.	indirectly 100%	Concurrent officers	Interest received	125	Accrued income	-	(9)
Subsidiary	Nomura International Funding	(Owned)	Loans receivable	Borrowings	215,385	Short-term	1,520,000	
	Pte. Ltd	directly 100%	Guarantee obligation	Interest paid	3,259	borrowings Accrued expense	24	(10)
			Congación	Guarantee obligation	1,986,675	-	-	
				Guarantee fee received	868	Accrued income	877	(8)
Subsidiary	Nomura Holding America Inc.	(Owned)	Loans receivable	Loans receivable	4,041,394	Short-term loans	2,891,685	
Substanti	Tromana Tronaing Timerrea mer	directly 100%	Concurrent	Double Feed value	1,011,001	Long-term loans	1,021,734	
			officers			receivable from subsidiaries and	, ,	(3)
				Interest received	155,308	affiliates Accrued income	26,031	
Subsidiary	Nomura Corporate Funding	(Owned)	Loans receivable	Loans receivable	1,463,876	Short-term loans	1,132,319	
	America LLC	indirectly 100%	Guarantee obligation			Long-term loans receivable from subsidiaries and affiliates	319,254	(3)
				Interest received	49,177	Accrued income	5,822	
				Guarantee obligation	212,617	-	-	
				Guarantee fee received	216	Accrued income	213	(8)
Subsidiary	Nomura America Finance, LLC	(Owned)	Guarantee	Guarantee obligation	179,734	-	-	(0)
		indirectly 100%	obligation	Guarantee fee received	93	Accrued income	92	(8)
Subsidiary	Nomura Bank International ple	(Owned) indirectly 100%	Guarantee obligation	Guarantee obligation	408,259	-	-	(8)
Subsidiary	Nomura Europe Finance N.V.	(Owned)	Borrowings	Guarantee fee received Borrowings	1,490,138	Accrued income Short-term	200 400,000	
Buosidiary	romana Europe i manee iv. v.	directly 100%	Guarantee			borrowings		(10)
			obligation	Interest paid	15,010	Accrued expense	-	
				Guarantee obligation Guarantee fee received	821,199 430	- Accrued income	430	(8)
Subsidiary	Nomura Global Finance Co., Ltd.	(Owned)	Borrowings	Borrowings	2,100,676	Short-term	915,900	
Subsidiary	Nomina Giobai i mance Co., Etc.	directly 100%	Guarantee obligation	Borrowings	2,100,070	borrowings Long-term	1,659,875	(10)
				Interest paid	62,263	borrowings Accrued expense	5,647	
				Guarantee obligation	2,695,770	-	-	
				Guarantee fee received	1,082	Accrued income	1,083	(8)

Classification	Name of company	Proportion of voting rights owned (owned by)	Relationship with related party	Nature of transaction	Transaction amounts (millions of yen)	Name of account	Balance as of March 31, 2025 (millions of yen)	Notes
Subsidiary	Nomura Global Financial Products Inc.	(Owned) indirectly 100%	Guarantee obligation Concurrent officers	Guarantee obligation Guarantee fee received	498,813 568	- Accrued income	551	(8)
Subsidiary	Nomura Europe Holdings ple	(Owned) directly 100%	Loans receivable	Loans receivable Interest received	511,710 34,720	Short-term loans Long-term loans receivable from subsidiaries and affiliates Accrued income	500,791	(3)
Subsidiary	Nomura Financial Products & Services, Inc.	(Owned) directly 100%	Loans receivable	Loans receivable Interest received	353,192 22,479	Short-term loans Accrued income	593,000 1,340	(3) (4)
				Establishment of a commitment line with subordinated terms Loans receivable Commitment line establishment fees received	400,000 350,726 93	Long-term loans receivable from subsidiaries and affiliates	345,803	(5)
Subsidiary	Nomura Asia Pacific Holdings Co., Ltd	(Owned) directly 100%	Loans receivable Concurrent officers	Loans receivable Interest received	117,700 1,099	Short-term loans Accrued income	125,800 78	(3)
Subsidiary	Nomura Capital Investment Co., Ltd.	(Owned) directly 100%	Loans receivable	Loans receivable Interest received	21,854 122	Short-term loans Accrued income	20,000 25	(3)
Affiliate	Nomura Research Institute, Ltd.	(Owned) directly 20.2% indirectly 2.8%	Purchases of system solution and consulting knowledge services	Data processing system usage fees paid Software purchase	32,655 11,153	- Accounts payable	3,511	(11)

Terms of transactions, policies determining terms of transactions, etc.

- (2) Please see "Significant Accounting Policies" 7. Recognition criteria for revenue and expenses.
- (3) Interest rates on loans receivable are determined rationally in consideration of market interest rates. The transaction amounts for loans receivable indicate average monthly balance. No collateral is obtained.
- (4) Transaction amounts and balance as of March 31, 2025 do not include the transaction amounts for establishment of a commitment line with subordinated terms of (5).
- (5) The transaction amounts for the establishment of a commitment line with subordinated terms is the amount of the financing limit.
- (6) Terms and conditions of these transactions were determined in consideration of market conditions. The transaction amounts for guarantee deposit of derivatives indicate average monthly balance. Balance as of March 31, 2025 was included in *Current Assets, Others* on the balance sheet.
- (7) Development fees related to data processing systems are determined rationally for each transaction based on the subsidiary's cost.
- (8) Please see "Notes to the Balance sheet" 5. Balance of guaranteed obligations for details. The guarantee rates for each transaction are rationally determined in consideration of market rates.
- (9) Interest rates on loans receivable are determined rationally in consideration of market interest rates. The transaction amounts for loans receivable indicate average monthly balance. This is the reverse repo transaction which pledged U.S. treasury as collateral.
- (10) Interest rates on borrowings are determined rationally in consideration of market interest rates. The transaction amounts for borrowings indicate average monthly balance. No collateral is provided.
- (11) Usage fees related to data processing systems and software are determined for each transaction in consideration of operating maintenance costs, original costs related to system development, etc.
- (12) Transaction amounts do not include consumption taxes, etc., and balance as of March 31, 2025 includes consumption taxes, etc.

⁽¹⁾ Usage fees related to data processing systems are determined rationally based on the original cost to the Company.

[Notes to Per Share Data]

Net assets per share	871.28 yen
Net income per share	44.89 yen

[Notes to Material Subsequent Event]

(Grant of Restricted Stock Units)

On May 15, 2025, the Company passed a resolution to grant Restricted Stock Units ("RSUs") to directors, executive officers and/or employees of the Company and/or its subsidiaries, etc. The number of RSUs is 55,950,200 units (55,950,200 shares equivalent). RSUs are to deliver shares of common stock of the Company to grantees from one year to the maximum of seven years after the RSUs are granted. The settlement of the RSUs will be primarily in treasury stock.

(Performance Share Units)

On May 15, 2025, the Company passed a resolution to grant Performance Share Units ("PSUs") to executive officers of the Company. The base number of shares has been calculated as 769,600 shares, and the number of shares when applying a payout rate of 150% is 1,154,500 shares. PSUs are to deliver shares of common stock of the Company to grantees depending on the degree of achievement of the performance targets for the three fiscal years. The settlement of the PSUs will be primarily in treasury stock.

(Treasury Stock Buyback)

On April 25, 2025, the Board of Directors of the Company approved a resolution to set up a share buyback program, pursuant to the company's articles of incorporation set out in accordance with Article 459-1 of the Companies Act of Japan.

(1)Reason to buyback treasury stocks

To use the acquired treasury stock to raise capital efficiency and ensure a flexible capital management policy, and to deliver as stock-based compensation.

(2) Contents of Buyback

1) Type of stock to be purchased

Common Stock

2) Total number of stocks to be purchased

Upper limit of 100,000,000 shares (3.2% of outstanding shares)

3) Total amount of stocks

Maximum of 60,000 million yen

4) Term

May 15, 2025 to December 30, 2025

(Excluding the ten business days following the announcement of quarterly operating results)

5) Method

Purchase on the stock exchange via a trust bank

(The details of the trust agreement, including the timing to start the buyback, will be decided separately by a Representative Executive Officer or the CFO.)